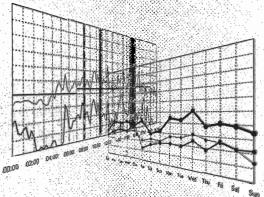
Acoustics Australia



SPECIAL ISSUE: ENVIRONMENTAL NOISE

- Overview of Environmental Noise Policies
- Long-term Environmental Monitoring
- Road Traffic Noise in Capital Cities
- Effects of Environmental Noise on Children





ANALYSERS -Vibration & Acoustics

DP430Win 2 to 16 channels ACE PCMCIA 2 channels MOBILYZER-I 2 to 16 channels DP620VXI 4 to 2048 channels MOBILYZER-II 1024 channels

VIBRATION CONTROLLERS Single Axis, Single Shaker

DP350 Win

SignalCalc 550 SignalStar VECTOR II

Multi Axis, Multi Shal SignalStar MATRIX

ELECTRO DYNAMIC SHAKERS Vibration Test Shakers

Modal Exciters Slip Tables

Head Expanders

SENSORS

Accleration :

Pressure, Shock & Blast

Modal Hammers Cables

HTBasic for engineers Sound Quality

Event Capture Quality Control Drop Test

SYSTEMS ANALYSIS And Integration s ISO 9001 Certified

KINGDOM PTY LTD

HARNESS THE POWER of ABACUS!

Mobilyzer-II and ABACUS series 700 family of 24 bit Dynamic Signal Analysers and Closed Loop Vibration Controllers provide unprecedented power for all Vibration and Acoustics measurements or control. With an onboard computer and a 100 Mb hard disk your work is constantly saved for future reference. The dynamic Range of 120 dB to 150 dB enables the separation of those faint events previously buried in the "noise".




The 40 kHz band width allows excursions beyond the traditional audio range while the optional 215 kHz sample rate will satisfy the most demanding specification. All measurements are protected by 110 dB Anti Alias filters. The Series 700 family can be configured with from 1 to 8 Outputs and from 2 to 8 Tach channels and from 4 to 32 Input channels per chassis.

The family chassis are network peripheral devices and connect to your computer by 100 and/or 1000baseT. In the ABACUS configuration separate 32 channel chassis are linked by 100baseT Ethernet to a concentrator which is linked to the host computer by 1GHzbaseT to enable expansion to 1024 channels and beyond.

The ABACUS hardware will also support Closed Loop Vibration Control to enable a completely integrated laboratory, factory or field system for Analysis and Control.

For users with less demanding needs, the industry standard DP620 VXI, SignalCalc Mobilyzer-I and SignalCalc ACE PCMCIA analysers offer from 2 to 2048 channels at very respectable specifications.

Contact Kingdom Ptv Ltd for more information.





Vol.31 No.1

EDITORIAL COMMITTEE:

Neville Fletcher

Marion Burgess Joseph Lai

BUSINESS MANAGER: Mrs Leigh Wallbank

Acoustics	s Australia
General	Business

(subscriptions, extra copies, back issues, advertising, etc.)

Mrs Leigh Wallbank P O Box 579 CRONULLA NSW 2230 Tel (02) 9528 4362 Fax (02) 9523 9637

wallbank@ipworld.com.au Acoustics Australia All Editorial Matters

(articles, reports, news, book reviews, new products, etc)

The Editor Acoustics Australia

Ine Editor, Acoustics Australia
Acoustics & Vibration Unit
Australian Defence Force Academy
CANBERRA ACT 2600
Tel (02) 6268 8241
Fax (02) 6268 8276

email: acoust-aust@adfa.edu.au www.acoustics.asn.au Australian Acoustical Society

Enquiries see page 40 Acoustics Australia is published by the Australian Acoustical Society

(A.B.N. 26 000 712 658)
Responsibility for the contents of articles and advertisements rests upon the contributors and not the Australian Acoustical Society, Articles are copyright, ly articles, but not Technical Notes or contributions to Acoustics Forum, are sent to referees for peer review better acceptance. Acoustics Forum, are acceptance. Acoustics Australian advantaged and indexed in Impse, Ingertia, advantaged and Acoustics Australian advantaged and Acoustics Australian Acoustics A

Printed by Cronulla Printing Co Pty Ltd, 16 Cronulla Plaza, CRONULLA 2230 Tel (02) 9523 5954, Fax (02) 9523 9637 email:print@cronullaprint.com.au ISSN 0814-6039 CONTENTS April 2003

•	Overview of Environmental Noise Policies in Australia											
	M. Burgess and W. Renew											

Road Traffic Noise Exposure in	Australian Ca	pital Cities

A.L. Brown and R.B. Bullen
The Effects of Environmental Noise on Child Health and Learning —
A Review of International Research

M.M. Haines and S.A. Stansfield		Page 1	7
Long-term Environmental	Monitoring and Noise Source Identifica	tion	

ACOUSTICS FORUM:

The 'A' Frequency Weighting	
K. Scannell	

Book Reviews	33
New Members	34
New Products	34
Letter	35
Meeting Reports	36
Future Meetings	36
News	37
Diary	39
FASTS	39
Acoustics Australia Information	40

 . .Page 31

From Wepac8, Melbourne, April 2003



Charles and Sheena Don, David and Carolyn Watkins at the conference dinner receiving thanks for their efforts in organising the conference.



Joe Wolfe receiving the Inaugural Excellence in Acoustics Award from Neville Taylor (CSR Bradford Insulation)

See News section for report on the conference. Proceedings available from www.wespac8.com.

ACOUSTICS 2004

3rd to 5th of November 2004 Gold Coast, QLD

Gold Coast International Hotel

Papers on all aspects of acoustics

Special sessions on Transportation Noise & Vibration Technical Exhibition and Technical Tours

A great opportunity to meet and exchange ideas with your industry peers.

Acoustics 2004, PO Box 760 Spring Hill, Brisbane, QLD, 4004 aas2004@acran.com.au www.acoustics.asn.au

AUSTRALIAN ACQUISTICAL SOCIETY - SUSTAINING MEMBERS

ACOUSTIC RESEARCH LABORATORIES LEVEL 7 RUII DING 2 423 PENNANT HILLS BOAD

PENNANT HILLS 2120

ACRAN

P 0 B0X 34 RICHI ANDS 4077

ACII-VIR ELECTRONICS LINIT 14 22 HUDSON AVE

CASTLE HILL 2154

ADAMSSON ENGINEERING PTY LTD P 0 B0X 1294

OSBORNE PARK 6916

ASSOCIATION OF AUSTRALIAN ACOUSTICAL CONSULTANTS PO Roy 820

SPRING HILL 4004 BORAL PLASTFRROARD

676 LORIMER STREET PORT MELBOURNE 3207

BRUEL & KJAER AUSTRALIA 6-10 TAI AVERA ROAD

NORTH RYDE 2073 2 - Vol. 31 April (2003) No. 1

CSR BRADFORD INSULATION 55 STENNETT ROAD

INGLEBURN 2565

G P EMBELTON & CO PTY LTD P O BOX 207

COBURG 3058

HPS TECHNOLOGY PTY LTD 17 BALLANTYNE ROAD

KEWDALE 6105

INC CORPORATION PTY LTD 22 CLEEL AND BOAD

OAKLEIGH SOUTH 3167 KELL & RIGBY INTERIORS

PO Box 888 STRATHFIELD SOUTH 2136

NAI CONSULTING 126 GREVILLE STREET

CHATSWOOD 2067 NOISE CONTROL AUSTRALIA PTY LTD

70 TENNYSON ROAD MORTI AKE 2137

NSW ENVIRONMENT PROTECTION AUTHORITY

P O BOX A290

SYDNEY SOUTH 1232

PEACE ENGINEERING PTY LTD P 0 R0X 4160 MILPERRA 1891

SOUNDGHARD PYROTEK 149 MAGOWAR ROAD

GIRRAWEEN 2145

SOUND CONTROL PTY LTD 61 LINKS AVENUE NTH EAGLE FARM 4009

VIPAC ENGINEERS AND SCIENTISTS

279 NORMANRY ROAD PORT MELBOURNE 3207

WARSASH SCIENTIFIC PTY LTD

UNIT 7, 1-9 MARIAN STREET

REDEERN 2016

WORKCOVER

COMPLIANCE COORDINATION TEAM LEVEL 3, 400 KENT STREET SYDNEY 2000



Editorial.

The study of acoustics, as readers of this journal will know, has two primary practical aims. On one hand we examine the production, recording and reproduction of sound with the aim of evoking in the listener sensations that are pleasurable, informative or beautiful. To this end we examine the functioning of musical instruments, the design of concert halls, the construction of microphones and loudspeakers, and the psychophysics of sound perception. On the other hand we recognise that much of the sound produced in the world today is annoying, destructive of information transfer, and far from beautiful by any criteria. To protect people from the influences of this type of sound, generically called noise, we examine the ways in which machines produce sound, practical means of reducing such sound and vibration, the isolation of listening and living spaces from intrusive outdoor sound, and the effects that noise can have on our hearing and on our mental functions. It is this second aim of our science that concerns us in the present issue.

A general precept in any conflict is the adage "Know your enemy!" and this must be our initial approach to noise. What are its properties? How is it produced? How can it be controlled, if elimination is impossible? How can we keep ourselves safe from its influences? All these questions are addressed to some extent in the papers that follow. Since unfortunately noise, like the poor in another adage, is always with us, it is also important to know as much as we can of its effects, both physical and psychological, and these questions are also asked and some of them are partially answered. We will never know our enemy completely, and it keeps appearing in new guises with new and different technology. The price of liberty, whether from noise or from other enemies, is "eternal vigilance".

The Australian Acoustical Society is dedicated to enhancing our abilities in both aspects of the science of acoustics, and we see the role of our journal as being to keep members informed about what is happening, both in Australia and, often more importantly, in the world outside. To this end, we publish, from time to time, special issues such as the present one, devoted to a group of papers on a particular topic. But we must keep the broader aspects of the subject in view at all times and recognise both the practical utility and the formal beauty of our science. We are therefore happy to publish interesting papers, written for a general scientifically informed readership, on any aspect of acoustics, and would welcome your contributions. While our journal itself has not yet succumbed to the electronic revolution, you will find details of our submission guidelines on the Society's web site www acoustics.asn.au.

Neville Fletcher

From the President

Future Directions

Your Council will be meeting to plan for the Future Directions for the Australian Acoustical Society at the Quarantine Station North Head Sydney, 30th May - 1 June 2003. The form of the agenda will be:

Part 1 - Brainstorming and external presenta-

Part 2 - Plan priorities and prepare timeframes for a practical plan,

Part 3 - Council meeting to enact the plan, budget and attend to other council matters. Key objectives

The 'Vision thing' Overview, planning preparation interaction and brainstorming. Identify common problems and barriers to

managing Societies. Identify and agree on techniques to prioritise

the activities of a Society and draw up a plan Professional recognition: Status of members, Environmental, Industrial, Architectural, standing as expert witness and references in

legislation. Provision of continuing education and accreditation. How can we provide these?

Bringing in new acousticians. How to handle complaints against members? How to provide a planning framework to max-

Public Liability, how does it affect us? What do members want? How to frame and carry out a "member survey"?

Establish the Societies Top 10 issues Tools for making the Society more efficient. Tools for delivering membership benefits with regard to (a) peers. (b) obtaining a political profile, and (c) establishing a public profile. Identify issues the society must face and rank the top 10. Procedural matters

Is the current structure most beneficial? Insurance; members, conferences, public liahility directors. What do we need and how much will it cost in future, is it affordable and are there other ways? Demonstrate the benefits and provide tips on

electronic communication, professional development, conference management, political lobbying and media communication. Tips and techniques for more effective man-

agement of Societies. Case-studies to discuss implementation of the plan, including resourcing and evaluation of

activities. Identify the most cost-effective ways of managing membership databases and finances

How to entrain and reward volunteers If you have any input you want to make into this process, now is your first chance. Call up your State Committee or State Councilor and

make your view known or e-mail/mail your thoughts to the General Secretary. watkinsd@castlemaine.net.

Ken Mikl

CSR Bradford Insulation

Excellence in Acoustics

Award

Inaugural award presented during Wespac8 to Joe Wolfe on behalf of The Musical Acoustics Group, UNSW for 'Flute Acoustics: New Understanding and New Tools For Musicians'.

Start to plan your submission for the next award as entries due early 2004

Submission details: www.acoustics.asn.au

imise membership benefits?

PEN3D2000



An environmental noise model to suit the way you work.

PEN3D2000 is an ideal cost-effective solution for your noise modelling needs. PEN3D2000 is a sophisticated three-dimensional noise model incorporating CoRTN, environmental and railway (moving line source) modules.

Ease of Use

PEN3D2000 works the way you do. Its intuitive interface takes the hard work out of modelling with benefits for both productivity and accuracy.

Flexible

Copy and paste between applications. Import and export AutoCAD dxf files.


Scalable

Noise models of any size can be developed with PEN3D2000

- Car parks
- Quarries
- Mines
- Subdivisions

Highways
 Want more information? Contact Mark Simpson at ASK Software Engineers

or visit the Website: www.askse.com



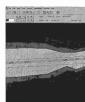
Architectural Noise Transportation Noise
Environmental Noise Master Planning Support
Expert testimony Air Quality Assessments

Public Consultation Noise modelling Vibration Assessments

For consulting services or employment opportunities contact the Manager.

ASK CONSULTING ENGINEERS PO BOX 501, SPRING HILL OLD 4004

PH: (07) 3831 7511 FAX: (07) 3831 7661, email: mail@askce.com



OVERVIEW OF ENVIRONMENTAL NOISE POLICIES IN AUSTRALIA*

Marion Burgess

Acoustics & Vibration Unit, School of Aerospace & Mechanical Engineering, UNSW at Australian Defence Force Academy, Canberra

Warren Renew

Environmental Protection Agency, PO Box 155, Albert Street, Brisbane

Abstract Across Australia, legislation for environmental noise is largely the responsibility of each of the six States and two Territories. The Federal government has the responsibility for national issues such as alrenth noise and also to encourage harmonisation of the legislation and regulations among the States and Territories. Even though there has been an Australian Standard (AS 1055) on environmental noise for some decades, the assessment methods in this Standard are not necessarily followed in each jurisdiction. In some cases the assessment of the noise is on a different basis such as comparison with background noise level or with a zone noise standard. In other cases the differences are minor, such as differences in the times for day and night. This paper will summarise and discuss the implications of the differences in the legislation and regulations.

1. INTRODUCTION

Australia is a federation of six States and two Territories (referred to as States throughout the paper). There are three levels of government: Federal, State and Local.

At the Federal level, the Department of Environment and Heritage includes Environment Australia. This organisation aims to achieve three major outcomes for the Commonwealth Government: the protection and conservation of the environment, especially those aspects that are matters of national environmental significance; benefit to Australia from meteorological and related science and services: and advancement of Australia's interests in Antarctica. There are divisions within Environment Australia with specific responsibility for aspects of the environment such as air and water but there is none specifically addressing noise. The predecessor to the current organisation (the Australian Environment Council) did take an active role in overseeing noise issues. In 1987 it produced a document summarising the approaches to legislation employed by governments throughout Australia for controlling various types of noise [1]. Unfortunately there is no such strong direction for harmonisation of noise legislation from Environment Australia. The Intergovernmental Agreement on the Environment (IGAE) [2] sets out the 'ground rules' under which the Commonwealth, State/Territory and Local Governments interact on the environment. It includes a broad set of principles to guide the development of environment policies and, in a series of schedules, sets out cooperative arrangements on a wide range of specific issues. The National Environmental Protection Act [3] allows for measures related to noise but only if differences would have an 'adverse effect on national markets for goods and services'.

The only noise sources that are controlled at the Federal level are aircraft and motor vehicles. Type approval noise testing is provided for prior to approval for registration. Each State has a department or agency responsible for development and implementation of environmental legislation and policy. Most of these are currently named Environment Protection Agency or some similar title. Local government is responsible for the implementation of many of the policies developed by State governments, particularly those dealing with noise from residential premises.

2. FEDERAL NOISE LEGISLATION

The Federal noise legislation for motor vehicles relates to the maximum noise emission for approval for registration in Australia. This legislation is based on the International Standard 'drive by' test and the limits are in general agreement with international best practice [4]. The need to update the Australian Design Rules as more stringent criteria are established (usually in Europe) is carefully considered by the appropriate authorities. It is the responsibility of State governments to control the noise of in-service vehicles. Compliance with noise limits for certification of new aircraft types is in accordance with international specifications [ICAO]. Environmental Protection Regulations for Airports [5] include noise criteria which specifically address airport activities and do not apply to aircraft when in flight, landing, taking off or taxiing. An Australian Standard, AS2021 [6], provides guidelines for land use planning in the vicinity of airports with criteria based on the Australian Noise Exposure Forecast (ANEF). Compliance with these guidelines is not mandatory but is strongly supported by Air Services Australia and the Federal Department of Transport and Regional Services (DOTARS). This Department has a management role over any works to minimise the noise impact of major airport developments, such as the Sydney Airport Noise Insulation Program following the construction of a new runway.

 The views expressed in this paper are not necessarily those of the authors' organisations

3. STATE NOISE LEGISLATION

While there had been some means of controlling clearly ettership onics, it was not until the 1796 that comprehensive mosts legislation was introduced by most of the Australian States. This legislation was usually specific to noise, with mannes such as 'Noise Control Act.' Subsequent revisions and changes in approaches to policy throughout most of Australian to cover all aspects of the environment. Environment protection policies, regulations or guidelines were then introduced to address specific aspects of the environment. A major advantage of this approach is that it allows changes to be made more rapidly than would be the case should the Act need to be changed.

It is acknowledged that changes in the views of the States on the appropriate approach for controlling environmental noise impact are brought about by many factors. These include experience with the implementation of the current policy, changes in community expectations, changes in government, dissemination of research information, technological improvements in noise measurement, international experience, etc. Revision of policy documents generally occurs around every 7 to 10 years. As the different State agencies do not revise their policies at the same time, State agencies do not revise their policies at the same time, long as the States justify to thermselves the need for different criteria. there will be an immeat on companies and sunctiers operating on an Australia-wide basis. Noise assessments may need to be repeated because of the different State legislation. Plant designed to meet the requirements in one State may need modification to operate in another State. Cooperation between State authorities will be required to deal with noise issues arising from any activities operating close to adjoining State boundaries.

3.1 Industrial Noise

In each of the States, the basic method for assetSing excessive noise involves measurement or prediction of the noise level in terms of dB(A). A correction for the nature of the noise is applied and comparison is made with the criteria considered to be acceptable for the time of day and the nature of the area. However, there are important differences between the States in the immlementation of this basic procedure.

An Australian Standard specifying measurement and assessment methods for environmental noise was frest published in 1973 and has been revised and expanded on a regular basis [7]. The standard (AS 1055) includes inter alia an assessment method based on measurement of the background noise level. It also gives estimated average background levels based on six types of areas and three time periods; 0700 to 1800, 1800 to 2200 and 2200 to 0700 hor For Sundays and public boildays 0700 hr is changed to 0800 hr to allow for additional sleep. It is important to note that an Australian Standard has no legislative power itself. It is up to each State to decide if it wants to refer to all or part decide if it wants to refer to all or part decide if it wants to refer to all or part decide if it wants to refer to all or part decide if it wants to refer to all or part decide if it wants to refer to all or part decide it it wants to refer to all or part decide it it wants to refer to all or part decide it it wants to refer to all or part decide it it wants to refer to all or part of the part of the

		Table 1. Genera	al Methods of ASSP	ssing the Extent of Noise Impact
State	Assessment	Descriptor	Time Zones*	Web based information
Queensland	Background	Lang Lass	0700-1800 1800-2200 2200-0700	www.epa.qld.gov.au/environment/misc/publications/
New South Wales	Zone and Background	Luq	0700-1800 1800-2200 2200-0700	www.epa.nsw.gov.au/publications/noise.htm
Victoria	Zone and Background	Luq	0700-1800 1800-2200 ⁴ 2200-0700	www.epa.vic.gov.au/publications/legislation/sepps.asp#noise
Tasmania	Background	Luq	0700-1800 1800-2200 2200-0700	www.dpiwe.tas.gov.au
South Australia	Zone and Background	Lase	0700-2200 2200-0700	www.environment.sa.gov.au/epa/pub.html
Western Australia	Zone	Las,Lass, Laux	0700-1900 ² 1900-2200 2200-0700	www.epa.wa.gov.au/
A.C.T.	Zone	Lase	0700-2200 2200-0700	www.environment.act.gov.au
Northern Territory	Zone	Lan	0700-2200 2200-0700	www.lpe.nt.gov.au

Night-time for Sundays and public holidays is extended in most States
 Saturdays 1300 – 1800 and Sundays and public holidays 0700 – 1800 treated as evening

³ Sunders and nublic holidays: 0700 - 0900 treated as night and 0900 - 1900 as evening.

standard in legislation.

There are some parts of the Standard that have been adopted by the States. For example, there is general agreement that the measurement location for the assessment of annovance should be at the nearest affected residence. For those States that base the criteria for assessment on limits for noise zones, there may be additional measurement locations required at the zone boundary. All States require the assessment to be in terms of A-weighted decibels. Formerly, the percentile level (LA10) or the average-maximum value (LAmus) was the descriptor used for assessment of the noise from a source, but now there is a general trend towards the use of the equivalent energy level (Lsso) and recent changes in legislation have incorporated its use [8]. The minimum time period for monitoring is normally 15 minutes. However, the availability of automatic data loggers enables the noise monitoring to be commonly undertaken for longer time periods, with shorter attended measurements used to verify the actual sources of the noise. The methods for applying corrections for the nature of the noise are generally similar and based on the procedures in AS 1055, but there are some differences in applying multiple corrections, such as for a noise which is both tonal and intermittent.

Table 1 summarises the general method of assessing the extent of noise impact for each of the States. It is clear from this table that assessment procedures used by the States differ. Earlier versions of AS 1055 essentially recommended comparison with background noise as the primary method of assessment and most States adopted this approach in earlier legislation with the criterion being an excess of +5 dB(A). The current move away from this method of assessment reflects the difficulties that were encountered in practice, in particular the difficulties experienced in basing the assessment on a noise level descriptor which itself varied from day to day and from week to week. An interesting approach is the recent NSW Industrial Noise Policy [8] which allows for assessment based on intrusiveness using comparison with background noise levels and/or amenity using comparison with criteria specific to the land use.

3.2 Specific Noise Sources

In addition to a policy for controlling noise from industry, each of the States has introduced policies or guidelines for dealing with other types of community noise sources, such as outdoor concerts, motor sports, shooting ranges, standby generators, chain saws, etc. These specific policies establish environmental noise criteria to meet the needs of the surrounding communities whilst accepting the rights of other members of the community to participate in various activities. Considerable negotiation is often required between the activity and the surrounding community. Different approaches have been found to be more effective for different types of noise source.

Permitted hours of operation

This method has been found to be an effective approach for controlling general community noise. For example, the use of lawn mowers has been restricted to daytime hours, while

amplified music/parties are allowed until late at night. Of course the policies allow for further investigation if the noise is excessive even during normally permitted hours. This control method is easy to enforce by administering authorities such as the policie or council officers since noise measurements are not required. In addition, the complainants have a clear statement of their rights. This approach is also used for activities such as construction, which are known to be only but are generally short-term. Usually such activities are permitted only during daytime, Monday to Saturday, thus providing for a quiet Sunday.

Maximum noise levels

For other types of noise sources in community areas a maximum allowable noise level is specified. Some examples of this type of control are noise limits for mobile street vendors, residential pool pumps and domestic air conditioners. This approach requires measurement and so needs investigation by the local government noise inspector.

Combination of controls

Some community activities can be controlled by a combination of methods. Typical examples are outdoor recreational activities such as concerts and motor sports, which occur on an irregular basis. There is a need to establish a balance between the rights of the nearby residents and the fights of those who enjoy the activity. The goal of most of the State policies for this type of noise is to encourage good management of the facility and minimission of the environmental noise impact. Another approach is to set an upper limit for the noise but also use incentives to encourage upper limit for the noise but also use incentives to encourage the control of the control of the control of the control to the control of the control of the control of the tense of the control of the control of the control of the tense receives an annual allowance of event receits, such having a value of 5 dB(A). Thus more events can be held if there is simultaneous use of the evenue by less noise yactivities.

There is as yet no environmental legislation specifically addressing vibration. However, vibration is accepted as an issue and some agencies are currently drafting guidelines for its control. Most States have policies and guidelines for vibration associated with blasting and mining and these are generally in accord with the Guidelines to minimise annovance due to blasting overpressure and ground vibration published by the Australian and New Zealand Environment Council [10]. The guidelines specify limits at the nearest affected residences for blast overpressure and ground vibration. Incentives for blasting during the day are provided by having lower limits specified at other times. Guidelines for vibration in buildings where occupants could be affected can be based on whole body vibration limits in accordance with the Australian Standard [11]. The British Standard, BS 7385. Part 2 [12], is commonly used for evaluating effects of vibration on structures.

3.3 Transportation Noise

Over recent decades there has been a growing community reaction to noise from all forms of transportation (road, rail, air and water). Noise has been an important issue to be resolved in the environmental impact assessment of new and

upgraded transportation links. When the issue has not been resolved adequately, considerable community reaction to developments considerate to produce unacceptable noise has continued and ultimately resulted in the installation of mitigation measures. This result has emphasised the importance of resolution of potential problems at the again stage and the demonstration that best management practices are being used.

Setting noise limits for aircraft as part of certification is the responsibility of the Federal government. In relation to planning guidelines, criteria are given in Australian Standard AS2021 [6] in terms of ANEFs (Australian Noise Exposure Forecasts). Compliance with these criteria is not mandatory for State and Local governments.

The control of noise from road traffic is the responsibility of State and local governments. Most States have maximum noise levels specified in guidelines or expressed as environmental goals. These levels may be specified in policies or codes of practice prepared by the agency involved, which could be a transport and/or environmental authority. Many of the guideline criteria have been based on an Latoure value measured at 1 m from a building facade. Typically the criteria for residential areas near existing roads vary from 65 to 68 dB(A) with a lower criterion of 63 dB(A) for new or upgraded roads. There is a trend towards the use of Lim and a general lowering of the criteria for new developments. The recently adopted criteria in New South Wales [13] are in terms of daytime, Lauren and night time Lauren levels. The majority of the criteria are based on measurements taken from the front of an affected building facing a busy road. The ACT Government acknowledges that a lower criterion is applicable to the private open space in a garden and uses a guideline Lancino value of 58 dB(A).

The criteria are usually applied on the basis that the responsibility for any change lies with the proponent. It responsibility for any change lies with the proponent. It is the authority that is building a new road or upgrading an actising road that needs to ensure compliance with the critery by including mitigation measures where necessary. For new developments near existing roads it is the responsibility of developments near existing roads it is the responsibility of the development of measures to ensure commlance with the criteria.

The States also have the responsibility for controlling nois form all taffic. Most specify maximum nois levels in guidelines or express them as environmental goals in policies or codes of practice. The greater demand for public transport has led to a growth in rail travel in the major cities, with duplication of perions of the existing network, the installation of new sections of line and proposals for faster trains. The nois impact of these upgrades has been of concern to nois impact of these upgrades has been of concern to noise impact of these upgrades has been of concern to noise impact of these upgrades has been of concern to noise impact of these upgrades has been of concern to noise impact of the superior sections of the section of the sec

4. FUTURE DIRECTIONS

In general, the various environmental agencies in Australia can best be described as reactive rather than proactive. However, there is a growing recognition, the result of an increasing number of complaints, that more emphasis should be placed on prevention of noise problems. Unfortunately, there is very little research undertaken in Australia to assess the effects of noise on people. There is also little formal assessment of the effectiveness of noise policies and procedures. Any statistics that are collected are related to the number of complaints received and processed and the number of environmental impact assessments evaluated.

Thus the Australian environmental agencies tend to look to international initiatives when assessing the need for new or changed policies. For this reason the recent European Parliament Directive on Environmental Noise 2002/49/EC [14] may, in due course, have some impact on environmental noise in Australia. This directive aims to provide a common basis for tackling the noise problem across the European Union. A key feature is the production of "strategic noise maps" for towns with more than 250,000 inhabitants. The Australian agencies should be able to learn from the experience that will be gained by this large European undertaking and decide if such mapping would be worthwhile. The European Directive also requires assessment in terms of Lon (day-evening-night equivalent level) and Lore (night equivalent level). The Ltm has a weighting of +5 dB(A) for evening hours (1900 to 2300) and +10 dB(A) for night (2300 to 0700). There is already a tendency in Australia to move towards the use of Last for noise assessment, so again the vast experience gained with the use of these units in Europe may influence future Australian criteria

5. CONCLUSION

Most of the environmental legislation in Australia is developed, implemented and enforced by State goorsments and there are still important differences between the States on approaches to noise assessment and setting criteria. There is a move toward harmonisation of policy approaches. Until harmonisation has been achieved, the differences will continue to cause problems for companies and product distributors operating in more than one State in areas close to adjoining State boundaries.

Industrial noise is assessed by comparison of measured levels with either background noise levels or zone noise standards. Criteria have been established by most States for road and rail noise. The approaches to noise control for other types of noise source take into account the nature of the noise source with the most common control measures based on permitted hours of operation and maximum allowable noise levels. As the various agencies are mainly reactive, any assessment of the effectiveness of a policy is usually based only on a reduction in the number of complaints.

REFERENCES

psg/igu/igae.html

- Environmental Noise Control Legislation in Australia, 2nd edition, 1986, published as Australian Environment Council Report No. 20, Commonwealth of Australia 1987.
- Report No. 20, Commonwealth of Australia 1987.
 Intergovernmental Agreement on the Environment (IGAE), Commonwealth of Australia, 1992, www.environment.gov.au/
- National Environmental Protection Act 1994, No 26, Division 2, section 14. Commonwealth of Australia. 1994.

- 4. Department of Transport and Regional Services. Australian Design Rules ADR 28 "External Noise of Motor Vehicles" and ADR 39 "External Noise of Motor Cycles", Commonwealth of Australia.
- 5. "Airports (Environmental Protection) Regulations". Number 13 Statutory Rules Commonwealth of Australia, 1997.
- 6. AS 2021-2000, "Acoustics Aircraft noise intrusion Building siting and construction". Standards Australia.
- 7. AS 1055-1997 parts 1, 2 and 3, "Acoustics Description and measurement of environmental noise", Standards Australia.
- 8. Industrial noise policy, NSW EPA, 2000, www.epa.nsw.gov.au 9. Motor Sports Noise Environment Protection Policy, Environment ACT, Australian Capital Territory Government, 2000, www.environment.act.gov.au
- 10. Australian and New Zealand Environment Council. Technical basis for guidelines to minimise annoyance due to blasting overpressure and ground vibration, ANZEC, 1990
- 11. AS 2670.2-1998, "Evaluation of human exposure to whole-body vibration. Part 2 Continuous and shock induced vibration in buildings (1 to 80 Hz)", Standards Australia.
- 12. BS 7385: Part 2: 1993. 'Evaluation and Measurement for Vibration in Buildings. Part 2. Guide to Damage Levels from Groundborne Vibration', British Standards Institute, 1993.
- 13. Environmental criteria for road traffic noise, NSW EPA, 1999. www.epa.nsw.gov.au
- 14. European Parliament and Council have adopted Directive 2002/49/EC europa.eu.int/comm/environment/noise





held in Melbourne in April

Proceedings Available

www.acoustics.asn.au

Sound Power in one shot... with the new OROS Sound Power, from Davidson

3 Accuracy?

· Clas 1 precision instrument based CPB

and overall analysis Real-time Sound Powe measurements on

channels Flexibilit

www.dewidson.com.er Ph 1300-SENSOR (736 767)



1/3 Takewood Boulevard Braeside Victoria 2195 Fax; [03] 9580 ER99 E-mailtainfodridavidson.com.au Web (www.davidson.com/atr Offices in Sydney, Brisbane, Perth.

Acoustics Australia Vol. 31 April (2003) No. 1 - 9





Rintoul Acoustic Doors/Operable Walls

Rintoul has recently designed, developed and laboratory-tested commercial and studio acoustic doors having STC ratings ranging from 35 STC through to 51 STC. Incorporating the innovative combination of a new drop hinge and sealing configuration, we have created an acoustic door and frame package which provides:

- Improved acoustic performance
- · lighter/easier operation
- floor sealing which will accommodate variation in existing floor levels, thus outperforming conventional drop seals.

Performance data sheets and shop drawings can be provided on request.

We also manufacture acoustic operable walls and wall panels and have an acoustic testing facility for hire.

For further details please do not hesitate to contact:

Mr. Stephen Middleton Rintoul Pty. Ltd. Ph: 9958 1474 or 0411 474 457 email: stephenm@rintoul.com.au Internet: www.rintoul.com.au

ARL Sales & Hire RION

Noise, Vibration & Weather Loggers Sound & Vibration Measuring Instruments

New El-316 Type 1 Noise Lagger New El-315 Type 2 Noise Legger Push button programming menu Enlarged memory Fixed pest microphone Overhold indicator Trigger huncloss Optional mobile modern





New generation of Kinn meters
NL-20 Type 2 count level meter
NL-20 Type 2 count level meter
NL-20 Type 2 count level meter
NL-20 Type 1 count level meter
Comply with ESS1872-1 standard
Measure and stars percentile statistics
Optional memory card for data treaster
Uptional Measure card for Insuppose

Acoustic Research Laboratories

Noise and Vibration Monitoring Instrumentation for Industry and the Environ
A SOUND THINKING GROUP Company



Reg Lab 14172 Acoustics & Vibration

ARL Sydney: (02) 9484-0800 ARL Melbourne: (03) 9897-4711 Australian Acoustical Services Perth: (08) 9355 5699

Wavecom Adelaide: (08) 8331-8892 Belcur Brisbane: (07) 3820 2488

10 - Vol. 31 April (2003) No. 1 Acoustics Australia

ROAD TRAFFIC NOISE EXPOSURE IN AUSTRALIAN CAPITAL CITIES

A. L. Brown1 and Rob B. Bullen1

School of Environmental Planning, Griffith University, Nathan 4111 Wilkinson Murray P/L, 123 Willoughby Rd Crows Nest 2065

AISTRACT: This paper reports the exposure of dwellings, in Australian mainland capital cities, to nod traffic noise. The exposure of Australian dwellings has been reported previously, but the current study, based on a sample of 200 dwellings per city, provides estimates or exposure in each city. Estimates were based on rigorous ample selection and on predicted levels using measured traffic and geometric data. Some 8-20% of dwellings are exposed to Lacon levels above 6MB, and 5-11% above 6S dB. The results suggest that efforts to date to ensure that Australian urban populations are not exposed to high levels of road traffic noise. The hall title success. An analysis of jurisdictional repossibility for the readway sources confirms that management of this problem must be accepted by both local and State authorities.

1. INTRODUCTION

Reliable quantitative information on the extent and intensity of exposure to pollutants is essential for their proper consideration as policy matters and in determination of the appropriate level of resources that should be devoted to the pollutant's management.

Road traffic noise is largely an urban problem and in highly thanisated startalia the population exposed to noise is concentrated in metropolitan areas. As most effects of traffic noise area on people in their own homes, the problem of estimating the community's exposure to road traffic noise is effectively a problem of estimating the levels of road traffic noise incident on the facades of the population of dwellings in Australian cities. Different methodologies can be used to obtain estimates of road traffic noise exposure of populations or internal traffic noise exposure of populations or internal traffic noise exposure of populations or internal to provide a measure of exposure that has known sampling errors.

Brown (1994) reported the exposure of the population of Australian dwellings to road traffic noise. That national study. based on a random sample of Australian dwellings located in Urban Centres with a population greater than 100,000. provided a definitive estimate of the exposure to road traffic noise of the Australian urban population as a whole. Confidence limits were provided for these exposure estimates and this distinguishes these estimates from those of previous studies of road traffic noise exposure in Australia. The national study used a sample size of 264 dwellings selected randomly across eleven of the country's largest cities. The national sample included sub-sample sizes of 80 dwellings in Sydney, 72 dwellings in Melbourne, and 112 dwellings across the remaining nine urban centres. That study was designed to estimate the exposure of the Australian population in order to be able to compare Australian exposure with exposure of other OECD countries and as a result, the small sub-sample size for any particular city meant that estimates of the exposure to road traffic noise within Australian cities, and comparisons between them, were not possible.

This current paper reports the results of a similar, but much larger, study designed to provide adequate estimates of road traffic noise exposure in each of Australia's mainland state capital cities.

A two-stage methodology was used. It drew a random sample of dwellings from each of five state capital Urban Centres with subsequent estimation of road traffic noise exposure at each dwelling in the sample. As in the 1994 work, this study used traffic noise calculation at individual dwellings, rather than traffic noise measurement.

The choice of calculation over measurement was one of economy and efficiency. As Brown (1994) points out, errors on studies that estimate traffic noise exposure of a population arise from two sources: sampling error and errors in noise estimation. Considerable tolerances are acceptable in the latter because error in noise estimates obtained by measurement or prediction should be largely random, not systematic. (providing adjustment is made for any systematic error in the prediction model) and this has little effect on the estimated levels of exposure of the population (of course, it does affect the estimate of exposure at any individual site, but individual site exposure is of no interest for current purposes). Thus limited study resources are better expended in reducing the sampling error by increasing the sample size and by reducing bias through rigid enforcement of a random sampling regime. rather than in reduction in the magnitude of the error in the noise estimate. Noise levels were calculated using the best available methodology, including the inclusion of corrections based on validations conducted under Australian conditions. To further reduce error in the noise estimate it would have been necessary to replace prediction by expensive noise measurement procedures. Within the constraints of resources available to this study this would have been possible only with a large reduction in the size of the sample of dwellings in the cities for which noise level exposures were to be estimated, with consequent increase in sampling error of the estimates.

2. SAMPLE SELECTION AND FIELD PROCEDURES

Determination of Sample Size in Each City

The area to be covered by the sample in the present study comprised the Urban Centres (as defined by the Australian Bureau of Statistics) for each of the five cities of Sydney, Melbourne, Brisbane, Perth and Adelaide.

To ensure that different city results were comparable (in terms of sampling error in the proportion of dwellings exposed to various levels of traffic noise) the same sample size was required for each city. Within each city, the study rigorously selected a random sample of dwellings within the boundaries of the Urban Centre, and predicted the level of traffic noise at the finade of each sampled dwelling.

The expected sampling error was estimated by using data from Brown (1994). If it is assumed that in a particular city the true proportion of dwellings exposed to various levels of traffs enoise is equal to the proportion found in the naisal study, then the error in estimating that proportion for samples of various sizes can be estimated. Of course, the true proportion would differ between cities, and could not be known aband of time, but errors calculated in this way gave the best estimate of prediction errors for different sample sixes, and could therefore be used to determine a sample sixes, and could therefore by the contermine a sample as the proportion of the content of the content

Table 1 shows 95% confidence limits (two-tailed) for the proportion of dwellings in a city with noise levels above specified values, for various city sample sizes.

Table I illustrates the trade-off between sampling error and sample size. It was believed that for the survey results to be valuable in detecting future changes in noise levels, and differences between cities, the percentage of dwellings with noise levels greater than 60BI Layas should be able to be specified to within better than five percentage points in each (iv). Based on the results from Brown (1994), an overall change of 3dBA in noise level would result in a change of about five percentage points in percentage of wellings exceeding 60dB L_{raps}, and this is the magnitude of change which it was considered important to detect. From Table 1, this dictates a sample size of 200 (confidence limits for the percentage of dwellings then range from 4.9 points below the estimated value to 5.0 points above it.) Expanding the sample size to 250 per city provides only small gains in termined that the appropriate anaples size for this project was 200 dwellings per appropriate anaples size for this project was 200 dwellings per

Selection of Dwellings

The acquisition of a truly random sample of dwellings within each of Australia's five largest urban centres was a difficult task, and required a large part of the resources of this study.

Addresses of dwellings in each Urban Centre were randomly selected from lists based on electoral rolls. In these lists, multiple entries for the same dwelling had been deleted. The available electoral roll data were current to 1994 for Sydney and 1993 for Brisbane, Melbourne, Perth and Adelaide.

Data based on electoral rolls are available by postcode area only, and postcodes boundaries are not necessarily contiguous with the boundaries of Urban Centres. To overcome this 300 dwellings were randomly selected from each city from a list of all postcodes that were either whelly or partially within the Urban Centre. Addresses in postcodes which lay only partially within the Urban Centre were then individually checked and deleted if they fell outside the Urban Centre boundaries.

Of these 300, the first 200 were given to field operatives as the primary sample, while the remaining addresses (in randomised order) were used for possible replacement dwellings.

The use of electoral roll data was preferable to alternatives such as telephone connections since it provides a more comprehensive coverage of dwellings. Even so, it was known that this sampling procedure would result in some nonrepresentation of the city population of dwellings. Dwellings constructed since the preparation of the rolls would not be constructed since the preparation of the rolls would not preparation (without contrading a replacement address) would result in "non-response" at that address. In

Table 1 CONFIDENCE LIMITS FOR THE PROPORTION OF DWELLINGS EXPOSED TO NOISE LEVELS GREATER THAN A SPECIFIED VALUE

Noise Level,	Assumed True Proportion of	Lower and Upper 95% Confidence Limits for the True Proportion, Based on a Sample Sizes of 100 to 250 Dwellings												
	Dwellings (based on Brown, 1994)	100	150	200	250									
70 dB 65 dB 60 dB 55 dB	1.5% 8.3% 16.7% 31.1%	0 - 3.8 2.6 - 13.5 9.5 - 24.1 22.1 - 39.7	0 – 3.3 3.6 – 12.8 11.0 – 22.6 23.7 – 38.4	0 - 3.0 4.3 - 12.0 11.8 - 21.7 24.7 - 37.5	0 - 2.9 4.9 - 11.8 12.2 - 21.3 25.2 - 36.7									

addition, the sample based on electoral rolls would not include dwellings where no resident was on the roll. This would include: unoccupied dwellings, dwellings where all residents were either not Australian citizens over en uder 18 years of age, and dwellings containing Australian citizens over 18 who were, illegally, not on the electoral roll. The proportion of dwellings in the first two of these categories can be estimated from census data and Table 2 shows the proportion of dwellings in each of these categories can be estimated excent that unoccupied dwellings, and dwellings occupied solidy by non-Australian citizens or people under 19 years of the rest of the population, this non-representation could represent possible bias in the sample, though the effect of such bias could not be quantified without further study.

Field assessments on a total of 996 dwellings wereconducted, approximately 200 in each of the five cities. The sampling procedures ensured that, irrespective of type, every dwelling unit had an equal chance of inclusion in this sample (whether the structure of the dwelling unit was a detached dwelling, a duplex, terrace house, unit, flat, apartment or part of a hith-rise building complex).

Survey Procedures

Operatives trained in survey work were used to conduct the field study. A one-day training course was conducted in each city, including field trials, to ensure that the operatives were familiar with the techniques required.

animinar wou the examples required.

On arrival at a six, operatives selected the window on the dwelling fleaded that was exposed to the highest level of trafficnoise. This could be at the front, beke or side of the residence. The name of the road causing the greatest entire noise rise. The residence of the road(s) was measured, as well as the angle of view from the vending to the road(s) yet of the road was not visible, the approximate location and height of barriers. The road gradient, speed limit and road surface material were noted. A plan and cross-section to the most important road(s) were sketched.

In addition, a 15 minute Lon check noise measurement was made, one metre from the most exposed facade of the dwellings. The purpose of the short-term noise measurements was to identify those dwellings in the sample where it was

unlikely that even moderate (>55 dB Lo₀) road traffic noise levels would exist, obviating the need to collect the expensive traffic parameter data for these sites, and hence reducing the resource requirements of the study. All field work was conducted over 1997/1998.

3. NOISE LEVEL CALCULATION

Road traffic noise levels were calculated at all dwellings, where the measured 13-minute level (from road traffic) exceeded/\$5 dW8. 70s measured Loquism. noise level provides a conversariety high estimate of the Loquism loss level provides at locations excluded by this procedure will almost certainly have Loquism levels exceeding 55 dBA it was necessary to obtain information on the traffic flows and percentage of heavy vehicles for the road(s) identified as generating traffic to noise at the residence. These traffic data were obtained noise at the relevant road authority, either from existing records or by purpose-made counts.

Based on the road traffic flow information, together with the geometric and other site-specific information recorded for each dwelling, the CORTN prediction method was used to calculate the noise level exposure at the site (Great Britain 1988). The following assumptions were made in the calculations:

- 18 hour traffic volumes were scaled as 0.94 times the Annual Average Daily Traffic;
- traffic speed was estimated as the speed limit for the roadway;
- for sites with more than 50% soft ground between source and receiver, a ground effect mid-way between the CORTN hard and soft ground calculations was used;
- standard corrections to the CORTN calculations, derived from validation under Australian conditions were applied. A uniform correction of -1.7 dB (Saunders et al, 1983) was applied to all calculated levels (to remove the known systematic error in the prediction estimates):

 the CORTN procedure was used to predict L_{MAM} levels. In addition to reporting exposure in terms of this noise scale, results are also reported in the L_{MAM} acade obtained by applying linear translation of L_{MAM} = L_{MAM} = 3.5 dB (Brown 1989).

 ${\sf Table}\,2$ ESTIMATED PERCENTAGES OF DWELLINGS IN URBAN CENTRES NOT INCLUDED IN THE ELECTORAL ROLL SAMPLING FRAME

Urban Centre	Proportion of Dwellings Unoccupied	Proportion of Dwellings occupied only by Non- Australian Citizens or People Under 18
Sydney	6.3%	10.7%
Melbourne	8.2%	9.2%
Brisbane	5.7%	7.7%
Adelaide	5.8%	7.7%
Perth	6.7%	10.7%

4. RESULTS

The study estimates the proportion of the population of each city exposed to road traffic noise in excess of any nominated level of noise exposure above about 55 dB Linear.

Based on the sample of dwellings in each city, Figure 1 provides an estimate of the proportion of dwellings within the Urban Centres of Sydney, Melbourne, Brisbane, Adelaide and Perth for which the calculated traffic noise level exceeds various values of Lourse. Figure 2 shows the same results, but using the Lusin scale.




Figure 1. Cumulative noise exposure of dwellings in




Figure 2. Cumulative noise exposure of dwellings in Australian capital cities. Levels.

For Sydney, over 11% of the population are exposed to Losso 66 8dB or above and 19% of the population are exposed to Losso of 63 dB or above. Confidence limits can be calculated for the estimated proportions (Zar, 1984). The confidence limits are not symmetrical. For example, the confidence band for the percentage of dwellings in Sydrey exposed to 68dB or above is 1.4% to 15.3%, and for the percentage of dwellings exposed to 68dB or above is 1.4% to 24.3% (p < 0.05). For Adelaide, over 44% of the population are exposed to Losso for 68dB or above and 8% of the population are exposed to Losso for 3dB or above. The confidence band for the percentage of dwellings in Adelaide exposed to 68dB or above is 4.6% to 7.2% and for the percentage of twellings in Adelaide exposed to 6.4% to 7.2% and for the

percentage of dwellings exposed to 63 dB or above is 5.2% to 12.0% (p < 0.05). The exposures for the other cities lie generally between the exposures for these two cities.

The results can also be compared to the estimates from the national sample obtained in 1994. Figure 3 replicates the data from Figure 1, but adds to it the previously estimated exposure of the Australian urban population. The results are reasonably consistent. Note that the Australian urban population data, representing exposure of dwellings in all urban centres greater than 100,000 across the country, drew near 60% of its sample from the two cities of Sydney and Melbourne alone. This is apparent in Figure 3 at the lower noise exposures, but the Australian urban nopulation results are somewhat lower than the results from the current study at the higher noise exposures. There is no obvious explanation for this, and in fact the differences are small relative to the confidence limits to the estimates of the proportions. It should be noted that the national results, as published in Brown (1994), did not include the -1.7 dB(A) Australian correction to the CORTN model. This correction has been applied to all results in Figure 3.




Figure 3. Comparison of the noise exposure of dwellings in Australian capital cities estimated in the current study with that of the noise exposure of the Australian urban population of dwellings estimated in 1994 (Brown, 1994).

In Figure 1, there is quite remarkable consistency across all cities in the proportions of the population exposed to levels above about 70 dB and across all cities, other than Sydney, to levels below 70dB. Most of the apparent (small) differences between the sample proportions for the cities are not significant for the population proportions when the confidence limits of each of the city estimates are taken into account. However, in the sample data, there is a trend for some correlation between city size and exposure, with Sydney and Melbourne recording a higher proportion of dwellings exposed to moderate to high levels of road traffic noise, with Brisbane, Perth and Adelaide generally having lower exposures. The Melbourne sample has a marginally higher proportion of dwellings exposed to levels above 70 dB than do other cities. The proportion of dwellings in Sydney exposed to levels of 60 - 70 dB is somewhat higher than any of the other cities. Such differences presumably result from a different pattern of road location and use in Sydney, with its road system constrained by topography.




Figure 4. Jurisdictional responsibility for the roadways generating noise exposure at dwellings in Australian capital cities. The lower line shows the cumulative noise exposure of dwellings where the noise is generated from State-controlled roadways alone. The upper line shows the cumulative noise exposure where the noise is generated from either local authority roadways or State-controlled roadways.

In this respect it is unfortunate that Cauberra, a planned city in which there has been considerable offort in design of a hierarchical road system and separation of residential land uses adjacent to the upper end of the road hierarchy, was not included in the study. It would be hoped that Camberra results would have shown a significantly lower level of raffic noise copoure than all of the other cities where there has not been similar opportunities to achieve noise control through land use planning.

Road Traffic Noise Exposure generated by State-Controlled or Local Authority-Controlled Roadways

While it is a matter of little interest to any resident exposed to high levels of road traffic noise, there is an important jurisdictional distinction regarding roads in Australian urban areas. In each eit, a certain number of roads are designed as state-controlled roadways, or "declared" roadways, which are responsibility of the respective State road authority entered to the city's road system is the responsibility of the local government or municipality. Such jurisdictional differences can become very important in terms of action with respect to road traffic noise control. For example, Queensland has different planning noise levels for these different categories of arodway (Queensland Government, 1997). To date, in advance of condway (Queensland Government, 1997). To date, in advance of condway (Queensland Government, 1997). To date, in advance of condway (Queensland Government, 1997). To date, in any on urban road traffic noise exposure, quantitative information on jurisdiction has no been availables.

In the current study the jurisdictional control of the coadways generating noise exposure of the sample was identified. The results, shown in Figure 4, distinguish the proportion of dwelling in each city exposed to noise generated from State-controlled roads from the proportion exposed to noise generated from local authority-controlled roads. Figure 4 shows, as would be expected, that the very highest noise exposures in each city are generated from State-controlled roadways but, at all other exposure levels, the source of noise exposure is shared between State-controlled and local authority-controlled roadways.

5. CONCLUSIONS

This study has provided a definitive estimate of the exposure of the population of dwellings in Australian capital cities to road traffic noise. The results demonstrate that the situation in all capital cities is poor. Some 8-20% of dwellings are exposed to levels above 63 dB, and 5-11% of dwellings above 68 dB. These are unacceptably high proportions subject to these levels of noise, particularly given that the above levels, variously adopted as criteria in Australian states, are considerably higher than those recommended by a WHO expert task force (WHO, 2000), as necessary to protect against annoyance and sleep disturbance. The results suggest that efforts to date have had little success in ensuring that Australian urban populations are not exposed to high levels of road traffic noise. The jurisdictional analysis confirms that the responsibility for management of this problem must be accepted by both local and State authorities responsible for roadways, land use controls and building controls. There would be little doubt that most expenditure and effort in the control of noise from roadways has been directed at limited-access controlled roadways such as freeways. While road traffic noise from these sources warrants attention, they represent only the tip of the iceberg in terms of the number of urban dwellings exposed to high noise levels. A concerted effort in management of the road traffic noise problem, not only the road traffic noise problem from newly constructed roadways, needs to be an area of national, State, and local authority priority.

ACKNOWLEDGEMENT

This study was funded by Austroads. The data collection was conducted by ERM Mitchell McCotter.

REFERENCES

B. Berglund, T. Lindvall, D.H. Schwela and K.T. Goh (2000) Guidelines for Community Noise. World Health Organisation. Geneva

A.L. Brown (1989) "Some simple transformations for road traffic noise scales", Australian Road Research, 19(4), 309-312

A.L. Brown (1994) "Exposure of the Australian population to road traffic noise", Applied Acoustics, 43, 169-176.

A.L. Brown & D.A. Cliff (1988) "National exposure to road traffic noise", Acoustics Australia, 17(1), 7-10. Oueensland Government (1997) Environment Protection

(Noise) Policy

Great Britain Department of Transport (1988) Calculation of Road Traffic Noise, HMSO Welsh Office, R.E. Saunders, S.E. Samuels, R. Leach, and A. Hall (1983) "An evolution of the UK DOE Traffic Noise Prediction

Model". ARRR Research Report, Melhourne, ARR 122. J.H. Zar (1984) Biostatistical Analysis, Prentice-Hall, Englewood Cliffs, NJ, p.379.



144 OXLEY ISLAND BOAD, OXLEY ISLAND NSW 2430

PH: (02) 6553 2577 FAX: (02) 6553 2585

HIRE & SALES

ENVIRONMENTAL NOISE LOGGER MODEL RTA02

CHECK THE PRICE!

- Type 2
- Expanded memory 4,400 sets of interval data (Lea.LO.L1.L5.L10. L50.L90.L100)
 - Ranges 30-100dB(A) and 65-135dB(A)
 - Fast & Slow time weighting Collapsable microphone pole stacks
 - inside case
 - Display enables setup and calibration to be checked on site without computer
 - Display enables single set of measurements to be read without
 - computer Operates for up to 2 weeks using the supplied battery
 - Weatherproof unit complete new design Real time clock

ENM ENVIRONMENTAL

NOISE MODEL NOISE PREDICTION SOFTWARE



A computer program developed especially for government authorities, acoustic & environmental consultants. industrial companies

and any other group involved with prediction of noise in the environment.

RTA TECHNOLOGY PTY LTD el 1, 418A Elizabeth St, Surry Hills NSW 2010 Telephone: (02) 8218 0570 Fax: (02) 8218 0571 Email: rtatech@ozemail.com.au Website: www.rtagroup.com.au

16 - Vol. 31 April (2003) No. 1 Acoustics Australia

THE EFFECTS OF ENVIRONMENTAL NOISE ON CHILD HEALTH AND LEARNING — A REVIEW OF INTERNATIONAL RESEARCH

M.M.Haines^{1,2} and S.A.Stansfeld²

- Health Risk Management Practice, PricewaterhouseCoopers, Sydney, Australia
- Department of Psychiatry, Barts and the London Queen Mary's School of Medicine, University of London

Abstract: Inquirments of early childhood development and obtaction by environmental pullutants such as noise, may have life ong effects on earliering scandings potential and health. In this saricle the non-auditory health effects of noise or endirects will be reviewed with wind on current research evidence from international studies. In studies examining the effects of chronic aircraft, rail and road traffic noise on current research evidence from international studies. In studies examining the effects of chronic aircraft, rail and road traffic noise on consistently susceitated with noise amongsmen and impaired well-being. There is moderate evidence that chronic noise exposure affects consistently associated with noise amongsmen and impaired well-being. There is moderate evidence that chronic noise exposure affects or most and the consistency of the exposure of the expo

1. INTRODUCTION

There is consistent research evidence that chronic exposure to environmental noise leads to impaired cognitive function and health in children.1,2 In the last 20 years there has been increased empirical research investigating the effects of noise on children, with the Los Angeles Airport Study,14 the Munich Airport Study56, the Schools Environment and Health Study^{1,8} and the West London Schools Study⁹ around Heathrow Airport in London, in New York City,10 and the Sydney Airport Health Study," Children may be more susceptible to environmental stress than adults for a variety of reasons including: less cognitive capacity to understand environmental issues and anticipate stressors and a lack of well-developed coping repertoires.12, 13 Impairments of early childhood development and education by environmental pollutants such as noise, may have life long effects on achieving academic potential and health.13 In this review article we will summarise the international literature on nonauditory health effects of noise on children. We will conclude with a summary of the main effects and the requirements for future research.

2. NON-AUDITORY HEALTH EFFECTS OF NOISE ON CHILDREN

Cognitive performance

The most widespread effects of noise found in children are cognitive impairments, though these effects are not uniform across all cognitive tasks.¹⁰⁷ There is empirical evidence from laboratory¹⁰⁷ and field studies¹⁰⁸ suggesting that complex tasks that involve central processing demands and language comprehension, such as reading, attention, problem solving and memory are more affected by noise exposure than simple tasks. This effect of environmental stress on cognitive tasks with high processing demands is widely accepted in the environmental stress literature examining the general sources of environmental stress on cognition. 12,19

These are the specific effects that have been found in relation to noise exposure and child performance:

- to noise exposure and child performance:

 1) poorer reading ability and school performance on national standardised tests^{5,16,28-27}
- poorer memory that requires high processing demands of semantic material 543528-31
- deficits in sustained attention and visual attention^{6,31–38}
- poorer auditory discrimination and speech perception^{3,3,0,12,22,33}

Some of the earlier research examining noise effects in children has methodological flaves limiting the conclusions that can be drawn from the dats. These flaws include data were not provided to indicate how well socio-economically method the noise exposed children were to the control sample, "If the sample size was not large enough (most of the studies); not enough schools to rale out a school effect confounding the results, "Voo" statistical methods were not ensitive enough," and most studies were cross-sectional. The results from field studies that control for socio-economic factors, show that chronic noise exposure is consistently and reliably associated with cognitive impairments in school children, "Voo".

In the 1970s, the first well-designed naturalistic field study was conducted by Cohen et al." who studied elementary school children living in four 32-floor apartment buildings that were located on an expression. Plea sample of 73 children were tested for auditory discrimination and reading level. higher noise levels) showed greater impairment of auditory discrimination and reading active discrimination and reading active method in the first please of the same of the sa

in classes on a noisy side of a school near a railway line with the scores of the school children in classes on the quiet side of the same school. They found that children on the noisy side of the school building had poore performance on the school achievement tests than those in classes on the quiet side of the school. The mean reading age of children in the classes of the noisy side of the school was three to four months behind the children in the quiet classes. A strength of these results is that they cannot be attributed to self-selection, a methodological to the school was the school was the school with the school were found in the same school. Children were not assigned in any systematic manner to classrooms on the noisy or quiet side of the school.

In the 1980s, impaired performance on a difficult cognitive task was found in primary school children aged 8-9 years in a systematic well-controlled naturalistic field study around Los Angeles Airport (cross sectional results) longitudinal results). Cohen and colleagues ' concluded that their results were strikingly similar to those reported in the laboratory setting, but that replication was required before definitive conclusions could be reached. In the 1990s, these effects were confirmed around Heathrow Airport in a repeated measures field study comparing the cognitive performance and stress responses of children aged 9-10 attending four schools exposed to high levels of aircraft noise (>66 dB(A) 16hr Leg) with children attending four matched control schools exposed to lower levels of aircraft noise (<57 dB(A) 16hr Leg). Children tested at baseline were re-tested a year later at follow-up. The results indicated that chronic exposure to aircraft noise was associated with impaired reading comprehension and sustained attention after adjustment for age, main language spoken at home and household deprivation.7 The within subjects analyses adjusting follow-up performance for baseline performance indicate that children's development in reading comprehension may be adversely affected by chronic aircraft noise exposures.

The results of a multi-level modelling study analysing precisting national standardised scores of school performance in relation to aircraft noise around Heattrow airport for 11,000 scores of children aged 11 suggest that aircraft noise associated subsections and the school performance in reading and mathematies in a dose-response function but that this association is influenced by socio-economic factors.³⁷ These results replicate an earlier study examining standardised school performance scores conducted around New York City airports.³⁹

Intervention Studies

Stronger evidence to suggest the existence of noise effects comes from intervention studies and natural experiments where changes in noise exposure are shown to be accompanied by changes in health and cognitive performance. To date, there have been three studies examining the effects of noise reduction on children's cognition: two interventions studies¹⁹ with methodological flaws that limit their generalisability and one well-designed natural experiment; The Munich Airport Study.¹⁹⁸ The most convincing evidence for noise related cognitive effects came from the prospective of the common common control of the common common

longitudinal natural experimental field research around Munich Airport in older children with a mean age of 10.8 years (cross-sectional results' and longitudinal results' ... In 1992 the old Munich airport closed and a new airport was opened. The cross-sectional results indicate an association between high noise exposure and poor long term memory and reading comprehension'. Longitudinal analyses, after three waves of testing, indicate improvements in long term memory and reading after closure of the old airport. Strikingly, these effects were paralleled by impairment of the same cognitive skills after the new airport opened." The Munich Airport Study, designed as a prospective mongitudinal mutural strong evidence for the effects of aircraft noise on child health and comition.

Chronic exposure to aircraft noise has also been associated with decreased motivation in school children¹⁻², although the results are not consistent. This motivation effect may either be independent or secondary to noise related cognitive impairments.

Noise annovance

Children have been found to be annoyed by chronic environmental noise exposure,53.421 In Munich, it was found that children living in noisier areas were significantly more annoved by noise in their community as indexed by a calibrated community measure that adjusts for individual differences in rating criteria for annoyance judgements.5 In London, noise annovance was measured with child adapted standard self-report questions,3-9,39 The repeated measures analyses from the Heathrow study indicate that children's annovance remains constant over a period of a year with no strong evidence of habituations. It is important to recognise that even young children report disturbance by environmental noise. In many ways child noise annovance may be less subject to bias because children are less affected by other factors that influence annoyance in adult samples, namely: political and environmental attitudes

Child Mental Health and Well-being

Noise exposure has consistently been associated with lower psychological well-being^{6,6,6} in children. However, noise exposure does not seem to be associated with anxiety, depression and psychological morbidity or sleep disturbance.⁷

Previous research suggests that noise does not influence child mental health, however it may affect child stress responses and sense of well-being. Generally there are very few studies that have examined the effects of noise on child mental health. In one British study, the depression (Child Depression inventory) and anxiety (Child Manifest Anxiety Scale) scores of 169 children attending four schools exposed to high levels of nicrarth noise (c-65 dB/A) filor outdoor Leq) were compared with 171 children attending four matched control schools exposed to lower levels of aircraft noise (c-57 dB/A) follir outdoor Leq) around Heattrow Airport in West Leodons. Microring the results from the adult studies, no caposure and anxiety and depression in school children. These exposure and anxiety and depression in school children. These results suggest that chronic aircraft noise excourse does not directly affect anxiety and depression. However, it is possible that noise might affect other more stress-related aspects of mental health such as self-reported stress, social functioning, behavioural adjustment and well-being in children. This possibility is supported by evidence from the Munich Airport Study where it was found that aircraft noise was associated with reduced quality of life (measured by the Kindl) in children aged 9-11 years.4

'Quality of life' impairment is a different, less severe impairment than mental ill-health. In the West London Schools Study chronic aircraft noise exposure was weakly associated with overall psychological morbidity and specifically hyperactivity measured by the Strengths and Difficulties Questionnaire.* As this was an isolated finding. not found in the earlier Schools Health and Environment Study, it needs further research to confirm or refute this finding. A recent Austrian study has found that exposure to road and rail traffic noise was associated with poorer classroom behaviour and poor self reported child mental health derived from the Kindl Quality of Life Scale." However, ambient noise was only associated with poorer mental health in children with low birth weight or pre-term birth and these conditions may have an effect independently from noise on mental health. These studies suggest that overall noise is probably not associated with serious disturbance of child mental health, however it may affect child stress responses and sense of well-being and there is a need for further research.

Physiological stress responses

There is evidence that children are not only susceptible to cognitive impairment in noisy environments but may also react physiologically to noise. Previous research has demonstrated a pattern of physiological and psychological stress responses associated with chronic noise exposure in children. Catecholamine (adrenaline and noradrenaline) secretion is commonly measured in noise studies as a physiological marke of chronic stress56.9 There is moderate evidence that chronic noise exposure affects blood pressure and catecholamine hormone secretion. Chronic high levels of noise exposure have been associated with: higher levels of systolic and diastolic blood pressure 15,6,41,42 raised catecholamine secretion.58 The effects on blood pressure11 and catecholamine secretion^{9,61} have not always been consistently demonstrated.

Summary

Table 1 below contains a summary of the strength of the effects of noise on child health. The categories of evidence have been classified into:

- 1) Sufficient evidence, that is consistent strong associations from high quality studies 2) Limited or weak evidence but it is possible there is an
- effect (e.g weak association in a few studies)
- 3) Inconclusive evidence where there are conflicting results. 4) No effect (that is negative association found in a few
- studies)
- 5) Inadequate evidence that is it has not been thoroughly tested if at all

Table 1 Strength of the evidence for effects of environmental noise on children

Health Outcome	Strength of Evidence
Annoyance	Sufficient
Cognitive performance	Sufficient
Motivation	Sufficient/Limited
Wellbeing/Perceived stress	Sufficient/Limited
Catecholamine secretion	Limited/Inconclusive
Hypertension	Limited (weak associations)
Psychiatric disorder	Inconclusive/No effect
Sleep disturbance	Inadequate/No effect
Birth weight	Inadequate
Immune effects	Inadequate

 Cognitive performance has been measured as: reading. memory, auditory discrimination, speech perception, academic performance and attention.

3. KEY ISSUES TO BE CONSIDERED

Three key issues need to be taken into consideration when making suggestions for future research. The research evidence outlined above leaves us with the

Possible Mechanisms of Noise Effects

critical question of how does one explain the link between chronic exposure to noise and these adverse effects on child cognition and health? The theoretical understanding of child noise effects is very limited. The 'cognitive coping strategies' is the major theoretical psychological model of environmental stress that has been applied to explain the effects of noise on child performance and health.12 Noise in the home or school environment is an environmental stressor that causes increased distraction, which may overburden developing cognitive systems. Children may adapt to noise interference during activities by filtering out the unwanted noise stimuli. This tuning out strategy may over-generalise to all situations when noise is not present, such that children tune out stimuli indiscriminately. Under some circumstances, these strategies may be detrimental and it is possible that the impairments in attention, auditory discrimination and/or speech perception may mediate the association between noise and child cognitive performance. Only four studies78,18,22 have actually tested the mediating role of a hypothesised factor. The results from these studies provide empirical evidence that the effects of noise on child reading are more likely to be mediated by psycholinguistic processes such as auditory discrimination or speech perception. However, this is yet to be confirmed because the most recently published results suggest that the poorer reading was not mediated by speech perception and that impaired recall was in part mediated by reading.29 There is evidence that noise related reading effects are not mediated by either annoyance' or sustained attentions or sound perception.10 Teacher frustration and communication difficulties could also be mechanism for cognitive and motivation effects. ¹ Under Helplessness has been proposed as a mechanism to account for the motivation effects. ¹⁰ The mechanism to account for the effects of noise exposure on children's blood pressure, endocrine disturbance and annospace is considered to the same stress mechanism proposed to account for the adult noise effects. ¹⁰

Dose response relationships

Without robust dose-response curves the current state of knowledge can only provide a suggestive evidence base for guidance on the noise threshold level before effects become manifest. In the absence of these data it is difficult to give precise figures on how many children are taught in schools with noise levels that may adversely affect their health or set limits for noise exposure levels. This question will be addressed in the RANCH project (Road traffic and aircraft noise exposure and children's cognition and health: exposureeffect relationships and combined effects) funded by the European Commission (www.ranchproject.org). One of the main aims of the RANCH study is to determine exposureeffect relationships in children between chronic exposure to noise and impaired cognitive function, health, noise annovance and sleep quality for aircraft, road traffic and combined sources. The RANCH study involves four epidemiological field studies on chronic noise exposure, including two smaller quasi-experimental psychological field studies on a limited sample of children, and two biomedical laboratory studies on acute noise exposure conducted within four countries across Europe. RANCH began in January 2001 and is planned to take three years to complete at the end of 2003.

Vulnerable Child Groups and Individual Differences

Although there are overall trends showing that chronic response to noise is associated with impaired cognition over a range of functions, there may be individual differences in these effects. Some children in the population may be more valuerable to noise effects than others. They' is limited evidence that children who have lover aptitude ⁶⁻¹⁰ or other difficulties such as learning difficulties for may be more valuerable to the harmful effects of noise on cognitive performance. There may also be individual differences according to age and gender.

4. SUMMARY AND CONCLUSIONS

To conclude, there is sufficient evidence to suggest that chronic noise experts affects child health and chronic noise experts. Affects child health and the performance. Since research results are consistent, it may be write to apply the precausionary principle of environmental providence of the properties of the proposition of the providence of the pr

reduce exposure and reduce the adverse health effects of noise on children.

There is a need to evaluate a) sound insulation programmes and by policies to reduce noise exposure in adventurelled large scale study to determine the impact of these programmes on a range of performance and health effects associated with child noise exposure. Future studies need to evaluate the protective and restoartive effects of accessibility to quiet zones (or options for protection of such quiet zones ic, natural areas, parks, exc.) on child health. Studies are required to provide a more precise insight into the mechanisms that underlie child noise effects. The identification of vulnerable subgroups within the child population should also be a research priority.

REFERENCES

- Evans, G.W., & Lepore, S.J. (1993). Nonauditory effects of noise on children. Children's Environment, 10, 31-51.
- Stansfeld, S.A., Haines, M.M., Brown, B. (2000) Noise and Health in the Urban Environment. Reviews on Environmental Health, 15(1-2), 43-82.
- Cohen, S., Evans, G.W., Krantz, D.S., & Stokols, D. (1980). Physiological, motivational and cognitive effects of aircraft noise on children: Moving from the laboratory to the field. American Psychologist, 35, 231-243.
- Cohen, S., Evans, G.W., Krantz, D.S., & Stokols, D. (1981). Aircraft noise and children: Longitudinal and cross-sectional evidence on adaptation to noise and the effectiveness of noise abatement. *Journal of Personality* and Social Psychology, 40, 331-345
- Evans, G. W., Hygge, S., & Bullinger, M. (1995). Chronic noise and psychological stress. *Psychological Science*, 6(6), 333-338.
- Evans, G.W., Bullinger, M., & Hygge, S. (1998). Chronic noise exposure and psychological response: A prospective study of children living under environmental stress. *Psychological Science*, 9, 75-77.
- Haines, M.M., Stansfeld, S.A., Job, R.F.S., Berglund, B, Head, J (2001a). Chronic aircraft noise exposure, stressresponses mental health and cognitive performance in school children. Psychological Medicine. 31, 265-277.
- Haines, M.M., Stansfeld, S.A., Job, R.F.S, Berglund, B., & Head, J (201b). A follow-up study of the effects of chronic aircraft noise exposure on child stress responses and cognition. *International Journal of Epidemiology*, 30, 830-845
- Haines, M.M., Stansfeld, S.A., Brentnall, S., Head, J., Berry, B., Jiggins, M., & Hygge, S. (2001c). West London Schools Study: Aircraft noise at school and child performance and health. *Psychological Medicine*, 31, 1385-1396.
- Evans, G.W., & Maxwell, L. (1997). Chronic noise exposure and reading deficits: The mediating effects of language acquisition. *Environment and Behavior*, 29(5), 638-656

- Morrell, S., Taylor, R., Carter, N., Joh, S., & Peploe, P. (1998). Cross-sectional relationship between blood pressure of school children and aircraft noise. In N. Carter, & R.F.S. Job (Eds.), Proceedings of the 7th International Conference on Noise as a Public Health Problem (Vol. 1, pp. 275-279). Sydney: Noise Effects '98 Pty Ltd.
- Cohen, S., Evans, G.W., Stokols, D., & Krantz, D.S. (1986). Behavior, health and environmental stress. New York: Plenum Press.
- Evans, G.W., Kielwer, W., & Martin, J. (1991). The role
 of the physical environment in the health and well-being
 of children. In H.E. Schroeder (Ed.), New Directions in
 health psychology assessment. Series in applied
 psychology: Social issues and questions (pp.127-157).
 Hemisphere Publishine Corn. NJ: New York.
- Hemarker, I., Boman, E., & Hygge, S. (1998). The effects of noise on memory. In Carter, N., & Job, R.F.S (Eds.), Proceedings of the 7th International Conference on Noise as a Public Health Problem (Vol. 1, pp. 353-356). Sydney: Noise Effects '98 Pty Ltd.
- 15. Hygge, S. (1994). Classroom experiments on the effects of aircraft, nod traffic, train and verbal noise presented at 664BA Leq, and of aircraft and road traffic presented at 55 dBA. Leq, on long term recall and recognition in children aged 12-14 years. In M. Vallet (Ed.), Noise as a Public Health problem: Proceedings of the Sixth International Congress (Vol. 2, pp. 531-538). Arcueil,
- France: INRETS.

 I (1998). Disassociative effects of traffic noise on implicit and explicit memory. Results from field and absoratory studies. In Carter, N., & Job, R.F.S. (Eds.), Proceedings of the 7th International Conference on Noise as a few Proceedings of the 7th International Conference on Noise as a few Effects 78 Pp. Ltd.
- Smith, A.P., & Broadbent, D.E (1992). Non-auditory
 effects of noise at work: a review of the literature. HSE
 Contract Research Report No 30, HMSO: London.
- Smith, A.P., & Jones, D.M. (1992). Noise and Performance. In A.P. Smith & D.M. Jones (Eds.), Handbook of Human Performance (Vol. 1, pp. 1 - 28). London: Academic Press.
- Smith, A.P (1989). A review of the effects of noise on human performance. Scandinavian Journal of Psychology, 30,185-206.
- Bronzaft, A.L. (1981). The effect of a noise abatement program on reading ability. *Journal of Environmental Psychology*, 1, 215-222.
- Bronzaft, A.L., & McCarthy, D.P. (1975). The effects of elevated train noise on reading ability. Environment and Behavior, 7, 517-527.
- Cohen, S., Glass, D.C., & Singer, J.E. (1973). Apartment noise, auditory discrimination, and reading ability in children. *Journal of Experimental Social Psychology*, 9, 407-422.
- Green, K.B., Pasternack, B.S., & Shore, R.E. (1982).
 Effects of aircraft noise on reading ability of school-age

- children. Archives of Environmental Health, 37, 24-31.
- Haines, M.M., Stansfeld, S.A., Head, J & Job, R.F.S. (2002) Multi-level modelling of the effects of aircraft noise on national standardised performance tests in primary schools around Heathrow Airport London. The Journal of Epidemiology and Community Health, 56, 139-144
- Lukas, J.S., DuPree, R.B., & Swing, J.W. (1981). Report of a study on the effects of freeway noise on academic achievement of elementary school children, and a recommendation for a criterion level for a school noise abatement program. Sacramento, CA: California Department of Health Services.
- Michelson, W. (1968). Ecological thought and its application to school functioning. In 14th Annual Eastern Research Institute of the Association for Supervision and Curriculum Development. New York.
- Maser, A.L., Sorensen, P.H., Kryter, K.D., & Lukas, J.S. (1978). Effects of intrusive sound on classroom behaviour: Data from a successful lawsuit. Paper presented at Western Psychological Association. San Francisco. California.
- Fenton, T.R., Alley, G.R., & Smith, K. (1974). Effects of white noise on short-term memory of learning disabled boys. Perceptual and Motor Skills. 39, 903-906.
- Hygge, S., Evans, G.W., Bullinger, M. (2002). A prospective study of some effects of aircraft noise on cognitive performance in school children. *Tsychological Science*, 13(5), 1-6.
- Meis, M., Hygge, S., Evans, G., Lercher, P., Bulinger, M., & Schick, A. (2000). The effects of chronic and acute noise on task performance of school children. In Proceedings of Inter-Noise 2000 (Vol 1., pp.347-352). Nice, France: Didier CASSEREAU.
- Muller, F., Pfeiffer, E., Jilg, M., Paulsen, R., & Ranft, U. (1998). Effects of acute and chronic traffic nose on attention and concentration of primary school children. In N. Carter, & R.E.S. Job (Eds.), Proceedings of the 7th International Conference on Noise as a Public Health Problem (Vol. 1, pp. 365-368). Sydney: Noise Effects '98 Pty Ltd.
- Hambrick-Dixon, P.J. (1986). Effects of experimentally imposed noise on task performance of black children attending day centres near elevated subway trains. Developmental Psychology, 22, 259-264.
 - Hambrick-Dixon, P.J. (1988). The effect of elevated subway train noise over time on black children's visual vigilance performance. *Journal of Environmental Psychology*, 8, 299-314.
- Heft, H. (1979). Background and focal environmental conditions of the home and attention in young children. *Journal of Applied Social Psychology*, 9, 47-69.
- Karsdorf, G., & Klappach, H. (1968). The influence of traffic noise on the health and performance of secondary school students in a large city. Zeitschrift für die Gesamte Hygiene, 14, 52-54.
- Kyzar, B.L. (1977). Noise pollution and schools: How much is too much? CEFP Journal, 4, 10-11.

- 37. Moch-Sibony, A. (1984). Study of the effects of noise on personality and certain psychomotor and intellectual aspects of children, after a prolonged exposure. Travail Humane, 47, 155-165.
- 38. Sanz, S.A., Garcia, A.M., & Garcia, A. (1993). Road traffic noise around schools: A risk for pupil's performance? International Archives of Environmental Health, 65(3), 205-207.
- 39. Fields J. (1992). Effect of personal and situational variables on noise annoyance: with special reference to implications for en route noise. Research report for Federal Aviation Administration Office of Environment and Energy, Washington, DC and NASA Langley Research Center, Hampton, VA.
- 40. Lercher, P., Evans, G.W., et al. (2002). Ambient neighbourhood noise and children's mental health. Occur Environ Med, 59, 380 - 386.
- 41. Evans, G.W., Lercher, P., Meis, M., Ising, H., & Kofler, W.W. (2001). Community noise exposure and stress in children. Journal of the Acoustical Society of America, 190 (3), 1023-1027.

- 42. Regecova, V., & Kellerova, E. (1995). Effects of urban noise pollution on blood pressure and heart rate in preschool children. Journal of Hypertension, 13(4), 405-
- 43. Babish, W. (2003). Stress hormones in the research of cardiovascular effects of noise. Noise & Health, 5(18), 1-
- 44. Johansson, C.R. (1983). Effects of low intensity, continuous, and intermittent noise on mental performance and writing pressure of children with different intelligence and personality characteristics. Ergonomics, 26, 275-288.
- 45. Glenn, L., Nerbonne, G., & Tolhurst, G. (1978). Environmental noise in a residential institution for mentally retarded persons. American Journal of Mental Deficiency, 82, 594-597.
- 46. Lasky, E., & Tobin, H. (1973). Linguistic and nonlinguistic competing message effects. Journal of Learning Disabilities, 6, 243-250.
- 47. Berglund, B., Lindvall, T., Schwela, D.H. (2000). Guidelines for Community Noise. Geneva: World Health Organisation

Multi-Channel Real-Time Analysis



ORCHESTRA - The Ultimate Multi Channel Compact Real-Time Data Acquisition Front End and Frequency Analyser from 01dB-Stell

- Data recording / Throughput to disk
- Frequency Analysis (FFT,1/n octave)
- Sound Intensity / Sound Power
- Structural Analysis
- Material Testing
- Psychoacoustics / Sound Quality
- Rotating Machine Analysis
- Predictive Maintenance
- Building Acoustics
- Firewire transfer rate: max. 26 Mbps 32 channels real time up to 20 kHz bandwidth
- Networked and distributed measurement up to
 - 192 channels by 8 units
- Up to 100 m between each measuring group





Tel: (02) 9680 8133 Fax: (02) 9680 8233 Email: info@acu-vib.com.au Website: www.acu-vib.com.au

22 - Vol. 31 April (2003) No. 1 Acoustics Australia

LONG-TERM ENVIRONMENTAL MONITORING AND NOISE SOURCE IDENTIFICATION

Robert Bullen Wilkinson Murray Pty Ltd 123 Willoughby Rd Crows Nest NSW 2065

Abstract: To control noise emission from any source, regulating bodies can adopt one of two strategies—physical controls specifying equipment types, silescents, buristics, etc. or performance-based controls specifying noise levels to be met at sensitive locations. The performance-based approach is generally preferred by both noise-makers (because it allows flexibility in designing noise controls) and flected communities (because it guarantees a noise level ottom). A major problem, however, is monitoring compliance confidently. The performance-based strategy generally requires accurate detection of the noise level due to a particular source, automatic monitoring of this evice over a long period (often mendato v. persa), and fan (performance protection of the noise level due to a particular source, automatic monitoring of this evice over a long period (often mendato v. persa), and fan (performance protection of the noise level due to a particular source, automatic monitoring of this describes some recent developments in this final, and demonstrates the capabilities of a large noise monitoring system with source-defection combilities.

1 INTRODUCTION

"Its ridiculous. Look at your meter — the BIRDS make more noise than my factory/road/mine/wind turbine." A very familiar comment which encapsulates one of the most difficult issues in the control of environmental noise.

There is, of course, nothing irrational about residents showing different levels of reaction to different noise sources (as the noise-maker above seems to imply). Nevertheless, it does present a problem for regulators. If limits for industrial and similar noise are set low enough to protect residents adequately, then almost invariably noise which meets or almost meets those limits will be very difficult to measure in the presence of other less annoying noises such as rustling leaves, distant traffic, lawn mowers and (yes) birds. Residents causally tell the two types of noise apart, but until recently acoustic measurement equipment has not generally been up to the task.

In Australia, noise limits for industrial and similar sources are becoming increasingly more stringent and more detailed, as evidenced by the NSW Government's recently-released Industrial Noise Policy [1]. As the theoretical criteria become more strict, monitoring of compliance with these criteria becomes more difficult.

This paper describes some current approaches to the control of environmental noise, concentrating on noise from industrial and similar sources where the problem of compliance monitoring tends to be most acute. In particular, recent developments in noise monitoring technology bring the goal of real-time monitoring of noise from a specified source closer to reality, and one example of the use of these techniques is described in detail.

2. NOISE CRITERIA AND COMPLIANCE MONITORING

Standards for the control of general environmental noise in Australia are summarised by Burgess and Macalipine [2]. These standards are generally invoked at the point of appropriat of a project, at which time the proponent is required to demonstrate that the level of noise due to the project will be within the criteria. In most States, the requirements are broadly similar to the "intrusiveness" and/or the "amenity" criteria in the NSV hudustrial Noise Policy:

 $L_{Ang,Point} \Leftarrow Rating Background Level + 5$ ("intrusiveness") and $L_{Ang,Point} \Leftarrow Acceptable Noise Level ("amenity")$

- where:

 Language represents noise emitted by the source under
 - the "Rating Background Level" is a measure of background noise in the absence of noise from the

consideration:

- source;

 Lamping represents noise due to all industrial sources (but
- excluding transportation and natural sources); and
 the "Acceptable Noise Level" is a fixed value depending on the type of area and time of day.

Once it has been accepted that noise levels due to the project can meet the relevant criteria, the consent authority will then set down binding conditions intended to guarantee that the criteria are met in practice. There are two general approaches to setting these conditions.

First, the authority may simply require that all noise control measures such as barriers, eilencers, etc. which were included in the proposal be installed. Under this approach, verification of compliance is very simple. It does, however, rely on (usually) theoretical calculations in the proponent's statement to ensure that these measures are adequate. The accuracy of such calculations is typically 4 5 fl8A [3], so this procedure is adequate where compliance issues are not critical and/or where conservative assumptions have been made in calculations. In critical cases however, residents often demand that the assumptions be confirmed by actual noise measurements. Plant operators also prefer measurement-based conditions, because it allows flexibility in cases where, for example, actual operations may be less noisy than predicted, or new noise control technology may become available after consent is granted.

Alternatively (or in addition), a consent authority may require a regime of noise monitoring designed to determine whether the criteria are being met. Once again, monitoring traditionally takes one of two forms.

- · Long-term unattended monitoring uses automatic data loggers, which are relatively inexpensive and easy to deploy. These may record only noise level index, or they may include methods for recording short sections of audio signal, to allow later identification of the most important noise source(s) by an operator. Some monitors can be interrogated remotely via a modem, and thereby for a semi-permanent system. Unless permanent power (mains or solar) is available their batteries need to be changed regularly. Aircraft noise monitors generally incorporate some form of event discrimination, based typically on rise time and duration, to assist in separating aircraft noise from other events. For other types of noise, such discrimination is much more difficult, so unless very large sections of audio signal are recorded, it is generally not possible to be sure that recorded noise actually emanates from the source of interest.
- Attended monitoring allows more positive source identification by an operator, although it may still not permit a confident measurement of the level of noise from a specific source, unless that source is dominant (over other noise sources) for at least short periods during the monitoring. This form of monitoring is necessarily shortterm, and hence may miss periods of high noise emission. It can also be quite expensive, particularly if multiple monitoring sits are involved.

Neither of the above forms of monitoring can necessarily provide an unambiguous answer as to whether or not noise from the source of interest exceeds a specified criterion. This explains the reluctance of consent authorities to rely solely monitoring as a tool for enforcement of noise conditions.

3. NOISE SOURCE IDENTIFICATION

Separating a complex signal into its independent, uncorrelated component sources is termed the "blind source separation" problem. It is in principle soluble, and considerable work has been performed recently on finding computationally efficient methods to perform this task.

For acoustic applications, techniques have been investigated which allow recovery of the complete time waveform of each source. Approaches which provide an unambiguous solution for spatially-separated sources, such as that described by Choi [4], generally require at least as many microphones as there are possible sources. Alternative

techniques such as that described by Pearlmutter and Parra [5] required only one microphone, but detect different composition of a sound (such as tonal and non-tonal components) rather ton of a sound (such as tonal and non-tonal components) rather to than different signaturally-separated sources. Both the techniques require "training" of the system to converge on an optimal source decomposition, and both involve comporting requirements which would preclude real-time use with current-technology systems. Nevertheless, they offer urent-technology systems. Nevertheless, they offer significant scope for future developments which would allow separation and actual "listening" to specific compositions sources, as well as measurement of properties such as the level and time-variation of the sizeals.

Another approach relies on detecting a "noise signature" for particular sources. Some progress has been made in identifying particular types of vehicle in a traffic stream [6,7]. Variations on these procedures involve simple filtering of a signal to remove a shown source such as insects, and detection of the noise signature from, for example, an aircraft in order to exclude this noise from monitoring results. These and similar systems however, depend on prior knowledge of the temporal and/or spectral characteristics of all sources to be detected or excluded, and assume that sources of interest will differ similar four from others in these characteristics.

A technique developed by the author [8] allows real-time detection of the direction of noise sources and assessment of the level of those sources, using a three-microphone array. The system requires prior knowledge of the direction of a source of interest, but this is generally known in environmental noise monitoring. Each measurement includes all noise in the specified range of directions, including any extraneous sources which happen to be in that direction. Nevertheless, and in real time, it offers the possibility of significantly improving in real time, it offers the possibility of significantly improving the specificity of unattended noise monitoring systems.

The following section describes the implementation of a large, permanent system for monitoring noise from an opencut coal mine. The system incorporates directional monitors, storing of audio signals, and the possibility of obtaining realtine audio and directional information from any monitor, as well as validation using traditional attended and unattended monitoring. It is believed to represent the current "state of the art" in environmental noise monitoring, and points toward future directions and nossibilities.

4. NOISE MONITORING AT MOUNT ARTHUR NORTH COAL MINE

Noise Requirements

The Mount Arthur North coal project is located south-west of Muswellbrook, NSW. It includes an open-cut coal mine producing up to 15Mt of run-of-mine coal per year, together with associated processing facilities and a rail loading point. There are isolated residences within approximately 2km of the mining areas, and relatively dense development within approximately 4km (Figure 1). There are also a number of other existing coal mines in the area which are audible at many of the residence societally affected by Mount Arthur North.



Figure 1 Location of Mount Arthur North mine and directional noise monitors



Figure 2 A directional noise monitor

The project received development approval in May 2001. As anticipated, environmental noise was a major issue during the assessment process. The relevant approval conditions are framed fundamentally in terms of compliance with criteria, rather than simply noise control measures to be carried out, although some specific measures are also required. The criteria are expressed as:

- an L_{toption} noise level not to be exceeded for more than 10% of monitoring periods in any season. This criterion applies to noise from the Mount Arthur North project alone; and
- a long-term L_{Anglesse} noise level (where "period" represents day, evening or night) not to be exceeded by the cumulative

noise from all industrial sources in the area. (The relevant sources are largely mines.)

A noise monitoring program designed to test compliance with these criteria was approved by the NSW EPA.

The Monitoring System

The Mount Arthur North noise monitoring system serves three functions:

- provision of data to demonstrate compliance with the above criteria, for inclusion in quarterly and annual reports;
- continuous updates of recorded noise levels over any selectable period, available on-line at any time, to provide "early warning" of possible problems; and
- a real-time display and listening function to provide operators with immediate feedback on current noise levels, allowing site operations to be altered to avoid potential exceedances of criteria.

The major part of the system consists of four directional noise monitors, installed at locations shown in Figure 1. Each monitor consists of three microphones located at a height of approximately 4.5m from the ground (Figure 2). The microphone outputs are connected to a computer located in a small shed adjacent to the monitor, which performs the following functions:

- detects the direction and level of noise sources once per second, based on pro:exx.ing of the three microphone signals;
- accumulates the Lor noise level arriving from each fivedegree increment of angle, and saves the accumulated levels every five minutes;
- accumulates non-directional statistical noise levels as for a standard unattended noise logger, and saves every five minutes;
- saves audio data in WAV-format files of any specified length, at specified time intervals and/or when the total noise exceeds a trigger level for a specified length of time;
 - on request, provides real-time streaming audio to another connected computer; and
 - performs an automatic test of the microphone functions once per day.

Each of the monitors is connected through an 8Mbps microwave link to the site's computer network. Two separate programs, which may run on any computer on the network, can interrogate the monitors.

First, a real-time inspection program can display the noise level and direction of sources being detected at any monitor, the total L_m noise level since the last logging interval and the L_m noise level from sources within a specificd range of angles. Figure 3 shows a typical display from this program. Simultaneously, audio signal from the selected monitor is fed to the computer's sound card. This allows an operator to listen noise at any monitor, while tracking both the noise level and the direction from which it is arriving. If a source is identified as being associated with the mine, and is creating



Figure 3 Typical real-time display showing noise level vs time (upper right), instantaneous sources detected (lower right) and cumulative noise level by five-degree segments (lower left)




Figure 4 Noise levels for a single day, showing total noise and noise from a specified range of angles. Wind-affected data are shaded.

unacceptably high noise levels, corrective action can be taken immediately.

Second, an automatic downloading program retrieves data from each monitor every five minutes, and updates a database of stored noise levels. This database contains a record of Lonoise levels from each of 72 five-degree angle increments from each monitor every five minutes, as well as statistical noise levels, calibration readings and other information Stored WAY fles are also downloaded, and may be compressed to MP3 or similar format and saved to disk. At present the database contains information from over a year's measurements. Information from meteorological measurement stations at each of the monitoring locations is stored in the same database, to allow exclusion of data affected by high wind or rain.

A third program generates reports from the database, oriented toward demonstrating compliance or otherwise with the mine's noise criteria. Figure 4 shows information from a particular day, while Figure 5 shows results over a two-week period.




Figure 5 Recorded noise levels over 14 days, showing the noise level from a specified range of directions which is exceeded for 10% of 15-minute time periods during the day, evening and night periods on each day

At the time of writing this report the monitoring system has been installed and running for over a year, during which time extensive testing and development has been carried out. Mine operations during that time have been larged construction-oriented. The effectiveness of the system in monitoring and controlling noise from full-scale mining operations will be tested over the first six months of 2003.

5. FUTURE DIRECTIONS

The Mount Arthur North noise monitoring system represents a complex, "high end" system designed to support performance-based noise conditions of approval in a large project where noise implications are critical. Identifications of the source of monitored noise is crucial to its function, and the use of directional monitors represents a large step foreign the source of monitored noise is crucial to its function, and the use of directional monitors represents a large step foreign monitoring the monitoring data into the sirks computer systems, to advantage of on-site distributed processing and information discussmentation.

Based on this experience, two future trends can be predicted. First, high end' systems will develop even more capabilities for automatic source detection. These would combine directionality with noise signature profiling, and eventually "blind source separation" programs to automatically recover the full audio signal of each indepent source. Wilkinson Murray is already undertaking some work on such combined systems.

Second, source-detection capabilities will become variable in less expensive "low-cmd" monitoring systems designed for short-term use. At present the major hurdle to this development is the power requirements of competent systems necessary for real-time data processing. While a standard noise logger can operate for several weeks like a shatdard processing the systems capable of complex number-cunching can only operate without mains power for less than a day. Nevertheless, where mains power is available, directional monitors have been used successfully in temper; installations. Recent advances in low-power computing may extend the possibilities for battery-powerd operation.

The advent of reliable noise monitoring systems with source-detection capability should give regulators and residents more confidence that the noise criteria specified in consent conditions can and will be met. It should also allow operators to demonstrate unambiguously that they are meeting their noise requirements. Both these developments represent a significant step forward in environmental noise control.

REFERENCES

- NSW Environment Protection Authority, New South Wales Industrial Noise Policy, Environment Protection Authority, Sydney (2000)
- M. Burgess and S. Macalpine, "Approaches to environmental noise policy in Australia", Acoustics Australia 24, 87-90 (1996)
- R. Tonin, "Validation of Environmental Noise Model (ENM Windows)", Acoustics Australia 25, 75-79 (1997)
- S. Choi, Y. Lyu, F. Berthommier, H. Glotin, and A. Cichocki, "Blind separation of delayed and superimposed acoustic sources: Learning algorithms and experimental study" Proc. Int. Conf. Speech Processing, 109-113 (1999)

- B. Pearlmutter and L. Parra, "Maximum likelihood blind source separation: A context-sensitive generalization of ICA" Advances in Neural Information Processing Systems 9, 13-619 (1997)
- C. Couvreura, V. Fontaineb, P. Gaunarda and C. G. Mubikangieya, "Automatic Classification of Environmental Noise Events by Hidden Markov Models", Applied Acoustics 54, 187-206 (1998)
- A. Y. Nooralahiyan, M. Dougherty, D. McKeown and H. R. Kirby, "A field trial of acoustic signature analysis for vehicle classification", *Transportation Research Part C*, 5, 165-177 (1997)
- R. Bullen, "A system for automatically detecting the direction of noise sources", Proceedings of Australian Acoustical Society Conference, 2001, B.5.5 1/7–7/7 (2001)



YOUR ACOUSTIC DESIGNS

Our job starts where your job ends

At Alliance, we are dedicated to making

your acoustical designs work for your clients:

We provide the products and services to meet all of your design regularments.

Experience counts

20 years in the business of building retrofit and seven years of he leading contractor to the Sydney Aircraft Noise insulation Project, offers you the experience and expertise to take your acoustic solutions to successful completion. Among our clients are:

Vodatone

Sydney Aircraft Noise Insulation Project
 NSW Roads and Traffic Authority
 Warringah Shire Council

ALLIANCE CONSTRUCTIONS

136 Marrickville Road, Marrickville 2204 Phone 02 9550 2144 Fax 02 9550 6101.

Email: Info@allanceconstructions.com Web: http://www.allanceconstructions.com/



Note: Contributions published in "Acoustics Forum" are aimed at promoting 0350335ion. The views expressed are not necessarily those of the Editors of Acoustics Australia or of the Australian Acoustical Society. Contributions are flow from 100 to neer-reviewed.

AUSTRALIAN ENVIRONMENTAL NOISE ISSUES

Each of the State Environmental Agencies was invited to provide a short report on recent activities in relation to noise policies and emerging issues.

ACT

Sergei de Bray

The ACT government finalized the Motor Sports Noise Environment Protection Policy late 2002. The policy was developed under the Environment Protection Act 1997 (the ACt) to balance the need to provide adequate protection to neighbouring residents from noise with the rights of motor sports enthusiasts to participate in their sport. A number of motor sports venues exist in the ACT that impact to varying objects on nearly residents and it is not economically practicable to relocate existing venues in the foresceable future. Having been through a relatively long gestale future. Having been through a relatively long gestale relationship and the policy also reflects the need to balance the social, political and environmental aspects in particular 'catchements' affected by motor sport noise.

power includes several instancts or namega acrossnoise impacts including limiting the level of noise, number of events per year, the time when events can take place and spread of events during the year. The policy facilitates the flow of various types of motor sport noise information between Environment ACT (as the regulator), motor sport enthusiasts and those affected by motor sports noise. As well as encouraging better scheduling of noisy motor sport events at regularly used venues, prior notification allows affected residents to better tolan their home activities.

A key challenge in the development of the policy has been the incorporation of an event credit system with a feedback loop for the purpose of limiting the total noise load emanating from particular venues each year. Some motor sport organisations have an allocation of event credits that enable them to generate noise exceeding a set limit at a compliance location. For example, one event credit allows an additional 5 dB(A) over the limit on a day and at the maximum end of the scale, four credits allow up to 20 dB(A) over the limit. It should be noted where noise is below the limit the amount of motor sport is not restricted by the Act. With the system having its fair share of complications, regular meetings were convened to assist stakeholders learn from each other to achieve continued improvements implementing the trial policy. The policy will be reviewed within three years to ensure adequate noise management is occurring at the more contentious venues.

A policy for Outdoor Concert Noise preceded the motor sports noise policy and similar concepts were used. The policy also includes an event credit system as a mechanism to ensure a balance between community expectations and the protection of environmental noise standards.

Policies on environmental noise may be found via

NEW SOUTH WALES

Chris Beasley

The New South Wales EPA shares responsibility for enforcing noise control regulations with local government, the NSW Police and the Waterways Authority, During 2002 we have concentrated on implementing the Government's Environmental Criteria for Road Traffic Noise and NSW Industrial Noise Policy, continuing development of a policy on rail noise; and providing support for the work of local councils in noise control.

As part of our support for councils, we developed the draft Noise Management Guide for Local Government. This guide outlines the legislative framework, field procedures and management strategies for avoiding, minimising and regulating the noise problems commonly encountered by council officers. Selected councils with experience in managing a wide range of noise control issues reviewed the draft in June 2002. We expect to consult all councils before finalising the guide.

In December 2001, we distributed a video called Managing Rural Noise to all rural councils. This video examines a range of noise problems commonly experienced by council officers in rural areas.

The EPA also assisted the Roads and Traffic Authority (RTA) to develop its Environmental Noise Management Manual, which outlines how to implement the road traffic noise policy. During the year, we participated in enforcement operations with the RTA and NSW Police to reduce excessive noise from vehicle engines and sound systems.

The EPA continued its development of a policy to manage noise from the NSW vial network. The policy will provide detailed guidance for assessing and controlling the impact of rail noise. During the year we contacted more than 70 stakeholders from the rail industry, government, councils and environment groups to identify rail noise issues. We also reviewed over 130 technical and policy-related papers to identify world best practice for managine railway noise.

On the national front we contributed to the National Road Transport Commission's review of the Australian Osta. Rules for motor vehicle noise. Mechanisms for dealing with noise from the brakes of heavy vehicles were also reviews. We were promoted a more effective and practical solution for use PA was also a member of a steering commistee, commissioned by the Commonwealth organisation of Erfeath, to research effects of environmental noise on public health. The report has not we thoen released.

In 2003 we will strengthen noise control by completing a rail noise policy and a guide on neighbourhood noise, and initiating a policy on construction noise. Policies on environmental noise may be found via http://www.epa.nsw.gov.au

SOUTH AUSTRALIA

Jason Turner

The Environment Protection (Noise) Policy (draft Noise EPP) will replace the two current Environment Protection Policies (EPPs) relating to noise in South Australia, the Environment Protection (Industrial Noise) Policy 1996, and the Environment Protection (Maschine Noise) Policy 1996, This new EPP will provide a up to date response to 1904, This new EPP will provide a up to date response to 1904, local government, planners, authorised officers and residential portion of the community in securing of compliance with the Environment Protection Act 1996 (EP Act), A 3-month public consultation period commences at the end of March 2003.

Darfi guidelines on Audible Bird Scaring Devices are to be released for public comment in conjunction with the draft noise EPP. Managing orehards and vineyards, bird populations, and efforts to scare birds from sensitive production; while not unreasonably impacting upon the specific guidelines are required for audible bird scaring devices to recognise the unique noise generating characteristics of these devices and the adverse impacts these devices to recognise the unique noise generating characteristics of these devices and the adverse impacts these devices can have on the community.

Guidelines on Wind Farms Environmental Noise aim to help developers, planning and enforcement authorities, other government agencies and the broader community assess environmental noise impacts from wind farms.

During 2003, the EPA will be undertaking a number of new projects which will include guidelines for Music Noise, Rural Noise and Rail Noise.

Policies on environmental noise may be found via www.environment.sa.gov.au/epa

TASMANIA

Bill Wilson Initial legislative control of environmental noise sources was established under the Environment Protection Act 1973 and the associated Environment Projection (Noise) Regulations 1977. The 1973 Act was replaced by a package of planning and resource management legislation in 1993 and 1994. The 1977 regulations are still in force but are currently under review. This review is coupled to the development of an Environmental Protection Policy (Noise). The following legislation is in force: The Land Use Planning and Appeals Act 1993; The Environmental Management and Pollution Control Act 1994, The Dog Control Act 2000; and the Environment Protection (Noise) Regulations 1977 which provide maximum dB(A) levels for certain types of machinery such as off-road vehicles, heat pumps and chainsaws, permissible distances and hours of operation

The Tasmanian Government is currently developing an Environment Protection Policy on Noise in response to the need to improve protection of the acoustic environment. The policy will further the objectives of the Resource Management and Planning System, in particular the objectives of the Environmental Management and Pollution Control Act 1994. A Draft Policy has been released for public comment and it is expected that the assessment will be completed by the end of 2003.

This draft policy includes noise emission standards for industry, transport and neighbourhood noise sources and standards for noise sensitive developments such as residences, schools and hospitals. It defines a range of acoustic environmental quality objectives that should, ideally, not be exceeded at specified receptor types. They are not intended to be used directly by regulatory authorities as noise limits for activities or sources. Achievement of the acoustic environmental quality objectives is a long-term goal for all situations, and the objectives serve as an indicator for judging the effectiveness of this policy and other noise control instruments. Planning authorities should take the objectives into account when making planning decisions. The acoustic environmental quality objectives and noise emission standards are based on the most sensitive receptor in the area under consideration and are not dependent on land use zoning.

Current information on ambient noise levels in Tasmania is limited and further analysis and reporting is required to appropriately understand and manage noise. The Tasmanian acoustic environment is not well studied and further research is required.

Directions for management of the acoustic environment include: finalising the Environment Protection Policy (Noise); establishing a program of monitoring of the acoustic environment to support better identification of objectives; and updating monitoring and recording systems to permit preparer sharing of noise data among agencies.

Policies on environmental noise may be found via www.dpiwe.tas.gov.au

WESTERN AUSTRALIA

John Macpherson

Environmental noise legislation in Western Australia is primarily administered by the Department of Environmental Protection (DEP) under provisions of the Environmental Protection Act 1986. The Environmental Protection (Noise) Regulations 1997 provide the main regulatory instrument for noise under the Act

The DEP noise section has three permanent specialist staff, all within its Environmental Regulation Division. The main tasks of the group fall into four areas Policy development — noise regulation amendment, transport noise policy, etc; Environmental Inspact assessment — provision of advice to the Environmental Protection Authority (EPA) on noise impacts of new proposals, including town planning proposals involving rezoning of land, Support — training, authorisation and technical support for the local governmental Health Officers (EHO's), DEP Inspectors and police who deal with day-to-day noise issues around the Stute; Regulation — preparing approvals and exemptions and advice on appeals.

from 2001/2002 indicated that noise from barking dogs was the most common source of complaints, accounting for over 40% of the total of over 10,000 complaints. Noise from barking dogs is dealt with by local government rangers under the Dog Act 1975, which is currently undergoing a major review. Of the non-canine noise sources, radios and sterons, were the most common, followed by alarms and sterons, construction noise, power tools/workshops, caged birds, musical instruments and airconditioners. The DPB produced a brochure for airconditioner installers, in a bid to achieve greater compliance at the time of installation.

The local government noise complaints survey results

The noise regulations have been in force for 5 years. They regulate noise emitted from premises and received at tented from premises, by means of assigned noise levels based on the land use zoning. Special provisions are included for agricular noise, blasting, construction noise, specified equipment on noise, blasting, construction noise, specified equipment on community activities, outdoor events, and an approvals process for persons who believe they cannot reasonably and practicably comply with the assigned levels. A 2-year review of the regulations in 1999 found that, while the regulations

were working quite well, some amendments were needed. The issues currently under review include local government essential services such as garbage collection; motor sports; entertainment precincts and priority venues; and the assigned levels for noise received on industrial memises.

In 2002 the WA Planning Commission (WAPC) released a draft Statement of Planning Policy with regard to aircraft noise for land use planning around Perth Airport and a final version is expected to be released this year.

Read and rall transportation noise has for several years been the subject of a working group project under the WAPC's Infrastructure Coordinating Committee, aiming to develop a whole-flowerment policy to deal mainly thin ever infrastructure proposals and land use planning adjacentical consultant to review other policies, recommend a policy framework and evaluate the framework under various transport scenarios, the working group is about to commence drafting a policy document for wider discussion.

Policies on environmental noise may be found via www.epa.wa.gov.au



AAS EDUCATIONAL GRANT

Australian Acoustical Society Education Grant is to promote research and in Acoustics in Australia.

Grant of up to \$5000 can be for

- (a) scholarship(s)
- (c) equipment for educational purposes (c
- (b) funding of research projects
 - (d) other worthwhile use

Submissions due by 30 June 2003

To: General Secretary PO Box 903, CASTLEMAINE VIC 3450 watkinsd@castlemaine.net



30 - Vol. 31 April (2003) No. 1 Acoustics Australia

THE 'A' FREQUENCY WEIGHTING

Ken Scannell

Noise and Sound Services.

Spectrum House, 1 Elegans Avenue, St Ives NSW 2075

1. INTRODUCTION

The 'A' frequency weighting is used extensively in many acoustical noise measurements. Although almost exclusively used, it is often misunderstood or incorrectly defined even by the commonly stated in glossaries, even in official documents or textbooks on acoustics or noise, as "a scale that simulates the response of the human ear" or similar erroneous nonsense.

2. ORIGINS OF THE A-WEIGHTING CURVE

The human hearing system is not as sensitive to all sounds if they vary in pitch or frequency. Generally, the low frequency bass tones (i.e. 50 to 250 Hz) sound slightly quieter than the tones in the mid-audio frequency range (i.e. 1 to 4 kHz). Experiments were carried out by Harvey Fletcher [1] at the Bell Telephone Laboratories in New York, in the early 1930s to determine how loud tones of different frequencies sounded subjectively. A series of curves on a graph were drawn from these experimental results. These become flatter in frequency with higher sound pressure levels and are known as equal loudness contours. From these contours, three curves known as A. B. and C frequency weightings were developed for use in sound level meters. These frequency weightings were specified in an American Standard for sound level meters in 1936 [2]. The 'A' frequency weighting is shown in Figure 1, this approximately follows the inverted Fletcher and Munson 40-phon curve (± 3 dB). The 40-phon curve is based on the subjectively reported equal loudness magnitudes at various frequencies relative to 40 dB at 1 kHz.




Figure 1. The 'A' Weighted frequency filter relative to 0 dB at 1 kHz.

The symbol for the 'A' frequency weighted sound pressure level, measured in decibels is 'La' [3] although the common abbreviation is dBA or dB(A). Either of the two abbreviations could be used but the symbol is preferred as this places the 'A' with the level and not with the decibel, which incorrectly implies there are different types of decibels.

3. LIMITATIONS OF 'A' WEIGHTING

Due to its simplicity and convenience, the 'A' frequency weighting has become popular and it is an often-used frequency weighting for many different noise sources. It is used for all types of noise assessments from occupational noise, building acoustics, loudness assessments and noise annoyance assessments.

The World Health Organization (WHO) [4] has recognised that the 'A frequency weighting is an overall value which may simulate neither the spectral selectivity of human hearing nor is non-linear relation to sound intensity. Quite wrong and totally misleading statements in glossaries are commonly given for the 'A frequency weighting such as 'The 'A' frequency weighting adjust the noise level to the subjective response of the human ear' or reference is made to Aweighted decibels', which, of course do not custs and should be expressed as 'A' frequency weighted sound levels in

Fletcher and Munson derived the original equal loudness curves using only eleven observers who listened to pure tones through headphones. In their paper Fletcher and Munson (1933) stated "...it would be necessary to increase the size of the group if values more representative of the average normal ear were desired".

The equal loudness contours were re-determined under more stringent conditions in 1955 using ninety subjects. The re-determined equal loudness contour curves are similar to the original curves on first impressions but can vary by up to 11 dB in the low frequency (e.g. 100 Hz) range.

Even if the 'A' frequency weighting could be used as a good universal predictor of loudness it is not a good predictor of noise annoyance, particularly for sounds which differ from those which are medium level, broadband mid-audio frequency, and have constant temporal characteristics.

It is often stated that the 'A' frequency weighting follows the 40-phon equal loudness contour. The confusion comes from the fact that there are two sets of equal loudness contours – one from Fletcher and Munson and another from Robinson and Dadson (1956) [5]. The 'A' weighting frequency filter is close to the Fletcher and Musson 40-phon curve but varies by up to 8 dB at low frequencies from the 'more representative' Robisson and Dadson 40-phon curve, This is a significant difference as it represents close to a 50% change in the perception of subjective loudness. The two 40-phon curves, at the low frequency end of the spectrum are compared to the 'A' frequency weighting in Figure 2.




Figure 2. The 'A' Frequency Weighting and the Equal Loudness Contours from Fletcher and Munson and Robinson and Dadson.

Many noise sources in the environment are low frequency. When assessing these noise sources the 'A' weighting frequency filter can be regarded as a high-pass filter with a cut-off frequency (10 dB down point) at about 250 Hz. Hence, where a noise source is dominated by low frequency, the use of the 'A' frequency weighting gives a poor indication of outdomess and an absymal indication of noise annoyance.

Annoyance is multi-dimensional, in fact, at low sound pressure levels the character of the noise (e.g. temporal structure and frequency content) can become, by far, the dominant factor in the annoyance perception. This was clearly shown in research carried out by Scannell [6] where subjects to compared a low frequency repetitive impalse noise to stopist noise for both loudness and annoyance. Here a character correction of up to 15 dB was found to be required where audible sounds were at a very low sound pressure level but were uppleasant in character.

Scannell found that for annoyance, any penalty added to the objective measurement for a source with unpleasant character must be level dependant with a higher penalty for lower sound pressure levels. The fact that character is more important than the sound pressure level can be realised by considering the simple case of a 'dripping tap' noise when trying to sleep.

The 'A' frequency weighting should be used for occupational noise assessments (except peak noise assessments) because there are 'known' relationships between the statistical risks of hearing damage and the overall long term 'A' frequency weighted noise exposure level [7].

The 'A' frequency weighting has, unfortunately, never been changed from the 1936 American Standard even though it was based on results where Fletcher and Munson indicated that they were not necessarily representative of the average normal ear. This was later proved to be the case by Robinson and Dadson. Hence the 'A' frequency weighting is not even a rough approximation (i.e. about 50% error) to the response of the human ear at 40-phon.

4. SUMMARY AND CONCLUSIONS

The 'A' frequency weighting is not a scale, it cannot be used to establish a human dose response relationship' and it does not simulate the response of the human ear. The 'A-weighting' should always be described in a glosary as the 'A' frequency weighting to distinguish it from a time weighting. The 'A' frequency weighting to distinguish it from a time weighting. The 'A' frequency weighting must be used for occupational time and the same sassessments but should be utilized with extreme care when an indication of Joulness or noise amongare is remuried.

A possible improved description of the 'A' frequency weighing is: the 'A' frequency weighting is used as a rudimentary approximation to the subjective human perception of Jouhness at low sound pressure levels. There is a honor relationship between the statistical risk of occupational hearing damage and the A' frequency weighted exposure to the activity of the statistical risk of the property of the statistical risk of proceedings and the A' frequency weighted exposure to when the statistical risk of the s

REFERENCES

Procedures (1997).

- H. Fletcher and W.A. Munson, "Loudness: it's definition, measurement and calculation", J. Acoust. Soc. Am. 5, 82-105 (1933).
- American Standard ASA Z24.2. American National Standard for Sound Level Meters (1936).
- Australian Standard, Acoustics Description and Measurement of Environmental Noise Part 1: General
- B. Berglund, T. Lindvall & D. H. Schwela (Eds) Guidelines for Community Noise World Health Organisation, Geneva, http://www.who.int/peh/noise/guidelines2.html (2002.)
- D. W. Robinson, & R. S. Dadson, "A re-determination of the equal-loudness relations for pure tones", *Brit. J. Appl. Phys.* 7, 166-181 (1956).
- K. Scannell, "Human response to a low frequency, repetitive impulse noise", J. Low Freq. Noise and Vibr. 8(4), 122-129 (1989).
- Australian/New Zealand Standard 'Occupational noise management' Part 4: Auditory assessment, AS/NZS 1269.4 (1998).



Book Reviews

Meantone is Beautiful

Reinhart Frosch

Peter Lang AG, Berne, Switzerland 2002, 254 pp. ISBN 3-906769-92-5 (soft cover), Distributor DA Information Services, 648 Whitehorse Rd, Mitcham 3132, Australia, tel 03 9210 7777, fax 03 9210 7788, Price A\$100.85 or www.peterlang.net

Because sustained-tone instruments have overtones that are exact harmonics of the fundamental, several musical notes played together produce a "beautiful" sound if their fundamental frequencies are in the ratio of small integers. Thus the ratio for an octave is 2:1, for a perfect fifth 3:2, a fourth 4:3, a major third 5:4, a minor third 6:5, and so on. Unfortunately basic mathematics defeats us if we want to tune the black notes on a keyboard as well as the white notes so that we can play in a variety of keys. Suppose we go for perfect fifths and octaves, then the cycle of fifths C,G,D, ... ultimately appears to get us back to C with all twelve notes tuned, but there is no way in which a sequence of factors (3/2)12 can equal 7 octaves or 27. If it did, then 312 would have to equal 219, but this is impossible since the first is an odd number and the second an even number. Added to this, the major and minor thirds come out wrong by a factor 81/80 or about a fifth of a semitone. The modern solution of equal temperament closes the "cycle of fifths" by flattening each of them by about 0.1% or 1/60 of a semitone, which is hardly noticeable, but this leaves the thirds very little changed and still sounding a bit rough.

The puzzle of finding an optimal solution to this tuning problem has occupied musicians for several hundred years. The most successful tunings were those called "meantone" in which most of the fifths were flattened several times more than in equal temperament so that the thirds were now in tune again. The best of these tunings worked extremely well for keys up to three sharps or three flats and gave beautifully concordant sounding major and minor chords except for just one, usually involving G-sharp or A-flat. which contained the accumulated errors. While such tunings fell out of favour during the nineteenth and twentieth centuries, and were replaced by equal temperament, they are now making a comeback in instruments as diverse as organs, harpsichords, and electronic synthesisers.

This book, subtitled "Studies on Tunings of Musical Instruments", is based on an earlier German edition, which in turn was based upon a lecture series given at the Swiss Federal Institute of Technology. The English version is replete with numerous numerical examples and exercises (with answers) explores in detail many possible "diatonic", "chromatic" and "meantone" tunings and temperaments and their relation to standard equal temperament. As one may guess from title, meantone wins the beauty contest, and some psycho-physical reasons are given for this

While one can learn a let by reading usidely, through the book, it is really designed for more careful study with a pencil and page et a hand, and the large number of numerical tables and examples in the text does not make things easy for the causal readow how might prefer just to be told about general principles. The maths is not at all demanding, just involving simple arithmetic of powers and railox, and does have deal advantage that you will really understand the advantage that you will really understand the I knowld he ago often tupon which to base a course for musicology students, if such course exist.

The purpose of precise tunings is, as the title proclaims, to make the music sound "beautiful". It is therefore a pity that the book is not accompanied with a CD giving examples. For those having access to an appropriate Korg or Yamaha synthesiser, bowever, details are given of the various just and meantone tunings built into those instruments.

Neville Fletcher
Neville Fletcher is a Visiting Fellow in the
Research School of Physical Sciences and
Engineering of the Australian National
University. He has written widely on many

aspects of musical acoustics. Acoustics of Long Spaces

Jian Kang

Thomas Telford Publishing, London 2002. 251 pp. ISBN 0 7277 30134 (hard cover). 152 pp. ISBN 0 7277 30134 (hard cover). 484 Whitehorse Rd, Mitcham 3132, Australia, tel 30 3210 7777, fax 03 9210 7788, Price A\$175.67 or www.t-telford.co.uk.

This is a comprehensive study of what initially appears to be a narrow topic minifally papears to be a narrow topic minifally papears to be a narrow topic applications. Long spaces, in fact covers a wide range of or a papication studies, and a papication studies, and a papication studies, and a studies, and a studies, and a studies a sound of the studies of the st

conventional assumption of a diffuse sound field does not apply because of the extreme dimensions

The first third of the book deals with basic acoustic theories and modelling techniques and the development of acoustic theories for long spaces. The second third comprises design guidance for long enclosures and urban streets and in particular public address systems. The final sections of the book are described as case studies. The detailed findings from a wide range of acoustic treatments on models of a railway station and a railway tunnel are presented. Comparative analysis is detailed from speech intelligibility tests in a long space and in a conventional room. One interesting outcome from this was a difference in speech intelligibility for English, Cantonese and Mandarin with the latter requiring a higher Speech Transmission Index (STI).

While this book goes into considerable detail it is easy to read and very well illustrated. At the end of each chapter is a summary which provides the key outcomes. The book would be of value to acousticians and other professionals involved with the design and construction of long spaces. It is certainly a worthwhile addition to a library. Marion Burges.

Marion Burgess is a Research Officer in the Acoustics and Vibration Unit of UNSW at ADFA, Canberra. She has a wide experience of many aspects of acoustics.

Dictionary of Noise Pollution and Acoustics Terminology

David Bruce Eager

University of Technology Sydney, 2003, 87 pp. ISBN 1-86365 707 X (soft cover). Distributor Co-operative Bookshops throughout Australia. Price A\$12.95

This dictionary is based on a Dictionary of Acoustice, Noise and Vibration published by Eager in 1997 and reviewed in Acoustice and Australia 25(3) that year. Eager had noted during his studies the difficulties in finding one comprehensive source of explanations of the terms he came across, and this publication meets that need for today's students. Putting together a dictionary is active as the congrutulation of the congrutuation of the publication meets that need for today's students. Putting together a dictionary is a partial active and the publication of the congrutuation of the publication of the congrutuation of the publication of the publication

The change in the title better reflects the content of the dictionary as it is focussed on terms related to environmental and occupational noise and deals in only a minor way with the terms associated with

architectural and building acoustics and vibration. One feature that will be appreciated by those just getting started is and with few mathematical symbols and that the explanations are in simple English and with few mathematical symbols and Decineary discloses only a few things that could have been better expressed, and it is interesting to skip part the usual terms with which we have become familiar to the constinct of the started of the started of the many of the readers know (or need to knowly many of the readers know (or need to knowly many of the readers know (or need to knowly many of the readers know (or need to knowly months) are as at and of a review of

The new content of the dictionary comprises substantially terms used for environmental notice and the considerable emphasis on SNW terminology, e.g. Protection of the Darwinsonner An ENW 1997 is included but Darwinsonner An ENW 1997 is included but starting the content of the

This dictionary is certainly a worthwhile purchase for students in the areas of environmental noise, occupational noise and engine TITI noise control and would also be a useful quick reference for workers in these

fields.

[Saphe is phase in the cepstrum domain and Incudectomy is the surgical removal of the incus, or anvil, bone.]

Neville Fletcher and Marion Burgess

Neville Fletcher and Marion Burgess are editors of Acoustics Australia and so read many documents from a range of areas of acoustics.



New Members

Member: Christopher Field (NSW)
Tracey Gowen (NSW)
Richard Haydon (NSW)

Darren Liu (Vic)

Associate: John Channon (NSW) John Hunter (NSW)

Graham Wilcox (NSW)

Graduate: Mark Novakovic (NSW)

New Producto

RION

Vibration Measurement New to the range of vibration measurement

equimment from Rion are the VA-20 an machinery fault facker and the VA-52 decise and to use of the VA-52 decise and to use of the VA-52 and VA-52 and the VA-52 decise are used to measure are used to measure are used to measure are used to measure the VA-52 decise and the VA-52 decise are used to measure the VA-52 decise are the VA-52 decise are the VA-52 decise and VA-52 decise are the VA-52 decise and VA-52 decise are the VA-52

While these new additions to the Rion range fill particular niche needs, other vibration meters such as the VM-63A and VM-82 continue to fill more general needs. The VA-111 vibration analyser is also now 2.20 labels in VA-11C configuration to provide a machine condition mominering system. This complements the VA-11 and VA-11K vibration analysers.

Further information: Acoustic Research Laboratories. Tel 02 9484 0800, www.acousticresearch.com.au.

BRUEL & KJAER Sound Level Meter Exchange

we are preases, to announce that for a limited period you call part-exchange your old sound level meter including microphone & calibrator for a new state-of-the-art, real-time noise analyzer and calibrator from Breile & Kjerr. Trade in a calibrator & your old Sound Level Meter for a favourable discount when you purchase your new, state-of-the-art Bruel & Kjaer hand-held, Sound Level Meter.

Measuring Room Acoustics Brüel & Kiær is the sole worldwide

distributor of DIRAC, an acoustics measurement software tool, developed by Acoustics Engineering. DIRAC Room Acoustics Software Type 7841 is used for measuring a wide range of room acoustical parameters. Based on the measurement and analysis of impulse responses, DIRAC supports a variety of measurement configurations.

For accurate measurements according to the ISO 3382 standard, you can use the internally generated MLS (maximum-length sequence) or sweep signals through a loudspeaker sound source. Survey measurements are

easily carried out using a small impulsive sound source, such as a balan joint of even a balloon. Speech measurements can be carried out in compliance with the IEC 60268-16 standard, for male and female voices, through an artificial mouthdirectional loudspeaker sound source or through direct imjection into a sound system, taking into account the impact of hackermund most.

Endevco Accelerometer

The new Model 65HT-10, triaxial, Hightemperature ISOTRON® Accelerometer uses the latest technology in hightemperature components and processes. The unit's microelectronic circuits are designed specifically for continuous operation at an extended temperature up to +175°C (347°F). Welded in a 10mm cube of titanium, the unit weighs 5 grams. Model 65HT-10 is shockproof, overload protected and has excellent amplitude and phase frequency responses, making it ideal for structural and component testing in automotive test cells. environmental test chambers, and general laboratory applications. The reduced size of this accelerometer enables the test engineer or technician to measure the accelerations of three orthogonal axes of vibration simultaneously on lightweight structures.

Model 65HT-10 provides a high-resolution, low-impedance output. Its dynamic range is 500g. High-temperature cable assemblies are supplied as a standard accessory. Interface to the accelerometer is via a hermetically sealed 4-pin connector.

Noise Calculation Software

ENPro³⁰ is a PC-based software package for the easy modelling, precise prediction, and cost-effective simulation and design of indoor and outdoor environmental noise. It is 180 9613 complant and its advanced 3D graphic user-interface tools allow you to quickly model complex noise environments such as directional noise sources, multisloped barriers and cylindrical towers.

It can provide cross-sectional and Ja Visualisation of a noise map in a goographical area to show noise population as goographical area to show noise population. ENPro can also quickly calculate future cocaratio by identify noise profileres. ENPro can also quickly calculate future scenario. "Securatio comparison" and "source runk" maps instutively inform you how to effectively reduce noise in both existing multi-source areas and future land development.

For further information please contact your local Brüel & Kjær (MEC); representative.

KINGDOM

Mobilyzer-II Analyser

MOBILYZER-II is a new, superbly engineered, highly sensitive dynamic signal analyser for FFT analysis and applications in vibration and acoustic analysis. incorporates a new architecture and application of the very successful Sigma Delta A to D Conversion technique to achieve a dynamic range, typically better than 120 dB for either a 40 KHz or 80 KHz band width across 8 to 32 channels depending on the configuration and with a spectral resolution of from 3200 to 25600 lines.

The physical design of the analyser includes a processor case which houses 4 DSP processing modules and a Pentium computer module complete with hard disk. Each of the DSP modules provides 8 input channels (BNC connectors), two wave form output channels (1 BNC & 1 SMB) and two Tachometer input channels (SMB). The SMB (small mini bayonet) connectors are a novel though not new introduction to the vibration and acoustic industry. Fitted with a carrying handle the unit is a very comfortably portable 8 to 32 channel instrument and can be daisy chained in almost unlimited numbers providing in practical terms, an unlimited expansion of the channel count. The DSP processor case connects to a normal Notebook or Desktop computer which runs the application software under all current variations of Microsoft Windows operating system, via 10/100 Ethernet cable through the onboard Pentium computer.

Abacus Analyser

ABACUS - the first DSPcentric signal analysis engine provides precise real time measurements and the ability to create over a thousand channel systems for both noise and vibration analysis. Finally, a single platform that runs all applications through a simple user interface.

ABACUS builds on the new 32 channel Mobilyzer-II and provides the same accessingly low noise floor. Under some circumstances in the low frequency range, it is possible to configure Mobilyzer-II and ABACUS with a noise floor (Dynamic Range) of better than 150 dB down. ABACUS can be configured nominally up to 1024 channels or more, with separate DSP units inter linked by 100/1000 Ethernet communication and synchronisation.

These new analysers are based on 24 bit processors and will have a very wide appeal for all sorts of Sound and Vibration analyses especially when there is a need to extract sounds or vibrations with very tiny variations or fluctuations or between two noise sources which are widely different in magnitude. The range of instruments provides not only an excellent dynamic range (and other specs) simultaneously for the full bandwidth of 40 KHz, but they also provide high channelcount with synchronized sampling, built-in recording to an onboard hard disk and a comprehensive analysis suite. Information: Kingdom Ptv Ltd

ACU-VIB ORCHESTRA Data Acquisition

on 02 9975 3272

Orchestra consists of one or several modular multichannel hardware units and dBFA software suite dedicated to real time data recording and frequency analysis. It is a configurable modular system with separate independent modules. Three kinds of modules can be implemented together:

Interface module allowing connection to PC through Firewire interface (IEEE 1394) Input modules for 4 transducers with direct conditioning and 16 or 24 bits A/D

conversion. Function module adding features like output module for signal out or generator

One Interface unit can manage up to 24 channels and different input modules are available for direct voltage/ICP: Transducers, Microphones, Charge accelerometers, Thermocouple, Strain gage, Tacho sensors etc. Multichannel real-time analysis can be done while recording to a PC Hard Disk. Network and distributed measurements can be performed with several Orchestra systems.

Information ACU-VIB Electronics Tel: 02 9680 8133, info@acu-vib.com.au,

www.acu-vib.com.au MSC

Actran Vibro Acoustic Software

MSC.Actran is acoustics and vibro-acoustics software currently under a common technological umbrella provided by the finite and infinite element method. Actran provides a rich library of elements, materials, boundary conditions solution schemes and solvers Actran is used to solve challenging acoustics, vibro-acoustics and aero-acoustics problems. Actran has many capabilities including prediction of the sound radiated by complex sound sources and the propagation of sound in ducts, modelling of enclosed sound fields, calculation of the sound transmission through simple or composite partitions. Actran combines all features found in other computational acoustics software programs but offers a wealth of unique features. It is both internally consistent and easy to connect, combine or compare with other major CAE tools. It offers a unique solver for quickly calculating the frequency response function of a damped or undamped system over a large frequency range with an arbitrary frequency resolution. Actran is directly and seamlessly integrated with two major finite element pre- and postprocessing software tools: MSC.Patran and IDEAS Master Series.

Information MSC.Software Australia, Tel02 9260 2222. Fax 02 9260 2299. chris.dandre@mscsoftware.com.au www.mscsoftware.com.au

Letter

Acoustic Tests a Waste of Time and Money or a Valuable Investment?

Some companies manufacturing acoustic products have independent acoustic tests carried out. Is this a valuable investment or are these companies wasting time and money? I pose this question because Pyrotek/Soundguard has undertaken many such tests yet we have a number of competitors who tell acoustic consultants that their product is the same as Pyrotek's without any acoustic tests to support this statement. What could the consultant do?

The consultant could accept this but go no further

The consultant could accept this and then specify the competitor's product. The consultant could have specified Pyrotek's products but accept our

competitors' product when it is installed and sign off on it to say it complies. The consultant could accept this and publish opinions that our competitor's product is the

equivalent of Pyrotek's.

On what information could consultants make a decision or publish an opinion? If our competitors' products are the same then should they not have to prove it with an independent test? Should we stop investing in testing to prove our products and just say our product complies or is the same as competitors? If this is so then a valuable technical resource for acoustic consultants would dry up as manufacturers invest their resources into other areas. This would then put at risk reputations and businesses. Litigation could result if the end user does not get what was specified and what was paid for. Do acoustic consultants want tested

proven products specified for projects? Or is Philip Cadwallen, Sales Manager Pyrotek

price the only consideration?

Meeting Reports

Wespac8 Conference

The Wespac8 Conference, held in Melbourne, 7 to 9 April 9, 2003 has been most successful, with an attendance of over 250 from 22 countries. This was in spite of the difficulties of the timing with respect to International events like the war in Iraq and the concerns about the spread of SARS which led to around 40 last minute withdrawals. An indicator that WESPAC is truly an international event is that the range of countries of the participants extended well beyond the Western Pacific region.

After the three plenary speakers on the first morning there were five parallel sessions for the three days of the conference. Included in these sessions were 6 distinguished papers and 10 keynote presentations each 40 minutes plus over 200 invited and contributed papers each of 20 minutes. It can be said that the papers covered the full range of topics in acoustics including environmental, architectural, psychological, speech, underwater, instrumentation, ultrasonics, sound quality etc. The high standard of the papers and the presentations was a feature of the conference commented on by many of the participants. The full papers are included on the proceedings CD which is available for purchase from the Australian Acoustical Society at

www.acoustics.asn.au The conference program provided plenty of opportunities for viewing of the technical exhibition, discussion with colleagues and eating - the catering for the tea breaks and lunches was a well appreciated aspect of the conference. The evening function of a visit to experience a country Australian BBO was included in the registration and a great social event on the first night. The conference dinner was held at the venue on the Tuesday with yet more wonderful food complemented by the wonderful musical performance of the Australian Girls Choir. During this dinner the presentations of the elevation to the grade of Fellow for Marion Burgess, Joseph Lai and Stephen Samuels and of the Inauguraul Excellence in Acoustics award, sponsored by CSR Bradford Insulation, to the Musical Acoustics group at the University of NSW (details below) were made.

The success of the conference resulted from the achievement of an ideal balance between the technical content in the formal sessions and the opportunities for informal discussions during the social events. The success is due to the sterling work over the long time of preparation by Conference Chairman Charles Don who was ably assisted by the AAS General Secretary David Watkins and the local organizing committee. The superb preparation by this core team and their spouses (in particular Sheena Don and Carolyn Watkins who, in addition to all the other support manned the registration desk for the duration of the conference) meant that the conference itself went smoothly and was enjoyed by all the participants. At the closing ceremony the challenge to organise Wenac9 in Seoul in 2006 was handed over to the Acoustical Society of Korea.

NSW

Noise from Railway Rollingstock

On 19 February 2003 approximately 45 attended a NSW Divisional Meeting on noise source identification and noise control of railway rollingstock presented by Ross Emslie of Sinclair Knight Merz at National Acoustic Laboratories in Chatswood.

Measurement methods described included sound intensity to discriminate between various noise sources on the locomotive and sound pressure measurements with specific elements (such as the exhaust) isolated with simple building materials. Once the significant noise sources have been identified, noise control methods can be applied to these items including:

- · A reactive muffler on the loco exhaust;
- · Lined intake plenum and absorptive discharge louvers on the dynamic brake fans:
 - · Absorptive side panel on the radiator fan; · Damping and absorptive lining on the
- engine cab; · A lined plenum on the TM blower:
- · Intake and discharge mufflers on the compressor.
- Ross said that a major limitation to be aware of was the Rail Infrastructure Corporation (RIC) requirement that all noise mitigation measures must remain within an identified 'envelope' surrounding the locomotive. Based on the above treatments, noise reductions of approximately 8 dB(A) have been realised at a distance of 15 m from the locomotive. A large amount of locomotive noise emissions is due to structure-borne noise from the locomotive body and attempts

to address this include isolating the body

from the mounted engine via isolation mounts. Ross briefly discussed some detailed analysis techniques for determining the effectiveness of the isolation, such as mobility tests. Questions related to the amount of further noise reduction that may be achievable and the effectiveness of some of the more abstract measurement techniques (such as the interesting "sound box" technique).

Chris Schulten

Victoria ISIS Demonstration

At the first meeting of the Victorian Division on Mar 5, George Lazenka and David Cohney from Airplan described and demonstrated Interactive Sound Information System (ISIS). This System was originally designed to simulate various types and level of aircraft noise and now can simulate the noise in a residential street, from very fast and other trains, or from large or small flows of road traffic, etc. Because the demonstration sounds are recorded in stereo their playback can simulate movement of the sound source and can be calibrated to suit each listening location or room. This System also allows for the realistic simulation of numerous noise-reducing devices and effects and a visual display to illustrate what is being heard.

Louis Fouvy

Future Meetings

ACQUISTICS 2004

The AAS Annual Conference, Acoustics 2004, will be held on Oueensland's Gold Coast, November 3rd to 5th. The conference will provide a forum for the presentation of a wide range of papers on all aspects of funda-

mental and applied Acoustics and Vibrations. Papers from all areas of acoustics are welcomed. Submitted papers will be peer reviewed, where requested, under the coordination of a scientific advisory panel. A series of workshops will focus on aspects of transportation noise.

The conference will be held at the five star Gold Coast International Hotel in the heart of Surfers Paradise and is just 30km from Coolangatta Airport and 90km from Brisbane Airport. The Gold Coast area offers a diverse range of accommodation options that should suit all styles and budgets.

Information: aas2004@acran.com.au, www.acoustics.asn.au

News Items

EU Noise Directive

The Noise Directive has now been published in the Official Journal of the EC. It is dated 15 February 2003, which means that it will have to be transposed into law by the European countries by 15 February 2006. The text can be found at http://europea.cu..int/eurks/en/dat/2003/_042/_04220030215 en00380044_ndf

VIPAC Acquires ADI Facility

Vipue Engineers and Scientis Lid (Vipue) recently amounted the acquisition recently amounted the acquisition the ADI Environmental Test Facility (ETP) at 84 Mary NSW, a leading provider of a range of environmental, mechanical test and engineering services. The St Marys ETF complements the test capabilities of Vipue St Webburne laboratories. The St Marys ETF will continue under the stewardship of John Duffett, former ADI St Marys Test and Evaluation Manager, and Feer Matthews, Vipue's Syberby Operations Manager. The facility will continue, with the same staff, to provide quality services with which clients of the provide quality services with which clients.

For more information on the ADI Acquisition, contact Peter Matthews on peterm@vipac.com.au or John Duffet on johnd@vipac.com.au

QLD Occupational Noise law changed

Now laws for measuring peak sound pressure associated with coupentsional noise campaigness of the comparison of the campaigness of the campaigness

INCE Membership Offer

INCEUSA has established a special first year bonus to encourage individuals to become new Members or Associates. The fee will only be USS40, less than half regular annual fee. The supplement applicable to non US residents for air mail of the journal will be reduced to not) USS15. The details and the application forms are available on www.fineuss.ore.

ISMA 2002 Proceedings Available

The Department of Mechanical Engineering of the Katholike Universiteit Leuven in Belgium organised ISMA2002 from Segentheri Ichi Ill 18th 2002. It was the 27th edition in a series of two-yearly subtransional Conferences on Noise and Vibration Engineering. The technical International Conferences on Noise and Vibration Engineering. The technical Conference of the Noise and Vibration Engineering. The technical Conference of the Noise and Vibration Engineering. The technical Conference of the Noise American Conference on the Isma Conference on the Isma Conference on the Isma Website from htm://www.wims.case.be/ubblication.

Aviation Noise Discussion Groups

The Acoustics Group of Wyle Laboratories, Inc. is hosting several e-mail/online discussion groups focused on the many aspects of aviation noise. The goal of the discussion groups is to provolc the aviation community an 2852-60-use resource and a system for sharing useful informatics, consultanties, consultanties, consultanties, consultanties, consultanties, consultanties, proportionated to the consultantial consultanti

There are currently two separate discussion groups - (1) "Aviation-Noise-Issues," a list focused on the general needs, policies, and studies that relate to aviation noise and, (2) "Sound-insulation-Issues," a list focused on sharing information focused on planning and implementing sound insulation programs. Participants can opt to receive individual messages as they are posted or they can receive a daily or periodic digest in a single message as the interval they select the revessage at the interval they select.

It addition to the two discussion groups, Wyle currently hosts two additional "announcement" mailing lists "Aviation-Noise-Issues-Announcement* and "International-Aviation-Noise-Announcement." These lists are intended for professionals in the aviation community who only want to receive occasional mailings and stay informed on current issues and trends in the field of aviation noise. Note that these lists are "announcement only" lists - they don't provide a mechanism for members to get involved in online or e-mail discussions. "Aviation-Noise-Issues-Announcement" is intended to focus on the particular issues related to U.S. airports, while "International-Aviation-Noise-Announcement," focuses on the needs, policies, and requirements of non US, airports.

To signup go to www.wyleacoustics.com and follow the links to Noise Bulletins -Newsletters - Discussion Groups.

Excellence in Acoustics Award

The winner of the inaugural Excellence in Acoustics Award was announced at Wesnac8 in Melbourne by Neville Taylor, State Manager for the sponsor CSR Bradford Insulation. The award aims to foster and reward excellence in acoustics and entries are judged on demonstrated innovation from within any field of acoustics. Two finalists were selected from the first round of submissions. The judging panel of representatives from the Australian Acoustical Society and CSR Bradford Insulation were presented with a massive challenge to select the winner. "Both projects were of extremely high quality and it was a difficult decision to make." Guy McGrath. Group Marketing Manager, CSR Bradford Insulation said "The winning project exhibited a very high standard of overall excellence and clearly demonstrated innovation and creativity in acoustics. It also has a breadth of future applications".

First prize was awarded to the Music Acoustics Group from the School of Physics at the University of New South Wales for their project 'Flute Acoustics: New Understanding And New Tools For Musicians'. This project led from the discovery of a novel technique for the measurement of acoustic transfer functions with high accuracy, broad dynamic range and high speed. An expert system to rank all possible notes on the flute, according to their degree of difficulty. A flexible 'musician friendly' web rervice was then developed to provide easier, better ways of playing difficult passiges and chords. This has achieved great success already, with constant hits from both local and international musicians.

Accepting the major price of a plaque and \$2,500 Joe Wolfe announced that the money would be used to create a one-off vacation ashubataship to assist a final yare honour standout in research forther six-time degree. The plaque is of clear acrylic contemporary design, with a fortest angled side and the AAS logo engraved on the back. Joe axid that it would be mounted in a prominent position in the Group's working area.

CSR Bradford Insulation has advised that it will continue to support an award for Excellence in Acoustics and the application details will soon be available from www.acoustics.asn.au.



TTM has just been appointed Australian Distributor of Pulsar Sound Measuring Equipment (& Associated software)







www.ttmgroup.com.au

For information please visit our web site or call us

Brisbane Sydney Melbourne (07) 33279500 (02) 96763000 (03) 98732711

NOISE CONTROL AUSTRALIA PTY. LTD.

Committed to Excellence in
Design, Manufacture & Installation of
Acoustic Enclosures, Acoustic Doors,
Acoustic Louvres & Attenuators

SUPPLIERS OF EQUIPMENT FOR:
ROJECT: Rhodes Corporate Park

PROJECT: CLIENT: CONSULTANT:

Haden Engineering Acoustic Logic

70 TENNYSON ROAD MORTLAKE NSW 2137

> Tel: 9743 2421 Fax: 9743 2959

A Sustaining Member of the Australian Acoustical Society


Achieve the ultimate with Brüel & Kjær service

Brüel & Kjær offers faster and better service than any other lab in Australia - at very competitive prices!

For more information on how your business can save on repairs and calibration costs ...



Call Brüel & Kjær's Service Centre today on 02 9889 8888



SERVICE AND CALIBRATION

Brüel & Kjær 🖦

HEAD OFFICE, SERVICE AND CALIBRATION CENTRE Subs 2, 6-10 Talavera Road * PO Box 349 * North Ryde * NSW 2113 Telephone 02 9898 9888 * 02 9889 8866 e-mail: bi-@spectris.com.au * www.blav.com.au

Diary ...

2003

18-23 May, CAIRNS

21st ARRB and 11th REAAA Conference Transport - our highway to a sustainable finus:

http://www.arrb.com.su/conf21 19 - 21 May, NAPLES (Forestries 2003)

(Euronoise 2003).
(Euronoise 2003).
DETEC, University of Naples Federico II, P. le Tecchio
80, 80125 Nazeli, Italy. Fax +10 81 239 0364.

http://www.euronoide.2003.it 16 - 8 June, CADIZ

ACOUSTICS 2003
Thir International Conference on Modelling and Experimental Measurements in Acoustics http://www.wessex.ac.uk/conferences/2003/acoustics/03/indexhaml_rgreen@wessex.ac.uk/

18-20 June, BRISBANE

2003 National Environment Conference Environmental Engineering Sos iety (IEAust)

Environmental Engineering Society (IEAu aww.cesq.com.au, dgaudie@id uust.org.au E3-25 June, CLEVELAND

74575

NoiseCon 03.

INCE Business Office, Iowa St ate University, 212

Marston Hall, Ames, IA 50011 2153, USA, Fax +1

515294 3528, warse incrusa org, ho@inot.org

The AAS is a member society of the

Federation of Scientific and Technological

Societies (FASTS). The following items are

extracted from the March Newsletter which

can be accessed from the www.FASTS.org.

The President, Chris Fell and Executive

Director, Toss Gascoigne met with Minister

Ian Macfarlane to discuss the FASTS'

proposal to establish 100 postdoc positions

in industry. Australian industry has been

very slow to invest in R&D, and an incentive

program similar to that offered by the

government of Singapore might demonstrate

the value of research to industry. FASTS'

proposal is for the Government to support

the employment in private industry of new

PhD graduates over the first two years of

their employment. After the two years, the

company would be free to offer continuing

employment to the graduates. FASTS

discussed the idea with people from industry

and that helped tighten up aspects of the

proposal. The meeting with Industry

Minister Ian Macfarlane was encouraging.

He showed healthy scepticism about the

henefits of our proposal but he could see the

benefits of breaking down the cultural

29 June --- 3 July, ROTTERDAM 8th ICBE?4 Congress - Noise as a public health problem www.icbe;1.00g

7-10 July, STOCKHOLM ICSV 10 Fax:+46 8 661 91 25, icav@congrex.se

www.congrex.com/icsv10

14-16 July, SOUTHAMF(ON)

8th In Cons'Recens' Advances in Structural Dynas nics

8th ir Cotti Recent Advances in Structural Dehttp://www.isvr.soton.ac.uk/sd2003/ 24-27 August, KOREA

Internoise 2013

Flax +82 276; 4946, www.internoise2003.com, internoise2003@covanpett.ct.kr

-4 September, GENEVA Eurospeech 2003.

SyMPORG SA, Avenue Krieg 7, 1208 Geneva, Switzerland, Fax: +41 22 839 8485, http://www.symporg/eurospo.sch2003

7-10 September , PARIS Word Congress on Offrasonics

http://www.sfa.asso.fr/went/1903

23 - 25 September, SENLI

2nd Int Symp on Fun Noise.
CETIAT, B.P. 2042, 69603 Villeurhanne codex, Fran ve,
Fax: +33 4 72 44 49 99, http://www.fannoise2003.org

5-8 October, HONOLULU, 2003 IEEE Int Ultrasonics Symposium. W. D. O'Brien, Jr., Bioscousics Research Laboratory, University of Illinois, Urbana, IL 61801-2991, Fact. +1

217.244 0105, http://www.iere-uffc.org barriers between research and industry, and encouraging industry to make use of research to improve existing products and

research to improve existing products and create new ones. It may result in changes to existing support programs or the creation of a new program. But an important component in the arguments we put to the Minister was the fact that FASTS had sought the views of people in industry. Professor Snow Barlow has been elected

Proisiden-ledet of FASTS. He will join the Executive immediately, and begin his twoyear term as President in November 2003. Associate Professor John O'Connor of the University of Newcastle is the other new member of the FASTS Executive. He was

concerning of resocution is not clear to the concept of the control of the cont

2004

31 March - 3 April, NARA ISMA2004 Int Symp On Musical Acoustics

http://www2.crl.go.jp/jt/a132/ISMA2004/

24 - 27 September, PRAGUE

18th International Congress on Acoustics (ICA2004). http://ica2004.or.jp

03 - 07 August, EVANSTON 8th Int Conf of Music Perception and Cognition.

School of Music, Northwestern University, Evanstor, IL 60201, USA, http://www.icmpc.org/conferences.htm

Inter-Noise 2004.

I-INCE, Herrick Laboratories, Purdue University, West
Lafayette, IN, U.S.A, Fax: +1 765 494 0787, www.i-

inco.org 3-8 November, GOLD COAST Acoustics 2004

AAS Annual Conference PO Box 760, Spring Hill, QLD 4004, AUSTRALIA, aas 2004@acran.com.me. www.acoustics.asn.me

WWW Listing
The ICA meetings Calendar is available on http://www.icacommission.org/calendar.html

wealth. It's about finding solutions to problems and creating new industries and new jobs. Every new industry created in Australia this century will have a basis in science and technology. Every environmental problem we have in Australia - water, global warming, rampant weeds, salinity - has a solution that begins with science."

TOP TEN ISSUES: FASTS

- Australia needs a plan for science and technology?
- Boost funding for university science
- Enhance industry meet half the cost of employing new PhD graduates
 Bring on "backing Australia's ability"
- 5. Universities to pursue individual
- excellence in teaching and research

 6. Encourage industry to be inventive give
 tax breaks for research,
- 7. Scientists in parliament 8. Equal HECS for science and
- mathematics teachers
- 9. Venture capital for new industries
- Implementing national research priorities.

AUSTRALIAN ACOUSTICAL SOCIETY ENQUIRIES

NATIONAL MATTERS

- Notification of change of address
 Payment of annual subscription
- Proceedings of annual conferences
 General Secretary
 AAS— Professional Centre of Australia
- Private Bag 1, Darlinghurst 2010 TeVFax (03) 5470 6381 email: watkinsd@castlemaine.net www.acxistlics.asn.au

SOCIETY SUBSCRIPTION RATES

Fellow	ar	d	١	٨	H	n	þ	e	r										\$103.4
Associ	ate	12	ır	d	ı	ŝ	ı	b	u	r	k	ı	٢						\$82.50
Retired	١.																		.\$34.10
Studer	n.																		\$23.19

DIVISIONAL MATTERS
Enquiries regarding membership
and sustaining membership
should be directed to the
appropriate State Division
Secretary

AAS - NSW Division Professional Centre of Australia Private Bag 1, DARI INGHURST 2010

Private Bag 1, DARLINGHURST 2010 Sec: Ken Scannell Tel (02) 9449 6499 Fax (02) 9402 5849 scannell@rivernet.com.au

AAS - Queensland Division PO Box 760 Spring Hill Qld 4004 Sec: Rebecca Donovan

Sec: Rebecca Donovan Tel: (07) 3367 3131 Fax: (07) 3367 3121 rebecca@ronrumble.com.au

AAS - SA Division C/-Department of Mech Eng University of Adelaide SOUTH AUSTRALIA 5005 Sec: Simon Hill Tet: (08) 8303 5469 Fax: (08) 8303 4367 simon, hill@mecheng.

adelaide.edu.au

AAS - Victoria Division
PO Box 417
Collins St. West

PO MELBOURNE 8007 Sec: Elizabeth Lindqvist Tel (03) 9925 2144 Fax (03) 9925 5290 elindqvist.gharding@ projecty.com.au

AAS—WA Division
PO Box 1090
WEST PERTH 6872
Sec: Mr J Macpherson
Tel (08) 9222 7119
Tex (08) 9222 7157
john_mapherson@environ.gov.au

ACOUSTICS AUSTRALIA INFORMATION

GENERAL BUSINESS Advertising Subscriptions

Mrs Leigh Wallbank PO Box 579, CRONULLA 2230 Tel (02) 9528 4362 Fax (02) 9523 9637 wallbank@zipworld.com.au

ARTICLES & REPORTS NEWS, BOOK REVIEWS NEW PRODUCTS

The Editor
Acoustics Australia
Acoustics & Vibration Unit, ADFA
CANBERRA ACT 2600
Tel (02) 6268 8241
Fax (02) 6268 8276
email: acoust-aust@adfa.edu.au

PRINTING, ARTWORK Scott Williams 16 Cronulla Plaza CRONULLA 2230

CRONULLA 2230
Tel (02) 9523 5954 Fax (02) 9523 9637
email: print@cronullaprint.com.au

SUBSCRIPTION RATES Aust Overseas A \$ 60.50 A\$ 70

1 year A\$ 60.50 A\$ 70 2 year A\$ 104.50 A\$ 125 3 year A\$ 148.50 A\$ 125 A ustralian rates include G\$T. Overseas subscriptions go by airmail Discounted for new subscriptions 20% Discount for extra cooles

Agents rates are discounted

ADVERTISING BATES

B&W Non-members Sus Mem 1/1 Page \$638.00 \$572.00 1/2 Page 412.50 374 00 310 00 286 00 1/3 Page 1/4 Page 269.50 242.00 \$115.50 per colour Spot colour: Prepared insert: \$346.50° (additional postage may apply) Column rate: \$20.90 per cm (1/3 n 5.5cm width)

All rates include GST
* Conditions may apply
Discounted rates for 3 consecutive ads in advance

Special rates available for 4-colour printing
All enquiries to: Mrs Leigh Wallbank
Tel (02) 9528 4362 Fax (02) 9523 9637
wallbank@zijnworld.com.au

INDEX VOI 21 No 1

ACOUSTICS AUSTRALIA ADVERTISER INDEX - VOL 31 No 1		
Acoustic Research Laboratories 10	Davidson	Peace
ACU-VIB Electronics22	ETMC Inside back cover	Rintoul10
Alliance Constructions	Kingdom Inside front cover	RTA Technology
ASK Consulting	Matrix16	Soundguard9
Bruel & Kjaer 38, back cover	Noise Control Australia	TMM Equipment

NORSONIC

Real time frequency analysis as well as statistical analysis, you have it all in hand.

Nor-118 Sound Level Meter

Nor-121 Environmental Noise Analyser



G.R.A.S.

Sound and Vibration

- · Condenser microphones
- Outdoor microphone systems
- · Intensity probes and calibrators
- · New series of Hydrophones and associated preamplifiers

ETMC Technologies

619 Darling Street ROZELLE NSW 2039

Tel: (02) 9555 1225 Fax: (02) 9810 4022 Web: www.etmc.com.au

Trade In For A New Model



To us, our 60th anniversary symbolises not only 60 years of experience and knowledge, but also 60 years of constant development and innovation.We'd like to celebrate this with you by making you a very special Trade-In offer

- · For a limited period you can Trade-in your old sound level meter (including instruments from other manufacturers) and calibrator for a new state-of-theart, real-time Sound analyzer and calibrator from Brüel & Kiær.
- · For example, the recently released 2260 Observer Sound Level Analyser offers unrivalled performance and value. Combine this with our Trade-In offer and owning the world's leading SLA has never been easier or more affordable.

YOUR OLD SOUND LEVEL METER IS WORTH MORE THAN YOU IMAGINE!

For more information please check out www.bksv.com.au. Or call 02 9889 8888 your local sales representative for full details or an obligation free demonstration.



HEADQUARTERS: DK-2850 Namum - Dennink - Telephone: +85 4580 0500 Fax: +65 4550 1405 - www.blav.com - informacys.com

STRALIA: Suite 2 - 6-10 Talavera Rd - North Ryde - NSW - 2112 ophor - ech 8889 8888 - Fax (02) 9889 8866 - http://www.biss.co alt.b/@specyls.com.au (+61); 9889-8888 - Austria (+43) 1 865 74 00 + 8/Azill (+55) 11 5188-8166

Australy (+611) 1889-1888 - Austria (+21) 1863 7400 + Brazil (+531) 15188 - 8166 Canada + 1515-686-2225 - China (+605) 1609 20996 (+606) Applied (+602) 26702 1100 Fishard + 25803 - 755-990 - France (+731) (+930) 7100 - Germany (+40) 42171 870 Hong Kong (+457) 2589 5489 4889 (+740) 42171 870 1007 100 - Germany (+40) 42171 870 - Hong Kong (+457) 2589 5489 (+606) 1307700 570 - France (+731) 1007700 - S87 (+73) (0257) 8005 - Japan (+831) 13779 887 - Republic of Kones (+832) 2473 7005 Sechetica (+731) 1315 55 9200 - Resump (+471) 677 1155 * Polland (+482) 575 * Polland (+482 Ortugal (+351)214711453 - Singapore (+65) 3774512 - Slovuk Republic (+421) 254430701 pain (+44)41474 - Sweden (+46) 8449 8600 Switzmard (+41) 1880 7035 an (+886) 22 713 9301 - United Kingdom (+44) 14 38 739 800 - USA (+1) 800 332 2040

Prepare For The New Sound Level Meter Standard IEC61672

Brüel & Kjær -

