# The Bulletin

OF THE AUSTRALIAN ACOUSTICAL Society

Volume 8, Number 2, August 1980



### COUNCIL OF THE SOCIETY

R.A. Piesse (President), A.B. Lawrence (Vice President), D.A. Gray (General Secretary), D.C. Gibson (Treasurer), R.W. Boyce, M.A. Burgess, M.J. McCudden, G.A.B. Riley, T. Vass, D.H. Woolford (Councillors)

### Registrar

### G.E. Harding

Standing Committee on Membership

P. Dubout. (Chairman)

### Bulletin Editorial Committee 1980

R.J. Law (Editor), G.E. Harding (Business Manager), J.L. Davy, D.C. Gibson, E.J. Koop, J.A. Lambert (Members).

### DIVISIONAL COMMITTEES

### New South Wales

M.A. Burgess (Chairman), E.T. Weston (Vice Chairman), G.W. Patterson (Secretary), M. Kateifides (Treasurer & Registrar), G.B. Gore, P. Kotulski, A.B. Lawrence, K. Mott, R.A. Piesse, J.A. Whitlock (Members).

### South Australia

R.W. Boyce (Chairman), M.A.G. Pryce (Vice Chairman), D.H. Woolford (Secretary), P.R. Gardner (Treasurer), D.A. Bies, A.D. Jones, J.D. Kendrick, M.A.P. Lane, D.J. Patterson, M. Zockel (Members).

### Victoria

K.R. Cook (Chairman), G. Chenco (Vice Chairman), W.J. Kirkhope (Secretary), R.W. McLeod (Treasurer & Registrar), G.A. Barnes, G.V. Coles, C.L. Fouvy, D.A. Gray, L. Koss, G.A.B. Riley (Members).

### Western Australia

M.J. McCudden (Chairman), B.M. Johnstone (Vice Chairman), I.H. Bailey (Secretary), J. Spillman (Treasurer & Registrar), V. Alder, D. Carruthers, N. Gabriels, P. Gunn, F.R. Jamieson, T. Vass (Members).

### Addresses for Correspondence

Correspondence to the Society on National matters should be addressed to:

The General Secretary, Australian Acoustical Society, Science Centre, 35 Clarence Street, Sydney, N.S.W., 2000.

Correspondence to the Society on regional matters should be addressed to the appropriate Division Secretary as set out below:

N.S.W. Division (includes Queensland & A.C.T.): Mr. G. Patterson, C/ Science Centre, 35-43 A. Division University of the second seco

### Address for Correspondence to The Bulletin

Mr. R.J. Law, c/o 240 Victoria Parade, East Melbourne, Victoria, 3002.

The Bulletin is available to non-members for an annual subscription of \$15.00 (Australian). Address orders to the Editor. Advertising information may be obtained from Mr. J. Lambert (03) 651 4312

# THE BULLETIN OF THE AUSTRALIAN ACOUSTICAL SOCIETY

Volume 8, Number 2, August 1980

CONTENTS

From The President	2
Sustaining Members	3
Tenth International Congress on Acoustics	4
News & Notes	11
"The Time Distribution of Impulse Noises in an Enclosure" by Robert Bullen & Fergus Fricke	16
Gossip	20
Letters	22
Technical Notes	24
Division Reports	28
"Basic Combustion Noise Research: Theories, Experiments and Scaling Laws" by S.L. Hall	29

 Articles may be reproduced in full by other publications provided that exact reference is quoted.

- Responsibility for the contents of articles and papers rests upon the authors and not the Australian Acoustical Society.
- The Bulletin is published by the Australian Acoustical Society, Science Centre, 35-43 Clarence St., Sydney, NSW, 2000.

# FROM THE PRESIDENT

At the time of writing this the ICA is still imminent and preparations are proceeding splendity. The Executive Committee has worked very hard in recent weeks and a highly successful conference is expected in spite of some falling off in attendances from countries such as the UK and USA, who normally strongly support this Congress.

Recently there have been some interesting developments initiated by our National Academy of Science. The 32 National Committees of the Academy who have previously been mainly concerned with lisison with the international scientific unions, have now been given the additional responsibility of promoting the field of science in Australia.

The Academy >ucs value in a meeting between the representatives of Australian scientific societies and chairmen of our National Committees for discussion or matters of mutual interest and the ways in which the committees can achieve their new role.

The meeting proposes to discuss:

- 1. Interrelations between the scientific societies, the National Committees and the Academy.
- Ways in which the Academy, through its National Committees, can help to foster all fields of science in Australia and act as a more effective channel for inputs into national science policy.
- Problems facing the scientific societies in Australia and ways in which they and the Academy can complement and support one another more effectively.

In the supporting information provided with the invitation to the Society to attend the meeting, the Academy specifically mentioned the problems of providing administrative support, publication of journals and liaison with overseas scientists - in the face of rising costs and reduced government support. The Academy also dreve attention to the need for the scientific community to participate more effect reals in the academy control of the scientific control of the scientific control of the science of the scientific education.

Many of these matters are currently of concern to members of our Society who have recently been involved in implementing the Society's aims.

The initiative taken by the Academy promises to be of real value for the future of science and the scientific societies in Australia and I am sure will be welcomed by the scientific community in Australia.

# SUSTAINING MEMBERS

### SUSTAINING MEMBERS OF THE AUSTRALIAN ACOUSTICAL SOCIETY

The Society values greatly the support given by the Sustaining Members listed helow and invites enquiries regraring Sustaining Membership from other individuals or corporations who are interested in the welfare of the Society. Any person or corporation contributing \$200.00 or more annually may be elected a Sustaining Member of the Society. Enquiries regrarising membership may be made to The Secretary, Australian Acoustical Society, Science House, 35-43 Clarence Street, Sydney, N.S.W., 2000.

- ACI FIBREGLASS PTY. LTD., P.O. BOX 57, ST. PETERS, NSW, 2044
- AUSTRALIAN GENERAL ELECTRIC LTD., 86-90 BAY ST., ULTIMO, NSW, 2027
- AUSTRALIAN GYPSUM LTD., P.O. BOX 106, PARRAMATTA, NSW, 2150
- B.P. REFINERY (KWINANA) PTY. LTD., MASON ROAD, KWINANA, WA, 6167
- BESTOBELL ENGINEERING PRODUCTS, 55 FALCOLN STREET, CROWS NEST, NSW, 2065
- BRADFORD INSULATION INDUSTRIES PTY. LTD.
  - 74-76 BURWOOD ROAD, BURWOOD, NSW, 2134
- BRUEL & KJAER AUSTRALIA PTY. LTD., 33 MAJORS BAY ROAD, CONCORD, NSW, 2137
- CRA SERVICES LTD., 95 COLLINS ST., MELBOURNE, VIC., 3000
- C.S.R. LIMITED, BUILDING MATERIALS DIVISION, GPO BOX 483, SYDNEY, NSW, 2001
- CEMAC INTERIORS A DIVISION OF CEMAC INDUSTRIES PTY. LTD., 124 EXHIBITION STREET, MELBOURNE, VIC., 3000

- G.P. EMBLETON & CO. PTY. LTD., 23 NANCARROW AVENUE, RYDE, NSW, 2112
- HARDBOARDS (AUST) LTD., P.O. BOX 467, NORTH SYDNEY, NSW, 2060
- JAMES HARDIE INDUSTRIES LTD., G.P.O. BOX 3935, SYDNEY, NSW, 2001
- JOHN LYSAGHT (AUST) LTD., P.O. BOX 77, PORT KEMBLA, NSW, 2505
- NYLEX CORPORATION LIMITED, NEPEAN HIGHWAY, MENTONE, VIC., 3194
- PEACE ENGINEERING PTY. LTD., 8 FITZPATRICK STREET, REVESBY, NSW, 2212
- PICTON HOPKINS AUSTRALIA PTY. LTD., 138 BELL ST., PRESTON, VIC., 3072
- QANTAS AIRWAYS, 70 HUNTER STREET, SYDNEY, NSW, 2000
- RANK INDUSTRIES AUSTRALIA PTY. LTD., P.O. BOX 632, CHATSWOOD, NSW, 2067
- SOUNDGUARD PTY. LTD., 34 PUNCH STREET, ARTARMON, NSW, 2064
- WARBURTON FRANKI PTY. LTD., 199 PARRAMATTA ROAD, AUBURN, NSW, 2144

# TENTH INTERNATIONAL CONGRESS ON ACOUSTICS

ADDRESS BY HIS EXCELLENCY SIR ZELMAN COWEN, A.K., G.C.M.G., G.C.V.O., K.SL, J., Q.C., GOVERNOR-GENERAL OF THE COMMONWEALTH OF AUSTRALIA, ON THE OCCASION OF THE OPENING OF THE TENTH INTERNATIONAL CONCRESS ON ACCUSTICS IN THE SYDNEY OPERA HOUSE, WEDNESDAY 9 JULY 1980.

I am very pleased to accept your invitation to open this Tenh International Congress on Accustics. This is the first to be sphere. As 1 open a variety of international congresses, I find myself asying this quite office, an actual the group a bary shift to Australia, many of whom will be coming here for the first time. For a congress held in the Eighties. You know, and I be will be in the Eighties. You know, and I have know, that the range is vast and the applications faring a placement of the start of here and and applications for the derived non-scoper might learn about acoustics and the proposed and applications for the derived, and I have



First, let me say that I am pleased that this ceremony takes place in the Concert Hall of this great and famous Opera House. I recently saw I described as "lyssel" architectransformer in the second of the second second I think that it was intended to be prise and to fail that it was intended to be prise and to doubt be special, the unique qualities of the building. Your expert eyes and ears will no doubt be special, the unique qualities of the building. Your expert eyes and ears will no doubt be special, the unique qualities of the building. Your expert eyes and ears will no doubt be special, the unique qualities of the building. Your expert eyes and ears will no doubt be special, the unique qualities of the building the special sectors and the special the special sectors. The acoustical design and quality of a great hall, and to be a combination of science and still said to be a combination of science and a long way; I think of that great amphitheautra at Epidaurus where, spellbound, one afternoon, I sat and listened to a rehearsal of a play in a language I did not understand, I an doubt empirically, that to hear well you also have to observe, to see the source of the sound well. Moving forward, we recall the work of Wallace Sabne, the physicist unbo acoustics. Subine did on gas, at the



beginning of 1919, the year in which I was born. Subine was asked to find a remedy for the acoustic deficiencies in the auditorium of investigations greve the first theoretical base for rational sound engineering. The first building designed in accordance with his principles was the Boston Symphony Hall which prepared as a great acoustical success.

Sabine went on to serve as consultant for other significant buildings, and he handed on formulae well known in contemporary practice. In contemporary building, the process of has to bring together a team of consultants to indispensable, is the acoustical consultant. The contemporary field of acoustical design has to takker and a suppley of external factors. There are the bestimg problems of traffic and other noise, and the need for sound isolation; there are problems associated with vibrations caused externally by traffic and internally by the building. the air conditioning plant and building services. The demands for more complex services and their associated problems, the state of the service service services of the service service service service services of the profession for analysis of the properties of the short and long term life of the building. It, as is likely for the future, architects and designers of buildings will be building the short and long term life of the building. It, as is likely for the future, architects and designers of buildings will be called upon to multiplicity, a viriety of uses in their lifetimes, ludgements will need to be made about their capacity to work tolerably well, in uses. terms as well as others, for Those



A disintinguished Australian architect who has substantial involvement in the design of many buildings, including buildings which are required for major performances, has said to me that the history of the arts and sciences has shown that all the major breakthroughs have begun with a "passionate rebellion" against previous ways of thinking and approaching problems, and it will be no different in the future. Acoustical engineers will have to be prepared for the new fields of '80's which human imagination and the activities will no doubt create. It is predicted that in this decade much research will be devoted to the use of microelectric aids in defining accurately the total sound field within concert halls, and in determining how this is affected by the shape and internal direction of the hall.

I have spoken about noise in this context; let me asy something more about it more generally and more specifically. We have problems of industrial and community noise, and the specifical specifical specifical specifical commands more attention, though vibration damage and its analysis are important considerations in various industries. Let me, however, speak more particularly upblic concern; there is, and should be a heightend concern with environmental standards and quality which embraces the working and the living and recreational environment. We know that industrial noise can be apprecised on the standard of the standard and the standard of the standard of the productivity and affect industrial relations, that it may lead to accidents because of fatigue and poor communication, and that, indeed, it may extend beyond the industrial site and become a community problem, community noise decomes the serious, in this country as leavence.


It is, of course, the responsibility and concern of many parties. I do not follow this out in detail: I direct attention to your specific concerns, to the role of the physicist and engineer. It has been suggested to me that there are various interesting approaches of significant promise for the eighties. Of these, one is the automation of heavy in-dustrial processes made possible, at least in part, by the use of new electronic techniques. Here the microprocessor may be seen as an agent removing workers from unhealthy environments. Another is active noise cancellation by the production of out of phase signals which nullify the noise source, and this is mostly applicable to discrete, localised continuous sources. There is the modification of the source to dampen impulse type excitations more rapidly. Finally, we may expect substantial research in the coming decade on the development of new, quiet sources. It must be said that the most effective and economical approach is collaboration between researchers and manufacturers to ensure that noise reduction is considered at the design stage.



There is, and here I find it difficult to speak without strong feeling, the insistent, polluting problem of community noise. That port noise. When we go from the sheller of a well isolated Government House to our beach house, I am appalled at the incessant noise of passing traffic, with hundering heavy transof motor bikes. It is the case that for motor

## The microcomputer controlled....

# **Building Acoustics Analyzer 4417**



Brüel & Kjær .... leading in Acoustic Measuring Equipment

# Brüel & Kjaer Australia PTY. LTD.

HEAD OFFICE: 33 Majors Bay Road, Concord, N.S.W., 2137 P.O. Box 120, Concord, N.S.W., MELBOURNE OFFICE: 8/12 Pascoe Vale Road, Moonee Ponds, Vic., 3039 P.O. Box 233, Moonee Ponds, Vic., 3 Telephone: 370 7666 Telex: 33228 PERTH OFFICE: P.O. Box 64, Mundaring, 6073 Telephone: 295 165 ADELAIDE OFFICE: P.O. Box 420, Norwood, 5067 Telephone: 278 3351 traffic, noise emissions are being reduced by advances in engine transmission and tyre advances in engine transmission and tyre are the problems associated with world air traffic: the statistics reveal an extraordinary increase in air traffic over the last two decades, and seemingly, great increases yet to teally reduced the noise of aircraft engines in terms of acoustic power; in the 1980's, I have seen it said that improvements are likely to dramatic reductions in poile levels.

Transport bons large in commutity noise, and involves consideration of land use planning. There are other forms of community noise further studies and investigation. There is need to establish by closer study, the health impacts of community noise on sizep patterns, on stress and on other aspects of bodily important problems of our time.



Let me turn now to other areas of development in acoustics, the science of sounds. Utrasonics is a rapidly expanding area of acoustics, with applications in both the medical and non-medical fields. Within the limits of a very imperfect understanding. I have been led into the field of echography. Ultrasound represents a unique and valuable way of investigating the structure of opaque objects; in the field of medical investigation of the human body, it represents a non-harmful, non-invasive technique at the levels which are used and required to visualise most soft tissue areas of the body. Research in this field began in the mid-1950's, and developed through the 1960's to the point at which clinical scanning was being carried out in a few specialized areas throughout the world. During the seventies, there were significant and substantial developments in ultrasound. and it has now established its standing as a clinically acceptable contemporary procedure. I am not qualified to trace the steps and developments, nor is it necessary at this time. In looking to the future, there is still a wide

range of untapped information available from an ultrasound scanning beam. Computers are being used to process the information from scans, and these will play an even larger role in the future in characterising a particular type of tissue which is under examination. It should be possible to define benign and malignant areas of tissue being scanned. Other significant developments are indicated. and there will be an expanding role for medical ultrasound in pediatrics, as the head, the heart and the abdominal organs of the child are amenable to examination. There will be an expanding role in the diagnosis of breast tissues for specific diagnosis and for screening for cancerous lesions. As I was preparing for this occasion, the Commonwealth Minister for Productivity announced a substantial grant to fund the development of a sensitive ultrasonic scanner which will make possible the early detection of breast cancer. It was noted that it would also provide "a completely safe method" of patient examination, at a significant cost reduction over traditional x-ray methods. This grant supports work being done by medical and physics researchers in Queensland, and it is contemplated that the project will allow for the transfer of the results of the basic research to Australian industry for commercial development. Indeed, the record of work done in this field in Australia is impressive, and the Australian Society for Ultrasound in Medicine has undertaken the necessary tasks of training and accreditation of medical practitioners and sonographers in this rapidly expanding field, and ultrasound is now recognised as a sectional specialty of obstetrics and gynaecology, radiology and internal medicine.

I refer also to the use of ultrasound in the non-destructive testing field, where it has extensive applications in the detection of flaws in new composite materials which are becoming available in engineering and avionics fields. Todershe a do somar applichens, and coor multiclement transducer arrays for under-sea seanning.



# Instruments and Systems for...

- Vibration, Noise and Shock Studies
- Signal Analysis, Detection and Correlation
- Applied Acoustics
- Environmental Test Control
- Machinery Analysis, Balancing and Monitoring
- Structural Dynamics
- Signature Recognition and Analysis
- Production Testing

			Ī		
BBNI	nstra	ument	slCo	mpan	2

Vibration Level Monitors Machinery Condition Analysers Shaft Alignment Rotor Balancing Noise Monitors Digital Vibration Meters Accelerometers





Spectrum Analysers Signal Averagers Tracking Filters

Exclusively represented in Australia by

A VIPAC INSTRUMENTS PTY. LTD. Instrumentation Engineers Head Offici 30:32 Claremont Street, South Yarra, Vic., 3141. Phone 240 8471, 240 8731. Telex AA32111 Branches 2-4 Holden Street, Andreick, N.S.W. 2131. Phone 709 5182. Telex AA32451 Addrest, Ethiofmannik, S.A. Stop: Tholer a 43691 Telex AA3451 Miner Street, Hindmannik, S.A. Stop: Tholer a 43691 Telex AA3451 Miner Street, Hindmannik, S.A. Stop: Tholer a 43691 Telex AA3451 Miner Street, Hindmannik, S.A. Stop: Tholer a 43691 Telex AA3451 Miner Street, Hindmannik, S.A. Stop: Tholer a 43691 Telex AA3451 Miner Street, Hindmannik, S.A. Stop: Tholer a 43691 Telex AA3451 Miner Street, Hindmannik, S.A. Stop: Tholer a 43691 Telex AA3451 Miner Street, Hindmannik, S.A. Stop: Tholer a 43691 Telex AA3451 Miner Street, Hindmannik, S.A. Stop: Tholer a 43691 Telex AA3451 Miner Street, Hindmannik, S.A. Stop: Tholer a 43691 Telex AA3451 Miner Street, Hindmannik, S.A. Stop: Tholer a 43691 Telex AA3451 Miner Street, Hindmannik, S.A. Stop: Tholer a 43691 Telex AA3451 Miner Street, Hindmannik, S.A. Stop: Tholer a 43691 Telex AA3451 Miner Street, Hindmannik, S.A. Stop: Tholer a 43691 Telex AA3451 Miner Street, Hindmannik, S.A. Stop: Tholer a 43691 Telex AA3451 Miner Street, Hindmannik, S.A. Stop: Tholer a 43691 Telex AA3451 Miner Street, Hindmannik, S.A. Stop: Tholer a 43691 Telex AA3451 Miner Street, Hindmannik, S.A. Stop: Tholer a 43691 Telex A4361 Miner Street, Hindmannik, S.A. Stop: Tholer a 43691 Telex A4361 Miner Street, Hindmannik, S.A. Stop: Tholer A4691 Telex A4361 Miner Street, Hindmannik, S.S. Stop: Tholer A4691 Telex A4361 Miner Street, Hindmannik, S.S. Stop: Tholer A4691 Telex A4691 Miner Street, Hindmannik, S.S. Stop: Tholer A4691 Miner S Then there is the acoustic microscope which uses a very high frequency ultrasound transmitted through an object, and can give of an optical microscope. I have seen a recent report in the American press of a licensing agreement for the commercial production of an acoustic microscope. Which will penetrate examine optically, and which can be used to examine properties of the object which are not available in the optical field. All of this opens up the prospect of applications in the fields of research.

I mention also a range of important researches in the aural and auditory fields, and I refer specifically to hearing aids. While over recent years they have become much smaller and more convenient, there have been few significant advances in their performance and the degree of assistance they can offer to the hearing-impaired. I understand that there has been limited progress in devising scientific methods for selecting the type of amplification to suit the specific needs of those with such impairment and in determining what is required, so that these needs may be met. In the next few years, it is anticipated that there will be significant progress in the development of much more sophisticated hearing aids which will alleviate impairment to a far greater degree. This will come about because of renewed research interest in the selection of amplification and in determining the requirements of hearing-impaired individuals, and this is linked with major advances in electronic technology and especially with the development of microprocessors. In Australia there has been active research in recent years conducted by the National Acoustics Laboratory, which is now cooperating with the University of New South Wales in the development of new and significantly different hearing aids.

I have culled from a mass of material made available to me, some of the promises of and stone of the challenges to acoustics in the stands of the challenges to acoustics in the life sequence of the second stands of the life sequence, the arts can endered the life sequence, the arts can endered the sounds' is a life, and at any sequence of sounds' is a life, and at any sequence of which has a great impact on our daily lives in and social well-being.

I welcome our visitors to Australia, and I express trie hope that you will have a stimulating and productive meeting, and that you will take the opportunity to see something of ustralia which lies beyond or apart from the specific concerns of this hard-working Conference. I have pleasure in declaring it open.



### A REPORT FROM SYDNEY

All elements, including Sydney's fine weather, worked towards a very surcessful Tenth International Congress on Acoustics at the University of New South Wales during mid-July 1980.

Sponsored jointly by the Australian Acoustical Society and the International Commission on Acoustics, the Tenth ICA drew together more than 850 delegates and accompanying persons from over 35 countries, far exceeding the organisers' expectations.

### OPENING CEREMONY

The Opening Ceremony was held in the Concert Hall of the Sydney Opera House, a most appropriate venue for a congress of acousticians.

After an organ recital by Mr. Michael Dudman, delegates were welcomed by Ray Piesse, President of the AAS, and Bob Beyer, Chairman of the International Commission on Acoustics.

The Tenth ICA was officially opened by Australia's Governor-General, Sir Zelman Cowen. In researching the field of acoustics in preparation for his address, Sir Zelman said he became very aware of the widely ranging applications of acoustics in our everyday lives.

Following Sir Zelman's address, delegates were entertained by a selection of "Songs from Around the World" presented by Sydney's renowned vocal octette, the Leonine Consort. The unaccompanied harmonies and interésting arrangements of the Consort's songs clearly revealed the Concert Hall's fine acoustics.

"An Interlude on Piano" was played by Mr. Julian Lee. Mr. Lee was then joined by the Leonine Consort, who together presented "An Australian Folksong Suite".

# The low-noise building.

ACI Fibreglass has long been concerned with the problems of noise control.

In fact, we have developed a number of products to help block noise on all sides. On walls, floors and ceilings.

A couple of examples:

Noise Stop Board. A high density acoustic underlay. Designed for use in floors, walls and partitions to reduce noise transmission between outside and inside areas.

Acoustic ceiling panels. A very attractive, decorative noise reduction system. Although designed to absorb noise, they also provide additional thermal insulation.

As you can see from just these two products, ACI Fibreglass has got all sides of the noise reduction problem covered. Your state ACI Fibreglass office would be most pleased to give you more information.

Simply write or call.

# ACI helps make It a reality.

### TECHNICAL PROGRAMME

More than five hundred technical papers were presented in up to fifteen parallel sessions. One page abstracts of the papers were printed as Volumes 2 and 3 of the Congress Publications.

For each day of the Congress, a noted acoustician was invited to present a full paper in plenary session. The Invited Speakers'



topics all related to the Congress theme "Acoustics in the 1980s", and included auditorium acoustics, noise propagation, physical and musical acoustics, audiology, community noise and opto-acoustics.

A number of Structured Sessions were also held. Papers were presented by known workers in various fields, including musical acoustics, underwater sound, non-linear acoustics, acoustic emission and medical ultrasonics. Two sessions were allocated for "Acoustics in Developing Countries".

The Structured Sessions were well attended and the format gave delegates an opportunity to discuss the topics in a workshop-type environment.

Papers presented by the Invited Speakers and during the Structured Session, appear as Volume 1 of the Congress publications.

### ELEVENTH CONGRESS

At the Closing Ceremony, it was announced that the Eleventh International Congress on Acoustics will be in Paris in 1983 - sponsored jointly by the ICA and the Acoustical Society of France.

\* \* \* \* \* \* \* \* \* \* \* \* \* \* \* \* \* 10th ICA Proceedings available \$20/set for Vols. 1, 2 and 3. Apply to: 10th ICA Secretariat, c/o Science House, 35-43 Clarence St., Sydney, NSW, 2000

\* \* \* \* \* \* \* \* \* \*

# **NEWS & NOTES**

### OBITUARY

### ROBERT BRUCE KING

The Society records with deep regret the passing of Mr. Robert Bruce King, a Councillor for many years and foundation Chairman of the South Australian Division of the Society. He was 53.

Bruce King was a graduate of the University of Sydney and the Sydney Technical College. Later in 1965-1966 further studies at the University of Southampton gained for him the award of the Masters degree in Acoustics. After graduation he left Sydney for pro-fessional experience as an engineer in Broken Hill and Mount Gambier. In 1958 he was appointed to the staff of the University of Adelaide and during 1959 joined with Professor Harry Davis and Ron Barden to found the first Engineering Acoustics group in Australian Universities directly assisting industry and commerce in the solution of their acoustical problems. The foresight of Professor Davis et the scene for the development of the excellent laboratory facilities at the University of Adelaide enabling the in depth study of Acoustics and Vibration. Bruce King made an outstanding contribution to the design and commissioning of those facilities. In the late commissioning of those facilities. In the late sixties he left the University to return to practice and formed the Consulting Engineering firm in Adelaide of R. Bruce King and Associates Pty. Ltd. Towards the end of the seventies he broadened his interest as Director of Vipac & Partners Pty. Ltd. As a leading consultant in sound and vibration he made an outstanding contribution to both practice and the advance of the learned society activity which has been so important to the fairly recent evolution of acoustics in Australia. Evidence of this stands in the record of his many interactions. He was a Fellow of the Institution of Engineers, Australia and a member of the Vibration and Noise Panel of the National Committee on Applied Mechanics of the Institution. Also he was, a member of the Standards Acoustics Committee and Chairman of the Technical Committee dealing with Engineering Acoustics. He contributed numerous papers and willingly undertook the role of chairman of sessions at many conferences and seminars and coupled with this there was sustained work over many years towards the publications of the Standards Association of Australia making his all round impact great indeed.

His loss will be greatly felt by his many friends and professional associates in Australia and overseas. The Society extends to members of his family its deepest sympathy.

### A.A.S. BULLETIN COMMITTEE

### Statement of Income and Expenditure for Volume 7 Numbers 1, 2, and 3 of the Bulletin

INCOME	Vol	.7 No.1	Vol.*	7 No.2	Vol	.7 No.3	Total
Subscriptions Advertising Bank Interest 10th ICA Postage Subsidy	49.50 1,023.00 0.00 190.85		49.50 1,128.00 0.00 183.00		49.50 1,068.00 1.46 211.70		$148.50 \\ 3,219.00 \\ 1.46 \\ 585.55$
		1,263.35		1,360.50		1,330.66	3,954.51
LESS							
EXPENDITURE							
Stationary, Sec- retarial & Drafting Services.	229.62		199.17		243.92		672.71
Bulletin Printing & Envelopes.	542.25		626.00		744.00		1,912.25
Postage	272.53		266.88		363.55		902.96
Cover Design Miscellaneous	10.00 2.50		10.00 0.60		10.00		30.00 3.10
Miscenaneous		1,056.90		1,102.65	0.00	1,361.47	3,521.02
Surplus (deficiency	)	206.45		257.85		(30.81)	433.49



### INTERNATIONAL SYMPOSIUM ON PERSONAL HEARING PROTECTION IN INDUSTRY

### Toronto, Canada, May 14-16, 1980

Dick Waugh of the National Acoustic Laboratories in Sydney attended the above conference. He comments as follows:

Earnuffs and earplugs are deceptively simple solutions the problem of occupational hearing loss. Employers provide them, werkers weat them, and the problem is solved, demonstrated in the 150 or so people who heard over 40 papers delivered at this three day international Conference. It is impossible to cover the whole conference at the strenger graphs so what follows is a selective account graphs so what follows is a selective section at fee parprotectors.

Measuring hearing protector attenuation is a fundamental problem that attracted a good deal of attention at the conference. Most national standards specify real ear techniques that define attenuation as the change in hearing threshold caused by wearing the protector being measured. Recent UK research has shown that direct attenuation measurements on cadavers and live subjects agree well with threshold-derived attenuation values. Small differences at low frequencies probably indicate an error in the threshold technique resulting from the masking effects of the subject's body noise, amplified and made more audible by wearing a hearing protector; small differences at high frequencies reflect the inability of ear canal sound measurements to take account of the sound that bypasses the canal altogether and reaches the inner ear by direct bone conduction - here a threshold technique is more accurate than one using a microphone.

A question that was raised several times was whether attenuation measured at low sound levels by the threshold technique will hold good at the high sound levels in which hearing protectors are normally worn. To my simd this was shown to be a needless worry several was confirmed and extended by results from the cadaver study mentioned above which slowed that eight protectors provided linear atomation up to 125 dB SPL.

Although France and South Africa use hep-hoyond level real ear techniques (based respectivel) on the masking of bone-conducted toes applied to the forehead and on loudness blancing), the consensus of opinion now former, the more straightforward threshold shift sechnique, which has recently been standard. O the status of an international standard.

Discrepancies of a decibel or two between different methods of measurement pale into insignficance, however, beside the great differences disclosed recently in the between laboratory and field measurements of earplug attenuation, the latter made by selecting workers from the shop floor and measuring the attenuation of the plugs they are wearing in a mobile test laboratory. Field performance less than half that shown by laboratory measurements has been a common finding in these studies. A similar but much smaller discrepancy exists for earmuffs. Protector deterioration plays some part in accounting for these differences but the major factor appears to be the difference between the fit achieved in the laboratory and in the work situation, where no experimenter is present to correct sloppy fitting techniques. One USA researcher reported the results of a systematic study of this effect and showed that leaving subjects to fit earplugs themselves after reading manufacturer's instructions produced results like those found in field studies, whereas supervising the fitting and correcting obvious failures produced results comparable to laboratory measurements. The same researcher showed that Australian attenuation measurements obtained by NAL agreed well with the USA field measurements and recommended that NAL results be used as a guide to the "real world" performance of hearing protectors. These results vindicate the approach of the Australian Standard on hearing protectors (AS1270), which imposes accelerated igeing tests on hearing protectors prior to measurement of attenuation and requires that subjects fit protectors themselves according to the manufacturer's standard instructions without experimenter assistance.

It is clearly a problem, therefore, to get people to wear ibaning protectors properly but a question of over-ridling importance, to which discussion turned again and again, was how to get people to year hearing protectors at all. Even the best hearing protector can provide no more than hdB of effective attenuation if it is worn for oily 90%; of the workday, so in high .noise levels this problem can be as significant as physical deterioration or poor fitting. Moreover it is abundantly clear that people will not wear hearing protectors simply because they are provided by a beneficent management. One hearing protector manufacturer has therefore developed an execution. educational programme with separate kis for' workers, supervisors and senior management. According to this company, the first two weeks of a hearing protection programme are citical and a major objective of the educationa, nongramme is to get wearers past this initial hurdle. Improved auditory comfort and reduction of non-audiory effects such as tension are claimed to b sufficiently rewarding to sustain wearing therafter. If having such material to offer confers a marketing advantage, other companies may soon follow suit and expand their sales techniques accorolingly. This will be a welcome development since it has been apparent for some time that wearer attitudes and cooperation rank in



S acoust á ō anatara 0 Survey DOBLE carri eeo and ants, waw canning SOM DUILDE e, and nonenne fibreg tractors. bottlin studi armine ar cars. osorptive. ers. punos otor Ē



You know what it's like. You enter some work area and the place is a bedlam of noise. You have to shout to be heard. But you can enter other work places and the noise level is subdued, yet they are doing similar work. Why? Because some people know the value of noise control.

If your work area suffers from 'the big clang bang' syndrome, call in the noise control specialists— Bestobell Engineering Products. We know a lot about acoustic materials to control noise, to produce 'the controlled hush' that makes for more efficient work, more profitable work for you.

Phone today and ask for our acoustic materials catalogue.

Adelaide 47 2622, Brisbane 44 1711, Bundaberg 712923, Cairnes 15 2698, Canberra 80 6591, Devonport 24 4711, Geelong 78 5222, Gippsland 45 4580, Gladostone 72 3522, Hobart 72 4744, Launceston 31 6360, Mackay 57 3038, Melbourne 21 17222, Nevozalie 61 1121, Perth 337 4411, Port Hedland 73 2475, Sydney 736 2266, Townsvile 17 6038, Mryball 45 9396, Wollongong 28 4600.



importance with protector efficiency as factors determining the success of hearing protection programmes.

Comfort is another such factor. In some places it is now compulsory to wear hearing protectors, so uncomfortable devices are vulnerable to wearer-perpetrated modifications to improve comfort. Earplug flanges are trimmed off, earmuff shells are ventilated and headbands are sprung. The effects on attenuation are disastrous and it seems obvious that future hearing protector designs must place greater emphasis on comfort. Several contributors pointed out that we must get beyond the fetish that more attenuation is better: over-protection means a less comfortable device and unnecessary communication problems for the wearer which lead to outright rejection or the sorts of modifications mentioned above.

Feelings of isolation, difficulty in communication and impaired ability to detect and localize warning sounds remain significant problems for many hearing protector warres, ear muffs are being made in the UK by developing existing passive design principles and in America by incorporating active elements such as amplifiers in the design. An unconventional looking earmuif with a very flat stope in the the stope of stope of the stope

Single number noise reduction ratings for barring protectors seen to be a mixed blessing. Indispensable for schecting protectors unknown octave band levels they seem to be a source of some confusion, even among researchers. A common error is to suppose that all different barry the scheme external all set of the set of the set of the set of the ratings - such as the SLC\_m, - relate the

external dB(C) level to the in-ear dB(A) level. Readers familiar with the SLC<sub>80</sub> rating

will know that it incorporates a correction (subtracting a sindard deviation from the Gabtracting a sindard deviation from the Gabtracting a sindard deviation for the Reduction Rating similar to the SLC in concept but incorporating a 2 standard deviation incorporating a 2 standard deviation Australian standards these adjustments are unnecessarily stringent and one wonders if their real prupose is to correct for the unsupplied by amalfacturers in the USA.

Germany has incorporated the Australian SLC calculation procedure into a new hearing protector standard (DIN 32760), but with a 2 standard deviation correction. Since basic attenuation data obtained in Germany tends to be slightly higher than NAL data, the final result is likely to be much the same in both countries.

While I have concentrated on hearing protectors in this brief report, the conference also discussed other key topics such as noise may mind, however, the miger theme of this conference was how to get hearing protection programmes to live up to our expectations of them; in the light of much that was said about idealistic, inclusion and the same rather idealistic our expectations seem rather



### HIGHER DEGRESS IN ACOUSTICS-UNIVERSITY OF ADELAIDE

Four higher degrees were awarded by the University on 7th May, 1980 for work in acoustics and/or vibration.

Recipients were:

A.D. Jones, Ph.D. M.P. Norton, Ph.D. C.H. Hansen, Ph.D. C.E. Hyland, M.Eng.Sc.

All of these are members of the Society having joined the South Australian Division although Michael Norton has since transferred to the Victorian Division.

Adrian Jones has been granted leave of absence by his employer in South Australia to spend approximately a year at the NASA Langley Research Centre in Virginia, U.S.A. commencing May 1980.

Michael Norton is working at the C.S.I.R.O. Division of Mechanical Engineering, Highett, Victoria.

Colin Hansen is employed at Bolt, Beranek & Newman Inc. in California as an Acoustic Consultant in industrial noise control.

Chris Hyland is an Engineer with the Public Buildings Department in South Australia.

# The Time Distribution of Impulse Noise in an Enclosure.

Robert Bullen & Fergus Fricke

Architectural Science Department University of Sydney

### SUMMARY

Impulse noise is an important cause of speech interference in industrial buildings and a significant source of annyance in commercial and domestic buildings. Existing, steady state, theory is inappropriate for estimating noise levels in enclosures resulting from impulse sources, except for  $\left\lfloor \frac{1}{2} \right\rfloor^2$  values. An alternative theory is presented in which the percentile levels in a room are given

as a function of reverberation time and the time between impulses.

### 1. INTRODUCTION

For many years absorbing materials have been added to rooms to reduce noise levels, been added to rooms to reduce noise levels, be gained by adding absorption breasuratifuer the receiver is in the free field or the anount of absorption in the room is already large so that the cost of any further noise reduction is further to be any further noise reduction is of the amount of absorption in a room has an important effect, where transient and quasisteady (e.g. impulse sounds that are rapidly receiver is in the direct field.

This subjective change has either been growed or vaguely astributed to unknown psycho-assoutic effects [1] [2], while in with a this paper for all or part of the subjective improvement. A further explanation [3], for the difference between objective and ation used which is rarely capable of  $\Delta S^{\rm MS}_{\rm EM}$  objects the characteristics of rapidly varying noises.

Most industrial plants have noise sources which generate impulse sounds, [5], which range from the clattering of parts on a conveyers. To the these sour regularly repetitive ending these sources has been slow, despite the high noise levels involved, because of factors such as lack of technology, cost, and the need to maintain productivity and operating conmunication would therefore seem important. The following theoretical treatment and experiment a perimental verification is a first attempt at presented many technology. The sound intensity level and the sound pressure level which result from an infinite sequence of impulses in a reverberent environment will be considered. The impulses will be assumed to be identical, to occur at equallywhere  $\lambda < \tau$ . The reverberation characteristics will be assumed to be in accordance with standard room-acoustic theory, as described in Reference 2. Thus, the following theory will describe the behydowr of broad-band impulses accurately than it will describe other situations.

It is desired to find the sound level, and the sound pressure, which is exceeded for a given proportion of the time. This level will give some indication of the extent of interference with speech and other communication, [4], as well as the possibility of medical extension time of the environment will be considered.

### 2. PERCENTILES OF THE SOUND INTENSITY LEVEL

The sound field in the enclosure will be described in terms of the propagation of a large number of "sound particles" (opportional to the number of phonons which reach the receiver per unit time. In a diffuse field, which according to standard room acoustic theory will exist in the enclosure, this of phonons in the room.

If n phonons are emitted in a pulse at time t = 0, the number of phonons from this pulse which are still in the room at time t

will be n  $e^{-t/\tau}$ , where  $\tau = R/(61n10)$ , and R is

the reverberation time of the enclosure. For a sequence of pulses, separated by a time T, the total number of phonons in the room at a time t after one pulse will be

$$\sum_{i=0}^{\infty} ne^{-(t + iT)/\tau} = ne^{-t/\tau}/(1 - e^{-T/\tau})$$

assuming that the sequence has extended over a time much greater than  $\tau$ .

The mean number in the room overall times is

$$1/T \int_0^T n (e^{-t/\tau}/(1 - e^{-T/\tau})) dt = n\tau/T$$

which is exactly the number of phonons resulting from a source steadily emitting n phonons in a time T.

Taking the intensity corresponding to n phonons being in the room as a reference level, let 1 be the intensity relative to this level and F(1) be the proportion of time for which the intensity is greater than 1. The time t(1) at which the intensity is equal to 1 is given by

$$I = e^{-t(I)/\tau}/(1 - e^{-T/\tau})$$

If  $t \le t(I)$ , the intensity is greater than I. Thus, F(I) = t(I)/T, and

$$I = e^{-T F/T}/(1 - e^{-T/T})$$
 (1)




Fig. 1 Percentile levels of sound intensity level in a room with a rapidly repeated impulse source

It will be seen from equation (1) that if  $T_{T} >>1$ , the denominator in the expression for 1 approaches 1, and the value of 1 for a given F approaches that which would be obtained by considering each impulse separately. Equation (1) is shown graphically for some values of  $T_{\tau}$  in Figure 1.

This expression was tested using pulses of white noise (filtered in an octave-band about 25(Hz) of width 0.1 s. in a room with a BSS convertence of the state of the state BSS convertences and the state of the state there are an applied on a state of the same intensity as item basics. The results are level' refers to the probability that the intensity is greater than the given level. Departure from the expected curve at high values of F are probably due to the fact that the level of each pulse was not constant, due randomness of the white noise.

### 3. PERCENTILES OF THE INSTANTANEOUS SOUND PRESSURE LEVEL

It will be assumed that the mean pressure in the pulse, at least after it has suffered a result of the suffered a zero. Let the IMMS pressure of the pulse, measured at 1 m from the source in a free field, be  $P_{i}$  and the width of the pulse be  $\lambda$ . It will be fascence that  $\lambda$  are the sum of the pressure of the pulse, which began at t=0 will be the sum of the pressures from a number of reflections of the pulse, with travel times between is 12 and 1. The number of such reflections

$$N_s = 4 \pi c^3 \lambda t^2/V$$
 (2)

where V is the volume of the enclosure and c the speed of sound in it. The RMS pressure in each of the reflected pulses is

 $(P_{\rm o}/ct)e^{-t/2\tau}.$  It is assumed, as is usual in

room acoustics, that the phase of these reflections is random, i.e. that the total pressure is the sum of N $_{\rm t}$  random samples from a population with zero mean and standard

deviation ( $P_o/ct$ )  $e^{-t/2\tau}$ .

The assumption that N, is large implies

that 
$$\lambda >> \frac{V}{4\pi c^3 t^2}$$

Even for  $t = \lambda$ , this will usually hold. Thus the probability density for the total pressure will follow a Gaussian distribution with variance

$$\nabla_{t} = N_{t} (P_{o}/ct)^{2} e^{-t/\tau}$$
$$= \frac{4\pi c \lambda P_{o}^{2}}{\sigma} e^{-t/\tau}$$

Considering now a sequence of such pulses, the pressure will be the sum of the pressure from all pulses, whose variances will be  $V_{t + iT}$ , where  $0 \leq i < \infty$  and t is the time

since the beginning of the last pulse. The distribution of pressures is thus Gaussian, with variance

$$V_{t} = \frac{1}{s} V_{t} + iT$$

$$= \frac{4\pi c \lambda P_{0}^{-2}}{\pi c \lambda P_{0}^{-2}} \sum_{\xi 0} -(t + iT)/\tau$$

$$= \frac{4\pi c \lambda P_{0}^{-2}}{\Psi(t) - e^{T}/\tau}, e^{-t/\tau} \qquad (4)$$

The mean value of  $V_t$  over a period is

$$\frac{4\pi c\lambda P_0^2}{VT}$$

Thus, the probability density for the pressure is

$$P_t(p) = (2\pi V_t)^{-l_2} e^{-p^2/2V_t}$$
 (5)

If all times  $0 \leq t < T$  are considered equally probable, the overall probability density for the sound pressure is

$$\begin{split} P(p) &= 1/T \int_{0}^{T} P_{t}(p) dt \\ &= (2\pi)^{-k_{2}} T^{-1} \int_{0}^{T} V_{t}' \stackrel{-k_{2}}{=} e^{-p^{2}/2V_{t}'} dt \end{split}$$

Putting  $x = V_t$ ,  $dx = -(x/\tau)dt$ 

$$\begin{split} P(p) &= \tau(2\pi)^{-\frac{1}{2}} T^{-1} \int_{\frac{1}{2}(BP_{0})^{2}}^{\frac{1}{2}} x^{-3/2} e^{-p^{2}/2x} dx \\ & \text{where } A^{2} = \frac{8\pi c\lambda}{V(1-e^{-T/T})} \end{split}$$

and 
$$B^2 = A^2 e^{-T/1}$$

$$= (2/\pi)^{\frac{1}{2}} (\tau/T) \int_{T} e^{-\frac{1}{2}p^2y^2} dy$$
  

$$= \frac{1}{BF_0} e^{-\frac{1}{2}p^2y^2} dy$$
  
putting  $y^2 = 1/x$   

$$= (\tau/pT) (\phi (\frac{p}{BF_0}) - \phi (\frac{p}{AF_0})) (7)$$

where  $\Phi(x) = 2\pi^{-\frac{1}{2}} \int_{0}^{x} e^{-t^{2}} dt$ 

If F(p) is the proportion of the time for which the pressure is greater in modulus than p,

$$\begin{array}{l} 1 \, - \, \mathbb{F}(\mathbf{p}) \, = \\ \\ \frac{2t}{T} \, \int_0^p \frac{1}{x} \, \left[ \phi \, \left( \, \frac{x}{BP_0} \right) \, - \, \phi \, \left( \, \frac{x}{AP_0} \right) \, \right] \, \mathrm{d}x \end{array}$$

$$= \frac{2\tau}{T} \int_{\frac{p}{AP_{0}}}^{\frac{p}{BP_{0}}} \phi(x) \frac{dx}{x} \qquad (8)$$

The integral in equation (8) can be evaluated numerically and the results are shown in Figure 2 for a pulse width of 0.1 s., and a room volume of 83 m<sup>3</sup>, using  $P_o$  as the reference pressure.

The predictions of equation (8) were tested using the experimental system described above, and the results are shown in Figure 2.





Fig. 2 Percentile levels of sound pressure level in a room with a rapidly repeated impulse source.

18

# Try getting all this in a precision sound level meter for under \$2,700.



The measured pressures were normalised opmeasuring the fMS pressure at the receiver when the source emitted continuous white in this case was calculated using theory very similar to that above, and the predicted RMS predicted and measured distributions of the involution of the measured value. Predicted and measured distributions of the shown in Figure 2.

The agreement between predicted and measured distributions is good, except at low pressure levels. It is believed that the discrepancy here could have been caused by background noise.

### 4. CONCLUSION AND SUGGESTED FURTHER WORK

Using simple theory, all percentile values of sound intensity, and of sound pressure, resulting from an impulsive source in a reverherant environment may be predicted with Figures 1 and 2 that this theory implies that a reduction of the reverberation time will have a significant effect on the higher ones. This finding most as much on the higher ones. This finding any set important in cases where the degree of environ.

The present work is to be extended in order to deal with random impulse amplitudes occurring at random intervals. Verification of the work is also being attempted in factories and workshops where data can be obtained before and after acoustic absorbing materials are added.

1.	T.W. EMBLETON,	"Effect on Environment
	I.R. DAGG	on Noise Control",
	G.J. THIESSEN	Noise Control, 5, 369-383, 1959.

- H. KUTTRUFF "Room Acoustics", (Applied Science, London, 1973).
- R.B. WILKERSON, "Sound Level Meter and Dosimeter Response to Unsteady Noise Levels", Noise Control Engineering, 4, 68-75 (1975).
- K.S. PEARSONS, "The Effect of Time-Varying Traffic Noise on Speech Communication and Annoyance" Noise Control Engineering, 10, 108-119 (1978).
- A. AKAY, "A Review of Impact Noise", J. Acoust. Soc. Amer., <u>64</u>, 977-987 (1978).

# GOSSIP

Readers of this Column will know that the Department for the Environment in Queensland has been seeking a noise control officer for Dr. Tom Stubus to be Chief. Noise Control Officer. Apparently Tom is not an acoustician (presumably because the Department could not get an acoustician), but rather a scientist in m Melbourne visiting his sister organisation the Environmental Frotection Authority, the Royal Melbourne institute of Technology and sisalar bodies, to lears amongst other things his department.

The State Pollution Control Commission in New South Wales is running very short of acousticians these days since Athol Day left them to join his old firm, Wessberg Martin Pty. Ltd. So far as we know, the S.P.C.C. now has John Mazim fulfilling all roles requiring an acoustician.


The readers of Australian Standard AS1269 S.A.A. Hearing Conservation Code will know that reference is made in a footnote to a publication of the National Acoustic Lab-oratories titled Attenuation of Hearing Protectors. This very useful publication gives the mean and standard deviation of the attenuation of dozens of hearing protectors at frequencies from 125 Hz to 8 kHz. But have you ever tried to obtain a copy; I rang the Australian Government Publishing Service and was told that they have many enquiries for the publication but that it was out of print within two months of being published. Further I was told that it could not and would not be republished no matter how many enquiries were received or how many times it was referred to in Australian Standards until the Director of the National Acoustic Laboratories authorised it. Yes you guessed it, Ray Piesse, the Director of N.A.L. had no knowledge that the booklet was out of print.

How does an acoustical consultant demonstrate that his opinions and judgement is right. Well you see in Melbourne there has been a controversial proposal to establish a new railway line from Station Pier to Webb Dock. Controversial because it would virtually run along the beach front and so be unsightly and noisy etc. etc. The railways retained Vipac and Partners to advise them of the likely noise nuisance: so how did they determine the likely noise nuisance? They ran a diesel locomotive and 10 carriages down the proposed track; acoustically that is with the aid of tape recorders and loudspeakers. This done several times they assessed the communities response to the train noise by telephoning the E.P.A., and enquiring as to how many complaints they had received about noise from trains running along the beachfront. No complaints were received by the E.P.A.! After all that work the Government has since announced that they will not be proceeding with the railway presumably for political reasons.

Talking about Vipac, most readers will know that the Vipac group consists of at least three companies. Vipac and Partners being the consulting company, Vipac Laboratories being the laboratory measurements company and the newest, Vipac Instruments Pty. Ltd. headed by Andrew Walker, being their instrument sales organisation. Vipac Instruments handle instruments by Spectral Dynamics, Dymac, and B.B.N. Instruments. Andrew who is not an acoustician but who has a background in electronics and process control tells me that you can meet him at their stand at the I.C.A., and that Vipac Instruments will operate their own services department so that they can offer purchasers full sales and service.

Sound Attenuators Australia Pty. Ltd. have finally shifted to their new address at 39 Koornang road, Scoresby. Finally we say because the strike which they had by their factory employees which started last Christmas spread to include a black ban on the new factory site so that they were unable to move until the strike was settled. With all this battery operated noise and vibration assuming equipment there is a temping the second second second second second only to save spending ones brass on all those gold tops. If you do, be careful, that well known brand of instrument does not include a that if the main switching transition decides to give up the ghost and take eight moor tight. And with it is no hocks. Of your good sense that you should provide matternal tuse rated to the instrument; and no, there is need for a fure.

Keeping the peace is the title of a new little bookler produced by the Environment Protection Authority. This little booklet could have to get a copy to see just what it is like; we understand that it is free, certainly we got our copies for free. The book discusses sound an doise, the decibel scale, noise and industrial, entertainment, construction, domestic noise, measuring noise including an explanation of  $L_{qo}$ .  $L_{ho}$  etc., preventing



hearing damage, improving the environment, etc.

When measuring noise levels it ie frequently advantageous to be able to listen to what the sound level meter is listening to. For many years we have been forced to use an old pair of airforce headphones as the commonly available high fidelity earphones have too low an impedance to be connected directly to a sound level meter. The only readily available high impedance earphones of high quality are of the "Open Air" type which are quite unsatisfactory both because you can hearing everything else through the open air structure as well as what you want to hear and because in any low level situation feedback occurs and you get deafened by the howl from the headphones. At last after many years of looking and contemplating writing to various manufacturers etc., we have discovered the Beyer headphones type DT-100 which have an impedance of 2000 ohm per capsule, have pretty good sound isolation characteristics and best of all have a low frequency response way way better than the old steel cans that we used to use. These headphones are available from Rank Electronics Pty. Ltd. in a variety of impedances from 4 to 2000 ohm per capsule.

Did you see the very nice profile of Anita Lawrence in the recent issue of 'The Australian Standard'? Well done Anita.

Remember I want to hear all the bits of gossip from all states of Australia and the rest of the world. Send them to me at Knowland Harding Fitcell Fty. Ltd., 22 Liddlard Street, Hawthorn, Vic., 3122. Of course you all know Melbourne but those keen to note the latest should note that our telephone number is 819 4522.

Graeme E. Harding

# LETTERS

Sir,

It was interesting to read the different views on the future role of the Bulletin expressed by the Editor and the President in the last issue of the Bulletin.

My sympathy is with the Editor. I know of eleven people, four NSW and seven Victorian members, who know the heartacher of a never ending battle against apathy. How many times do you have to remind people that the Builetin exists for their use. It is depressing to a keen Committee to have to resort spaces in our national magrazine. Offl up spaces in our national magrazine.

For our Bulletin to succeed in any one year, there must be a keen editorial committee determined (i) that it will appear on time (ii)

that it will be presentable and (iii) that it won't be a financial liability. The first two are essential if we are to obtain advertising revenue, and advertising revenue is essential if the Bulletin is to pay for itself. No honorary editorial Committee is satisfied if there isn't interesting, spontaneous copy from members to fill the gaps between advertisements. One frustrated editor once called Western Australia Division the perfect anechoic termination; no matter what the stimulus there is no response. Why hasn't someone expressed an opinion about the new Australian Association of Acoustical Consultants? Why don't more con-sultants write up little case histories? Many people have said Jim Watson's note on painted acoustic tiles was the most interesting article they have read in the Bulletin.

The Bulletin reflects the well-being and enhusias of the Society. It is relevant, just viable and very valaerable. There is never a significant basic-log of copy for the asst articles will be published promptly, provided they met the published promptly, provided they met the published adsolines. If our Society becomes learned and professional and stifty, so will the Bulletin. For the time being it is alert, symphtcic to new ideas and humble members of our Society coughly.

Our Society is too cosmopultan and too small to support a learned osciety journal at present. Let us develop a strong, highly relevant, news and views bulletin for the benefit of members, and have it publish the technical articles that come along. Let us not strive for the status of a Learned Society Journal, for the status of a Learned Society Journal, and the sole benefit of the minority of community that suffer from that dreadful "publish op periad's syndrome.


> D.C. Gibson Melbourne

### Dear Sir,

It has come to my notice that Mr. Athol Day has left the N.S.W. State Pollution Control Commission to return to private industry and I feel compelled to acknowledge his contribution to acoustics, particularly in the Government and Local Government sphere of N.S.W.

Athol was a foundation member of the Government regulatory body for noise control in this State and while there were times when I have been in conflict with some of his decisions, I respected his position and the necessity for the protection of the "sleeping" public.

A person who makes a major contribution to any worthwhile cause should not go unnoticed. With this in mind I say well done Athol Day.



# **TECHNICAL NOTES**

### RESEARCH ON ANNOYANCE FROM ROAD TRAFFIC

### J.F.M. BRYANT Principal Research Scientist Australian Road Research Board

Engineering and the social sciences meet and estabilis nosmewist uneasy relationship in environmental science. It is not the first indivision of the science of the science of the model of the science of the science of the additional science of the science of the limit of the science of the

The response of each discipline to the chillenge has been characteristic: the engineers asy that, if they are kild what design for, they will, provide acceptable designs. The social scientists, suspecting the motives of the engineers, point to past hitdry life intolerable. Meetings of engineers, psychologists, sociologists and environmential scientists which attempt to work out a common metworthy.

One such meeting was organised recently the Australian Road Research Board by (Seminar on Measuring Social Behaviour in Road Researh, April 1980). The object of the workshop was to provide a forum for the discussion and testing of methods of evaluating responses to environmental by-products of road transportation systems. Of particular interest to acousticians was the consideration given to traffic noise and the annovance caused by it. Over the past few years, ARRB has sponsored research into traffic noise measurement and the evaluation of annoyance conducted by researchers in the University of Queensland. Noise levels and annoyance have been measured on freeways in Bristiane and on arterial roads in that city and also in Sydney and Melbourne by Dr. Lex Brown, a member of the Society and by Dr. Henry Law.

Dr. Brown presented a paper to the workshop on the measurement of dose-response relationships for environmental factors, using data, representing the noise dose, were gathered in the usual way with a magnetic tape recorder, edited and analysed to provide eccorder, edited and analysed to provide the provide second second second second tape of the second second second second tape of the second second second second tape of the second surveys, using interviews and carefully constructed and tested questionnaires with samples of residents. The principal measure point, semantically labelled anoyance scale. How much does traffic noise in this area nanoy you? Traffic noise has other effects that may not be reflected directly in expressed munication or with skept, the shutting of windows and the extent of use made of different rooms in a house. In the study was sought concerning the effects of noise ranging from expressed opinions about traffic noise and reported interference with activities by no means an exhaustive hit.

Much of the difficulty in defining the dose-response realionship, particularly for the individual case is due to the intervention of of stimulus. I this been consistently reported that individual particular to the second standard place to live are significant predictors of present research and, in addition, two other factors were identified, i.e. location of activities within the dwelling in relation to the noise-source and the type of house, whether terrace or block, within the dowelling of the the terrace or block, within the dwelling the dowelling of the terrace or block, within the dwelling the dowelling the terrace or block.

Henry Law, a psychologist, was chiefly interested in the analysis of multivariate report in complex attractive set radii noise interesting the set of the set of the useful in the unravelling of the complicated interest structure-relations model that might be useful in the unravelling of the complicated independent associations among latent variables independent associations among latent variables in terms of the observable indicators. The useful as a consections between variables as an associations between variables as as the depicted in Fig. 1 (taken from Law and Snyder). In this model  $\zeta$  are inconditions, e.g. internal house mode, times st

# ABSORPTION



### SOUNDFOAM

Urethane foam developed specifically to ab-sorb maximum sound energy with minimum weight and thickness. Used to absorb air-borne noise in industrial and EDP equipment, machinery enclosures, over-the-road and off-highway vehicles and marine and airborne equipment, Meets UL 94, HF-1 flame resistance test procedure.



### SOUNDFOAM (Embossed)

The surface pattern increases sound absorp tion performance 25 to 35 percent in the most critical low and mid-frequency bands when compared to other foams of the same thickness and density. Ideal solution for low fre-ouency absorption problem. Meets UL 95, me resistance test procedure.



### CAREDAM

An outstanding sound absorbent foam with a An outstanding sound aboreent team with a tough, abrasive-resistant film surface de signed specifically for use where unpro-tected foams won't hold up, and where appearance is important, such as in over-theroad and off-highway vehicle cabs and ioment enclosi



### SOUNDFOAM (With Films)

Highly efficient Soundtoam acoustical foams are available with a surface of Tedlar, metal-ized Mylar, urethane film or vinyl film. Surface treatment provides attractive appearance and resistance to various chemicals and sunlight

### SOUNDFOAM With Perforated View()

Provides a tough, handsome finish for use in vehicles and other places where appearance is important. Leather-looking surface is ed to highly efficient acoustic foam.

# DAMPING





### FOAM DAMPING SHEET

Consists of a thickness of embossed foam bonded to a sheet of highly efficient GP-2 damping material. Provides a single solution to damping and absorption proble



### **DYAD**

A polymer specifically developed to p effective constrained layer damping on thick, heavy, metal plates. Applied by comenting the polymer sheet to both the structure being treated and a metal constraining layer.



A quick curing resin based damping paste which can be applied by trowel or spray. Completely resistant to severe environ-mental conditions, including water, acid and alkalis. Popular for marine and outdor ap olications



A non-toxic, non-flammable pla stie which is applied by trowel or spray. Cures quickly in air or oven. A thin coating on steel (1/2 to 1 times metal thickness) removes tinniness and

# BARRIFRS



### SOUNDMAT LF

Soundmat LF is made up of a vibration isola tion layer of foam, a lead septum sound bar-rier, and a layer of embossed foam to provide maximum absorption, together with noise



### SOUNDMAT FV

Soundmat FV has 1# limp mass barrier la bonded to a 1/4 inch laver of acoustic foam A heavy, scuff-resistant black vinyl skin is retional Particularly for vehicle cab floors and bulkhe ads. Also used as pipe lagging



### SOUNDMAT FVP

Consists of a clossed cell, hydrolyticall stable foam isolator and a layer of open cell Soundloam M, with a lead barrier between the two. The surface is a tough, wear-resistant 14 mass for additional transmission loss.



### SOUNDMAT LGF

An acoustic absorption/barrier material with a lead septum sandwiched between two layers of inert glass fibers. Designed for "Tire hazard" applications. Will not support combustion or sustain flame. Excellent resistance to organic and inorganic chemicals.



SOUNDMAT (With perforated vinyi)

PERTI

458 89

Has all the characteristics of Soundmat LF, plus a tough, handsome exterior finish for use inside vehicle cabs or other aplications where good appearance must accompany noise control.

The above noise-suppression materials are available from:

### NYLEX CORPORATION LIMITED

For literature and samples contact your local Nylex Sales Office:

BRISB 371 3

MELBOURNE	SYDNEY
93 0211	632 0155

YD	NEY	
32	0155	

ANE	ADEL
066	258 4

DE	LAIDE	
58	4000	

4	но	BART
11	34	2311

home, etc., and human attributes, e.g. hearing sensitivity, attitude to neighbourhood etc.) defined by the x measures which also include error terms  $\delta$ . The measurement model for the input dose is the vector:

 $x = \Lambda_{y} \zeta + \delta$ 

On the response side, psychological and behavioural effects n are reflected in measures y which are also subject to error  $\epsilon$ . The response model is thus

 $y = \Lambda_v + \varepsilon$ 

The object of the ensuing analysis is to determine the latent variables together with information on the extent to which these variables are measured by the observed variables and the relationship between the latent variables themselves. In this way is would be possible to distinguish between a starburger of the starburger of the starburger relative strengths of traffic noise and human attributes in their effects on psychological and behavioural effects.

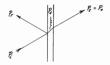
Experience in road research indicates that sophisticated treatment of data obtained in environmental studies, particularly of traffic noise, using complex models and multivariate hypotheses, is necessary if adequate understanding of these important aspects of engineering design is to be achieved.

The proceedings of the workshop are available from ARRB, P.O. Box 156 (Bag 4), Nunawading, 3131.

### ACOUSTIC ATTENUATION OF WALLS AND ENCLOSURES

In this discourse we discuss the desirable properties of materials to provide high acoustic attenuation, and compare the requirement for a wall with that of an enclosure.

1. Isolated Infinite Wall



For an isolated infinite wall separating a source and a receiver we have the following relationships. Given that Pi = the incident sound power<math>Pr = the reflected sound powerPowerPo = the output sound powerPo = the output sound powerPd = the dissipated soundpower<math>Pt = Pn

then Pi = Pr + Pd + Pt

- then ρ = Pr/Pi = sound power reflection co-efficient = r<sup>2</sup> where r is the sound
  - = r<sup>-</sup> where r is the sound pressure reflection coefficient
  - = 1 α where α is the sound power absorption co-efficient
  - δ = Pd/Pi = sound power dissipation co-efficient
  - τ = Pt/Pi = sound power transmission co-efficient
    - = 10\*(-TL/10) where TL is the transmission loss in dB

Then  $\rho + \delta + \tau = 1$ 

and Po = rPi

Thus the transmitted sound power approaches zero as the transmission co-efficient approaches zero and is independant of  $\rho$  and  $\delta$  so that for example a sheet of steel with low  $\delta$  and  $\tau$ , and high  $\rho$  is an effective isolating wall. Dense thick rockwool with low  $\tau$  and  $\delta$  also provides an effective isolating wall.

2. For an enclosure around a Source



If we allow

- ρ, δ, τ are the properties of the wall of the enclosure as defined above.
- Pi as the integrated source sound power W.

Po as the integrated transmitted power W.

Then unlike the isolated wall where the reflected power Pr is lost and does not con-

# IN METROSONICS OF ROCHESTER

## with AUSTRALIAN GENERAL ELECTRIC (SALES) LIMITED

# right out in front —

- IN NOISE DOSIMETRY
- IN NOISE DATA LOGGING

We've been there for 10 years and we're staying there

# — IN FRONT!

## With

- SMALL SYSTEMS FOR PERSONAL MONITORING
- MEDIUM TO LARGE SYSTEMS FOR OCCUPATIONAL OR COMMUNITY NOISE USE
- PRECISION SOUND LEVEL METERS

# III METROSONICS

- IN FRONT!

# AUSTRALIAN GENERAL ELECTRIC (SALES) LIMITED

SYDNEY • MELBOURNE • BRISBANE • PERTH

tribute to Po we must recognise that because we are integrating all the acoustic power transmitted through the enclosure walls we must account for the transmission of the reflected power. An examination on an energy basis will show that the only energy loss mechanism is the dissipation loss; if this loss is high the transmitted power is low.

i.e. Po = (1 - ô)Pi

As the dissipation co-efficient & for acoustical materials is not commonly listed it may be inferred indirectly from the available absorption co-efficients and transmission loss data.

Given ρ + δ + τ = 1

by transposition  $1 - \delta = \rho + \tau$ 

Subsitute 1 -  $\alpha$ for  $\rho$  to give 1 -  $\delta$  = 1 -  $\alpha$  +  $\tau$ i.e. Po = (1 -  $\alpha$  +  $\tau$ )Pi

Therefore the desirable properties for the walls of a highly sound isolating enclosure are high sound absorption and low transmission co-efficient (high transmission loss). Note that q and t are not independant variables so that t cannot exceed a to give a negative Po.

Thus an un-damped steel sheet enclosure with both low  $\alpha$  and low  $\tau$  is not as effective an enclosure as a combination panel with high  $\alpha$  and low  $\tau$ .

Graeme E. Harding

# DIVISION REPORTS

### REPORT TO ANNUAL GENERAL MEETING 1ST MAY, 1980

### PROGRAMME

For the year the Division has held eight functions. These have included a visit to be groups each to examine and comment on a draft Australian standard, a joint meeting with the Audiological Society on audiology and tasting and dimer, a joint meeting with the Mechanical Branch of the Institution of Engineers on the suppression of Vibrations in Engineers on the suppression of Vibrations in Regimeers on the suppression of Vibrations of Regimeers on the suppression of Vibrations of Nebburne Underground Rail Loop Authority and this evening's visit to the acoustic Royal Melbourne Inderground Rail Chechology. In addition, the Division was the host for the Society one-day conference in September last year on "Building Acoustics Design Criteria". It was a successful meeting and was attended by 64 people from various parts of Australia. The Division was also the host for the Society Annual Dinner which followed the Annual General Meeting of the Society.

It has been pleasing to see members with warde interests attend the meetings which were beneficial for Society members to meet and discuss matters of common concern with members of kindred societies. The Division extends thmaks for the planing and organizing of functions to Messrs. Foury, Chemoo, Committee.

### 2. ADMINISTRATION

I would like to extend thanks to Mr. Jim Rirkhope, Divisional Sceretary, for his irreless and efficient efforts, without whose devotion J function. I would also like to thank Mr. Reg McLeod, Registrar and Treasurer, and Mr. Louis Jouvy, Committee Muntle Sceretary. The Committee functioned as a whole in union and committees.

### MEMBERSHIP

Over the previous few years the membership of the Division had been rather static. However over the year just completed there has been a significant increase in membership, and thirteen additions have resulted, a pleasing achievement.

### 4. THE BULLETIN

The Division continued to assume full responsibility for production of The Bulletin. Following the issue of Volume 7 No. 2, Dr. Robin Alfredson stood down as Editor, and I wish to thank him for his time and efforts.

The post of Editor was taken up by Mr. Rob Law, Volume 7 No. 3 was issued in December 1979, and Volume 8 No. 1 has been distributed in April. A notable achievement has been that the three issues for the year have been distributed on schedule, and that planning and efforts has been able to declare a small surplus.

I wish to thank the Editor, Mr. Rob Law and his committee of Messrs. Harding, Davy, Gibson, Koop and Lambert for their worthy achievements. It would truly assist them in their task if members were able to increase the volume of material for publication.

> K.R. Cook Chairman Victoria Division

# Basic Combustion Noise Research: Theories, Experiments and Scaling Laws.

### S.L. Hall

### Department of Mechanical Engineering NSW Institute of Technology

The experiments, theories and scaling laws developed from fundamental research studies of the combustion noise process are reviewed.

### 1. INTRODUCTION

Combustion noise, although a well-known phenomenon, is attracting research attention because it is now considered as a pollutant. Unlike many chemical pollutants, noise has an instant effect upon bystanders. Combustion noise takes two forms; combustion-driven oscillations (or instability) and combustion Combustion instability is a phaseroar. coherent, fixed-frequency feedback oscillation associated with the acoustic mode of the combustor. The periodic oscillations can cause structural damage as well as producing an Historically, comunbearable environment. bustion instability has received much greater attention than combustion roar. Putnam (1971) has provided a comprehensive book on the subject.

Noise is generated in combustion systems for two reasons: (1) except for some smallscale devices, all practical burners have turbulent finnes; and (3) hest is therated during usually turbulent because the rate of heat release per unit volume is greater than a schemicallyrecting process in a turbulent than non-reacting turbulent fluids. Combustion roar is essentially the interaction between the basic chemical combustion process and the turbulence required for mixing and efficient generated noise involves the disciplines of physical chemistry, turbulence and acoustics.

This report reviews the combustion roar theories, laboratory measurements and resultant scaling laws produced by research scientists.

### 2. THEORETICAL AND DESCRIPTIVE MODELS

The first attempt to mathematically quantify combustion roar was made by Bragg (1963). He envisaged the turbulent fiame as a collection of "eddies" or "turbules" acting as monopole, or omnidirectional, sources of sound. These eddies would have their own heat-release rate statistically independent of other eddies. The rate at which the total combustion volume is expanding or contracting is the net sum of the individual eddies. Bragg developed the following equation for sound power based on the monopole-source model of sound generation by turbulent fiame:

$$P = \frac{(\rho_{U})^{2} (E-1)^{2} S_{L} U^{3} r_{i}^{2} \alpha}{16 \bar{\rho}c}$$
(1a)

This equation was reduced by Thomas and Williams (1966) to the form:

$$P = \left[\frac{d^2V}{dt^2}\right] \frac{\vec{p}}{4\pi\vec{c}}.$$
 (1b)

Bragg's theory of combustion noise was based on the wrinkled (laminar) flame concept of a turbulent flame. Strahle (1978) criticizes the following aspects of Bragg's theory:

- it does not follow from the conservation laws of fluid mechanics;
- (ii) it speculates a net monopole radiation without any rigorous mathematical backing; and
- (iii) it can produce errors if equation (2) is used.

Strahle and Shivashankara (1971, 1972, 1974) obtained semi-empirical expressions for acoustic power and efficiency by using a Lighthil-type wave operator. The resultant scaling laws will be presented under Section 4.

From their experimental results, Smith and Kilham (1963) postulated that a turbulent flame could be represented acoustically by a flottuating heat-release rates. Cummings (1971) comments that Bragg's theory is a variance with the results of Smith and Kilham (1965). Kotake and Hatta (1965) treated the various equations of fluid dynamics. They deduced that flow velocity turbulence generates the movement in the flame front, which gives rise to pressure fluctuations that propagate as noise. Thomas and Williams (1966), Gaydon and Wolfhard (1970), and Hurle et al (1968) visualise flame noise as being generated by "turbulence balls" which produce pressure waves due to the expansion of the hot products of combustion. Strahle (1978) improved the aeroacoustics approach originally used in his 1971 paper by using a variable speed of sound formulation. Chiu and Summerfield (1974) developed a complex mathematical treatment comparing the distributed reaction zone theory and the wrinkled laminar flame model, both based on the monopole-source theory. Essentially they used the convected wave equation to account for source convection within the flame zone. Unfortunately, Kilham and Kirmani (1978) point out that the resultant source terms are difficult to determine experimentally.

The work of Toong et al (1965, 1972, 1974) deals with combustion instability due to acoustic-kinetic interactions. They mathesource), the burning rate (monopole) and the stress tensor (quadropole due to velocity, temperature and density fluctuations) to the acoustic wave equation. All terms are sound terms, some are also amplification terms.

### 3. EXPERIMENTAL

Smith and Kilham (1963) produced the first reliable data on broad-band flame noise. They systematically investigated small laboratory-scale turbulent premixed flames. They measured the variation of sound intensity, frequency spectra and directionality with burner diameter and flow parameters.

Thomas and Williams (1966) produced spherically-expanding flames which conclusively verified that such flames act like monopole sound sources. The pressure in the radiated sound wave was proportional to the time rate of change of the volumetric rate of gas expansion during combustion, see equation (2). pansion during compusion, see equation (2). Hurle et al (1968) extended the results of Thomas and Williams to a turbulent premixed fiame by recognizing that the rate of gen-eration of free radicals within the reaction zone was also fundamentally related to the rate of combustion. They developed an optical technique which measured the changes in intensity of the emission of free radicals (Co and CH) which are confined almost exclusively to the inner reaction zone in hydrocarbon/air flames. Narrow-band spectrum filters isolated all wavelengths other than those for the C. and CH emission; a photmultiplier was used as an optical detector. A definite correlation was established between the measured sound pressure and the rate of change of combustion rate in the flame. Price et al (1969) extended the experimental technique of Hurle to turbulent diffusion flames. Chillery (1975) confirmed the observations of Hurle et al (1968) for single and double premixed flame systems over a limited frequency range.

Roberts and Leventhall (1973) measured sound, fame speed and flow velocity fluctuations for gaseous premixed flames. They utations in the flow velocity, pot the "turbulence balls" of combustible gases generating pressure pulses as they burr. Roberts and Leventhall (1977) used the classical gasvelocity across the flame front:

$$\rho_2 = \rho_1 \left[1 + \gamma_1 M_1^2 \left(1 - \frac{U_2}{U_1}\right)\right]$$
 (2)

where the subscrips refer to pre- and postfame conditions, respectively. In experimentawind tors gas, better subscription of the superimentaedge across the finane front quoted by Gaydon and Wolfnard (1970). Using cross-correlation measurement lethicings, they have associated pressure generated by a flame was proportional to (d)/d), the time derivative of the intensity of emission of light of a certain severation one. It then follows that (d)/d) is a measure

of the rate-of-change of the flamefront area and as such is related to the flow velocity fluctuations reaching the flamefront.

Strahle and Shivashankara (1973, 1974) extended the study of Smith and Kilkan (1982) to alkflyl larger burriers and a wide range of and frequency paterts were obtained for three hydroxarbon-air mixtures. Shivashankara et al the mission of CH radderf for the other reaction zone, to messare the volume of the reaction zone, Shivashankara et al (1975) and the mission of CH radderf et al (1975) shivashankara et al (1975) reaction preserves or disponds to the time derivative of free radial mission intensity from turbulent flames. Their experiments led originarity located in the language flame that the shivashankara of the state of the state of the reaction of the state of the state of the state and the state of the state of the state and the state of the state of the state of the reaction of the state of t

Kumar (1973) tested premixed and nonpremixed turbulent jet finnes both ir an anechoic chamber and in a hard-walled bay. Still photographs and high-speed movie film. The sound pressure, waveshape, directionality and frequency spectra was measured. He found significant differences between the two noise characteristics.

Gupta and Beer (1978) studied noise emission from "inverse" diffusion coannular jet flames using natural f<sup>as/air</sup> and helium/air. Good correlation was obtained between mean temperature and velocity, and fluctuating pressures and velocities with the overall noise emission.

Ramohalli (1979) reverses the usual process and uses measurements of the acoustic radiation from the reaction zone to obtain information on the structure, mechanics and overall characteristics of turbulent combustion.

### 4. NOISE SCALING LAWS

Scaling laws result from attempts to identify the important parameters and find a power-law relationship between the parameters. Bragg (1963) reduced his equation for sound power from a monopole sound source model, see equation (1), to:

$$P \propto U^3 S_L d^2$$
. (3)

All- subsequent noise scaling laws have been based on experimental data. Smith and Kilham (1963) deduced that:

$$P \propto (U S_L d)^2$$
. (4)

The experimental results of Hughes and Roberts (1976) produced exponents very similar to Bragg's:

$$P \propto U^{2.8} S_L^{1.2} d^{2.3}$$
. (5)

Shivashankara et al (1973) found that:

$$P \propto U^3 d^2$$
 (6)

for fuel-rich flames. Their experimental data for fuel-lean flames produced the following, more complicated, expression:

$$P \propto U^{2.7} d^{2.8} S_L^{1.4} F^{0.4}$$
, (7)

where 
$$F = \frac{\phi(\frac{r}{1-F})_{stoic}}{1 + \phi(\frac{F}{1-F})_{stoic}}$$
 (8)

Scaling laws for thermo-acoustic efficiency are obtained by dividing the acoustic power by the thermal input. The thermal input is the product of the mass flowrate of the reactants, the fuel mass fraction and the heating value of the fuel per unit mass. Shivashankara et al (1973) obtained:

$$\eta_{ta} \propto U^{2.7} d^{2.8} S_L^{1.4} F^{0.6}$$
 (9)

for their fuel-lean flames.

Giammar and Putnam (1971) derived the following expression, which comes directly from equation (1):

$$\eta_{ta} = (\frac{\gamma-1}{4\pi}) (E-1) (\frac{S_L}{c}) (\frac{u'}{c})^2$$
 (10)

Strahle and Shivashankara (1974) used dimensionless groups to obtain:

$$\eta_{ta} \simeq Da_1^{0.92} Re^{-0.14} F^{-1.4} M^{2.72}$$
 (11)

from the data of Shivashankara et al (1973). Strahle (1978) presented slightly different exponents in his review paper on combustion noise:

$$\eta_{ta} \propto Da_1^{0.92} Re^{-0.09} F^{-1.26} M^{2.68}$$
. (12)

He claims a standard deviation of ±1.5dB over a range of acoustic power of 40dB. The relative insignificance of the Reynolds number indicates that transport processes do not dominate the noise generation process. For utrobulent fiames, the large-scale energycarrying eddies appear to dominate the noise process.

All the experimental work leading to the various scaling laws were performed on bunner-burner type, premixed, hydroxraborbunner-burner type, premixed, hydroxrabortin the scaling laws are possibly due to variations in flame size. The ratio of the wavelength to flame size can influence the wavelength (A) affects the radiated pattern in accordance with As size to the burner geometry. Also, the wavelength infrequency content of the flame noise.

### 5. CONCLUSIONS

Noise from open, turbulent flames is physically caused by the fluctuating heatrelease rate, which appears to be influenced turbulence for good mixing of the reactants and high heat generation. Thus, the design of relatively quiet burners requires the elimination of 'excess' turbulence as well as the systems.

### REFERENCES

BRAGG, S.L. (1963). Combustion noise. J. Inst. Fuel, Vol. 36, pp. 12-16.

CHILLERY, J.A. (1975). Sound generation by turbulent pre-mixed flames. <u>Appl. Acoust.</u>, Vol. 8, pp. 281-297. CHIU, H.H. and SUMMERFIELD, M. (1974). Theory of combustion noise, <u>Acta</u> <u>Astronautica</u>, Vol. 1, pp. 967-984.

CUMMINGS, A. (1971). An analysis of turbulent combustion noise. (British) Gas Council Interim Report No. 1, 596-618.

GAYDON, A.G. and WOLFHARD, H.G. (1970). Flames: their structure, radiation and tempature. 3rd ed. London, Chapman and Hall.

GIAMMAR, R.D. and PUTNAM, A.A. (1971). Noise generation by turbulent flames. American Gas Association Catalog No. M00080.

GUPTA, A.K. and BEER, J.M. (1978). On combustion generated noise from turbulent diffusion gaseous flames. <u>Appl. Acoust.</u>, Vol. 11; pp. 35-55.

HUGHES, C. and ROBERTS, C.A. (1976). Sources of noise in gas-fired heating plant. <u>British Gas Corp.</u>, Midlands Research Station Report No. MRS N 316.

HURLE, I.R.; PRICE, R.B.; SUGDEN, T.M. and THOMAS, A. (1968). Sound emission from open turbulent premixed flames. <u>Proc.</u> Royal Soc., Vol. A303, pp. 409-427.

KILHAM, J.K. and KIRMANI, N. (1978). The effect of turbulence on premixed flame noise. Seventeenth Symposium (International) on Combustion, pp. 327-336.

KOTAKE, S. and HATTA, K. (1965). On the noise of diffusion flames. <u>Bulletin of</u> J.S.M.E., Vol. 8. pp. 211-219.

KUMAR, R.N. (1975). Further experimental results on the structure and acoustics of turbulent jet flames. AIAA 2nd Aero-Acoustics Conference, Paper 75-523.

PRICE, R.B.; HURLE, I.R. and SUGDEN, T.M. (1969). Optical studies of the generation of noise in turbulent filmes. <u>Twelfth</u> <u>Symposium (International) on Combustion</u>, pp. 1093-1102.

PUTNAM, A.A. (1971). Combustion-driven oscillations in industry. New York, American Elsevier.

RAMOHALLI, K. (1979). Acoustic diagnostics of the non-premixed turbulent jet flame. AIAA 5th Aero-Acoustics Conference, Paper 79-0591.

ROBERTS, J.P. and LEVENTHALL, H.G. (1973). Noise sources in turbulent gaseous premixed flames. <u>Appl. Acoust.</u>, Vol. 6, pp. 301-308.

ROBERTS, J.P. and LEVENTHALL, H.G. (1977). Noise sources in open, turbulent, pre-mixed flames. <u>Acustica</u>, Vol. 37, pp. 277-281. SHIVASHANKARA, B.N.; STRAHLE, W.C. and HANDLEY, J.C. (1973). Combustion noise radiation by open turbulent flames. AIAA 1st Aero-Acoustics Conference, Paper 73-1025.

SHIVASHANKARA, B.N.; STRAHLE, W.C. and HANDLEY, J.C. (1974). Decomposition of combustion noise scaling rules by direct flame photography. <u>Acta Astronautica</u>, Vol. 1, pp. 985-992.

SHIVASHANKARA, B.N.; STRAHLE, W.C. and HANDLEY, J.C. (1975). Evaluation of combustion noise scaling laws by an optical technique. <u>AIAA Journal</u>, Vol. 13, pp. 623-627.

SMITH, T.B.J. and KILHAM, J.K. (1963). Noise generated by open turbulent flames. J. Acoust. Soc. Amer., Vol. 35, pp. 715-724.

STRAHLE, W.C. (1971). On combustion generated noise. <u>J. Fluid Mech.</u>, Vol. 49, pp. 399-414.

STRAHLE, W.C. (1972). Some results in combustion generated noise. J. Sound and Vibration, Vol. 23, No. 1, pp. 113-125.

STRAHLE, W.C. (1973). Refraction, convection and diffusion flame effects in combustion generated noise. Fourteenth Symposium (International) on Combustion, pp. 527-534.

STRAHLE, W.C. and SHIVASHANKARA, B.N. (1974). A rational correlation of combustion noise results from open turbulent premixed fiames. Fifteenth Symposium (International) on Combustion, pp. 1379-1385.

STRAHLE, W.C. (1978). Combustion noise. Prog. Energy Combust. Sci., Vol. 4, pp. 157-176.

THOMAS, A. and WILLIAMS, G.T. (1966). Flame noise: sound emission from spark ignited bubbles of combustible gas. <u>Proc.</u> Roy. Soc. A, Vol. 294, pp. 44-66.

TOONG, T-Y.; SALANT, R.F.; STOPFORD, J.M. and ANDERSON, G.Y. (1965). Mechanisms of combustion instability. Tenth Symposium (International) on Combustion, pp. 1301-1313.

TOONG, T-Y.; (1972). Chemical effects on sound propagation. <u>Combustion and Flame</u>, Vol. 18, pp. 207-216.

TOONG, T-Y.; ARBEAU, P.; GARRIS, C.A. and PATUREAU, J-P. (1974). Acoustic-kinetic interactions in an irreversibly reacting medium. Fifteenth Symposium (International) on Combustion, pp. 87-99. Items for publication in the Bulletin are of two types

- (a) Shorter articles which will appear typically under the heading 'News and Notes'
- (b) Longer articles which will appear as refereed technical articles.

The closing dates for the receipt of these articles are as follows:

Vol. 8 No. 3 Longer articles: Mid September; Shorter articles: Mid October Vol. 9 No. 1 Longer articles: Mid January; Shorter articles: Mid February.

Articles may be sent directly to the editor or via the local State Bulletin representative.

There are no particular constraints on "shorter articles" except that they should be of relevance to the Society and be received on time.

Attention to the following matters will assist when processing "longer articles".

- (i) Length typically from 3 to 4 pages when printed.
- (ii) <u>Title and Authors Address</u> the title should be concise and honestly indicate the content of the paper. The author's name and that of his organisation together with an adequate address should also appear for the benefit of members who may wish to discuss the work privately with the author.
- (iii) Summary. The summary should be self contained and be as explicit as possible. It should indicate the principal conclusions reached. That should be possible in less than 200 words. Many more members will read the summary than will read the paper. Everybody seems to be busy these days.
- (iv) <u>Main Body of the Article</u> This should contain an introduction, and be followed by a series of logical events which lead finally to the conclusions or recommendations. The use of headings greatly assists the reader in following the logic of the paper. The conclusions should of course be based on the work presented and not on other material.
- (v) <u>References</u> Any standardised system is acceptable for example those used by Journal of Sound and Ubrarian, Journal of the Acoustical Society of America, or The Institution of Engineers, Australia. Page numbers and dates are important, particularly when referencing Books.
- (vi) <u>Tables and Diagrams</u> As a general rule, Tables are best avoided. Diagrams may need to be redrawn during the editorial stage. They ought to be totally self explanatory, complete with a title, and with axes clearly labeled and units unambiguously shown.

The papers generally will be subject to review but this is not intended to discourage members. The author no doubt would prefer to have any anomaly drawn to his attention privately rather than to gain notriefty by having errors published widely.